


Video: Practice Zentangle





### Video: Zentangle Patterns



Z P E N N G E S







## Video: Zentangle History



#### **History of Zentangles**

Zentangle is an American method for drawing, which not only promotes concentration and creativity but at the same time increases personal well-being.

It was invented by a monk named Rick Roberts and an artist named Maria Thomas.

With Zentangle, they created a combination of meditation and art. This drawing method is suitable for beginners as well as for passionate hobby artists.

For the sake of simplicity, you paint in 9x9cm tiles – to reduce the complexity of the drawing process.

Through different patterns (like strokes or waves) you can see your progress within a short time.

Zentangles are made with repetition shapes often making the same movements over and over.

Zentangle consists of a combination the 5 types of line. These 5 lines are found in every pattern:

**Curved:** S -shaped lines, dots, and circles; lines that are always bending turning

Vertical: Lines that are straight up and down

Horizontal: Lines parallel to the horizon

**Diagonal:** Lines that slant

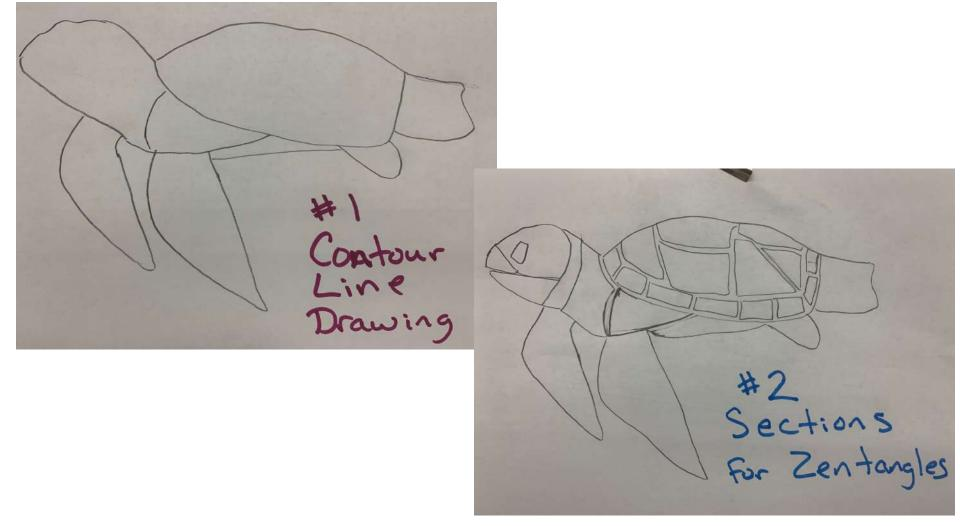
## **Zentangle Directions-Steps**


Decide on which you want to draw


- a. Animal Zentangle
- b. Portrait Zentangle
- c. Fashion Zentangle
- d. Tree Zentangle


#### ... Continued Zentangle Directions-Steps

- 1. Use 8.5x11 white paper; prefer non-lined
- 2. Draw a contour line of your image; silhouette.
- 3. Divide the existing space into 8 or more smaller parts
- 4. Draw each part with a zentangle patterns.
- 5. Drawing the 5 types of line to create your pattern.
- 6. Add value and/or color to each zentangle pattern.













# Animal Zentangles

## Video: Animal Zentangles













Bubera lime Selvie copins









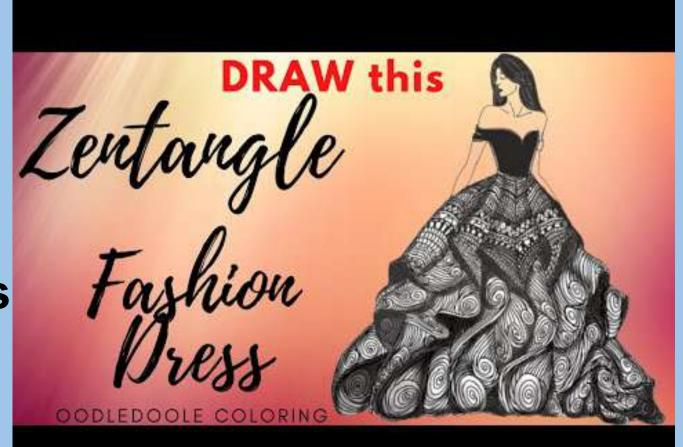









Video: Fashion Zentangles

















# Portrait Zentangles

Video:
Portrait
Zentangle



Video:
Portrait
Zentangle
























Video: Tree Zentangle





















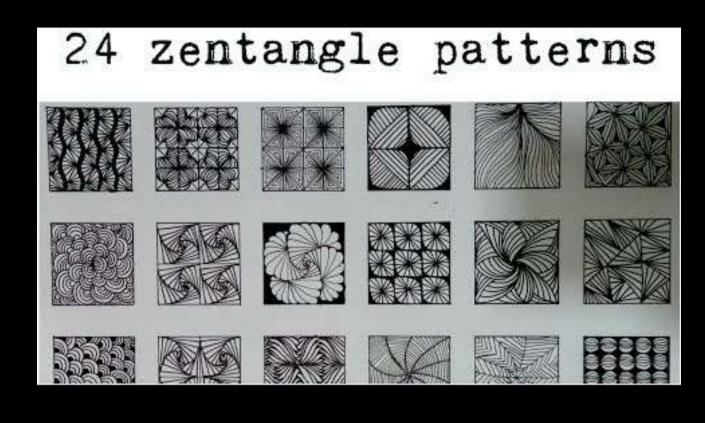
## П G

# $\leq$



N A N G L R





П N T A N G L

L O W E R S