





Everyone has a writing process. What is vours?



Why do you need a writing process?

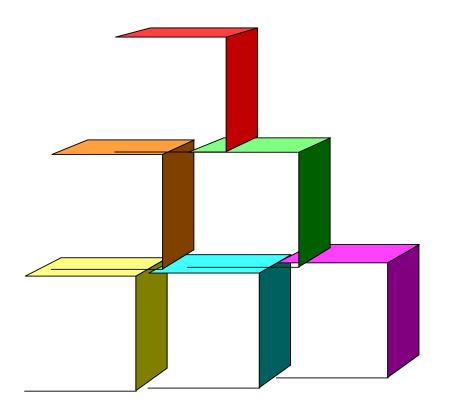





Writing process



- Invention
- Collection
- Organization
- Drafting
- Revising
- Proofreading



Invention: coming up with your topic

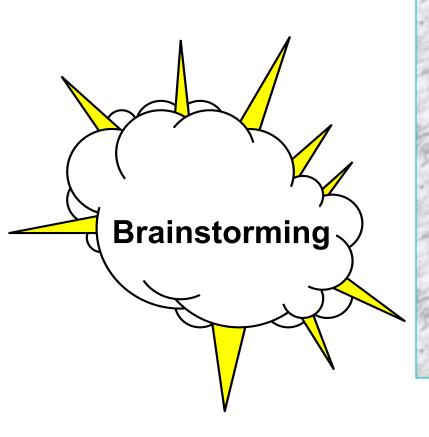


■Brainstorming:

#Getting your ideas
on paper so you can
give yourself the
widest range of
topics possible

Brainstorming: coming up with ideas that interest vou

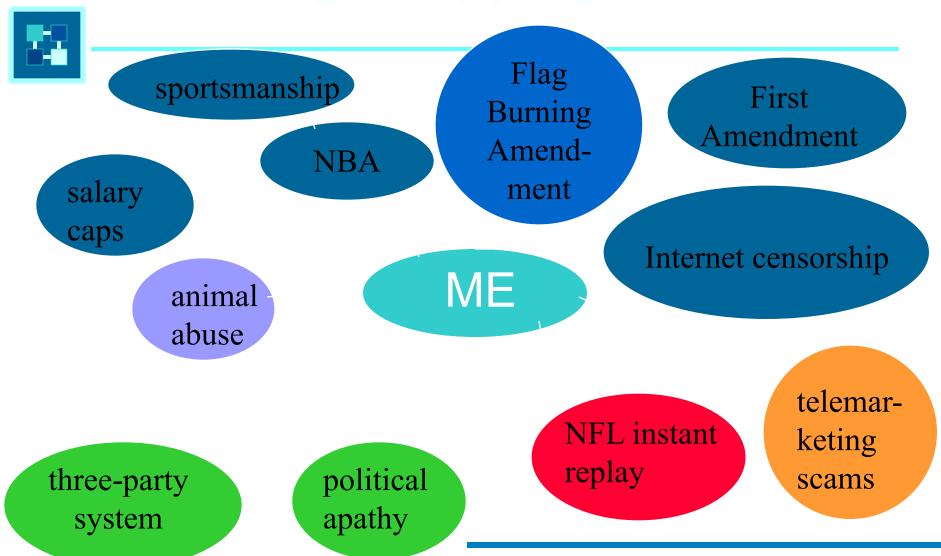





Paper Topics

Political apathy
Animal abuse
NFL instant replay
Air pollution
Telemarketing scams
Internet censorship
NBA salary caps

Clustering: mapping out ideas



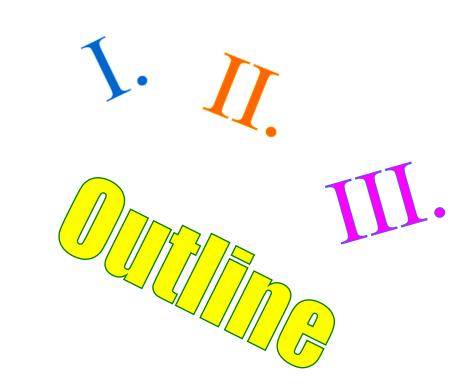


Organizing: putting information in an outline



OUTLINE

- I. Introduction
- A. Grab attention
- B. State thesis
- II. Body
- A. Build points
- B. Develop ideas
- C. Support main claim
- III. Conclusion
- A. Reemphasize main idea



Drafting



- Give yourself ample time to work on your project.
- Find a comfortable place to do your writing.
- Avoid distractions
- Take breaks.



Revising: reviewing ideas





Review higher-order concerns:

- Clear communication of ideas
- + Organization of paper
- Paragraph structure
- Strong introduction and conclusion

Proofreading



- Review laterorder concerns:
 - **Spelling**
 - Punctuation
 - Sentence structure
 - Documentation style



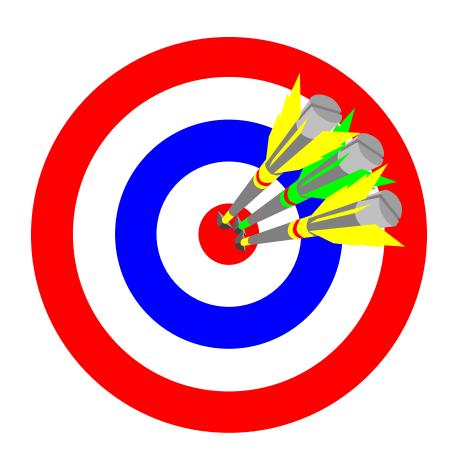
Proofreading tips





- Slowly read your paper aloud.
- Read your paper backwards.
- Exchange papers with a friend.
- NOTE: Spell check will not catch everything, and grammar checks are often wrong!





Where can you go for additional help with assignments for any class?



- Purdue University Writing
 Lab
- Heavilon 226
- Grammar Hotline: (765) 494-3723
- Check our web site: http://owl.english.purdue.edu
- Email brief questions: owl@owl.english.purdue.edu