

# **Parent's Guide to GO Math!** Technology Correlation

Grade 2

Not sure how to help your child with homework? Looking for extra practice to help your child succeed? **GO Math!**<sup>®</sup> Grade 2 has a variety of resources that can help you understand lesson content and provide your child with educational opportunities online.

These resources can be accessed through your child's ThinkCentral account. After logging in, click on Student Library and you'll find the resources described below. The items in the Student Library are for practice at any time. Usage and results are not sent to the teacher. Make sure you also check your child's To Do list, which may contain assignments from the teacher that will send results to the teacher.

### **Interactive Student Edition**

These activities explain the content of the lesson using a few examples. The last two screens offer practice problems from the **Personal Math Trainer**<sup>®</sup> Powered by Knewton<sup>™</sup>.

### Math on the Spot

These videos feature a **GO Math!** author discussing lesson content and solving a problem that exemplifies lesson content. They can also be accessed via the QR codes in the print student book.

### **Animated Math Models**<sup>\*</sup>

These mini-lessons focus on a specific skill that relates to the lesson.

# **iTools**\*

These virtual manipulatives may be used in the classroom to help students model and discuss problems in the lesson.

# Mega Math\*

This game-like environment will challenge students to answer questions related to the lesson content.

Chap	Chapter 1: Number Concepts							
Lesson	Lesson Title	Interactive	Math on the	Animated Ma	th Models	iTools	Mega Math	Vocabulary
Number	Lesson nue	Student Edition	Spot Video	Activity Name	Skill Number	110015	MegaMath	vocabulary
1	Hands On: Algebra • Even and Odd Numbers	v	v	Even and Odd	1	Base-Ten Blocks— Activity 1: Show (Tens) Counters—Activity 1: Count (Counters) Number Charts—	Numberopolis, Cross Town Number Line, Level L	Even, odd
						Activity 1: Hundred Chart (Show Patterns)		
2	Algebra • Represent Even Numbers	V	V			Counters—Activity 1: Count (Counters)		Addition sentence
3	Understand Place Value	V	V	Understand Place Value	2		Country Countdown, Block Busters, Level I	Digits
4	Expanded Form	~	~	Tens and Ones	3			Tens, ones
5	Different Ways to Write Numbers	V	V	Read and Write Numbers	4	Base-Ten Blocks— Activity 1: Show (Tens)		
6	Algebra • Different Names for Numbers	V	V	Different Ways to Show Numbers	5			
7	Problem Solving • Tens and Ones	V	V					
8	Counting Patterns Within 100	V	~			Number Charts— - Activity 1: Hundred Chart (Add)	Numberopolis; Cross	
9	Counting Patterns Within 1,000	V	V	Skip-Counting Patterns	6		Town Number Line; — Level Q	

Lesson	Lesson Title	Interactive	Math on the	Animated Ma	ath Models	iTools	Mogo Moth	Vocabulary
Number	Lesson fille	Student Edition	Spot Video	Activity Name	Skill Number	TIOOIS	Mega Math	vocabulary
1	Group Tens as Hundreds	v	v	Hundreds	7	Base-Ten Blocks—Activity 1: Show (Explore)		Hundred, tens
2	Explore 3-Digit Numbers	~	~			Base-Ten Blocks—Activity 1: Show (Hundreds)		Hundred
3	Hands On • Model 3-Digit Numbers	~	~				Country Countdown, Block Busters,	
4	Hundreds, Tens, and Ones	~	~				Level S	
5	Place Value to 1,000	~	~	Hundreds, Tens, and Ones	8	Base-Ten Blocks—Activity 1: Show (Hundreds)		Thousand, digit
6	Number Names	~	~			Base-Ten Blocks—Activity 1: Show		
7	Different Forms of Numbers	~	~			Explore) Base-Ten Blocks—Activity 1: Show		Hundreds, tens, ones
8	Algebra • Different Ways to Show Numbers	~	~	Different Ways to Show Numbers	9	(Hundreds)		Hundreds, tens, ones
9	Count On and Count Back by 10 and 100	V	v			Number Charts—Activity 1: Hundred Chart (Number Patterns) Base-Ten Blocks—Activity 1: Show (Explore) Base-Ten Blocks—Activity 1: Show (Hundreds)	Numberopolis, Cross Town Number Line,	Less than, more than
10	Algebra • Number Patterns	V	v			Number Charts—Activity 1: Hundred Chart (Number Patterns) Base-Ten Blocks—Activity 1: Show (Explore)	Level P	Pattern
11	Problem Solving • Compare Numbers	~	V			Base-Ten Blocks—Activity 2: Compare		More, fewer
12	Algebra • Compare Numbers	V	v	Compare Numbers: >, <, or =	10	Base-Ten Blocks—Activity 2: Compare Base-Ten Blocks—Activity 1: Show (Tens)	Country Countdown, Harrison's Comparisons, Level L	Compare, > is greater than, < is less than, = is equal to

Chapter 2 Paci	e Epete and F	Dolationching
Chapter 3: Bas		

Lesson	Lesson Title	Interactive	Math on the	Animated Ma	ath Models	iTools	Mega Math	Vocabulary
Number	Lesson fille	Student Edition	Spot Video	Activity Name	Skill Number	TIOOIS	Megamath	vocabulary
1	Use Doubles Facts	V	~	Add Doubles	11	Counters—Activity 3: Add (2 Addends) Number Charts—Activity 2: Addition Chart	Country Countdown, Counting Critters, Levels F and S	Sums, doubles
2	Practice Addition Facts	v	v	Practice the Facts Add Zero Doubles and Doubles Plus One Add in Any Order	12 13 14 15	Number Charts—Activity 2: Addition Chart	Country Countdown, Counting Critters, Levels F, G, J, and S	Addends, count on, number sentence
3	Algebra • Make a Ten to Add	~	~	Make a Ten to Add	16	Base-Ten Blocks—Activity 3: Add (Tens)	Country Countdown, Counting Critters, Levels P and Q	
4	Algebra • Add 3 Addends	~	~	Add 3 Numbers	17	Counters—Activity 3: Add (3 Addends)	Country Countdown, Counting Critters, Levels K and R	Sum, addends
5	Algebra • Relate Addition and Subtraction	V	V	Relate Addition and Subtraction	18	Number Charts—Activity 2: Addition Chart Counters—Activity 3: Add (2 Addends) Counters—Activity 4: Subtract	Numberopolis, Carnival Stories, Levels D and J Country Countdown, Counting Critters, Levels I, L, and U	Differences, related facts
6	Practice Subtraction Facts	v	v	Count Back to Subtract Think Addition to Subtract Related Subtraction Facts	19 20 21	Counters—Activity 4: Subtract Base-Ten Blocks—Activity 4: Subtract (Ones)	Country Countdown, Block Busters, D Country Countdown, Counting Critters, Level T Numberopolis, Carnival Stories, Levels B and G	Count back
7	Use Ten to Subtract	~	<b>v</b>			Number Lines—Activity 2: Subtract		Difference
8	Algebra • Use Drawings to Represent Problems	~	~	Represent Addition and Subtraction	22	Counters—Activity 1: Count (Counters)		Bar model
9	Algebra • Use Equations to Represent Problems	V	~	Problem Solving Strategy: Write a Number Sentence	23	Counters—Activity 2: Add (2 Addends) Counters—Activity 4: Subtract	Numberopolis, Carnival Stories, Levels D, J, and M	Number sentence
10	Problem Solving • Equal Groups	~	~				Country Countdown, Counting Critters, Level V	
11	Algebra • Repeated Addition	~	~				Country Countdown, Counting Critters, Level W	Row, addition sentence

Lesson	Lesson Title	Interactive	Math on the	Animated M	ath Models	iTools	Mega Math	Vocabulary
Number	Lesson mie	Student Edition	Spot Video	Activity Name	Skill Number	110013	Megamati	vocabalary
1	Break Apart Ones to Add	V	~			Base-Ten Blocks— Activity 3: Add (Ones)	Country Countdown, Counting Critters, Level Q	Sum
2	Use Compensation	~	~			Base-Ten Blocks—		Addend
3	Break Apart Addends as Tens and Ones	V	V	Break Apart Numbers to Add	24	Activity 1: Show (Tens) Base-Ten Blocks— Activity 3: Add (Ones)		Tens, ones
4	Model Regrouping for Addition	V	V	Model 2-Digit Addition	25	Base-Ten Blocks— Activity 3: Add	Country Countdown, Block Busters, Level L	Regroup
5	Model and Record 2-Digit Addition	~	~	Model and Record 2-Digit	26	(Tens)	Country Countdown, Block Busters, Levels L and M	
6	2-Digit Addition	~	<b>v</b>	Addition			Country Countdown, Block	Regroup
7	Practice 2-Digit Addition	V	~	Practice 2-Digit Addition	27		Busters, Levels L and M Numberopolis, Carnival Stories, Level P	Hundred
8	Rewrite 2-Digit Addition	~	~	Rewrite 2-Digit Addition	28		Country Countdown, Block Busters, Level M	Digit
9	Problem Solving • Addition	~	~					
10	Algebra • Write Equations to Represent Addition	~	~				Numberopolis, Carnival Stories, Level P	
11	Algebra • Find Sums for 3 Addends	~	~	Add 3 Numbers	17	Counters—Activity		
12	Algebra • Find Sums for 4 Addends	~	~	Add 5 Numbers		3: Add (3 Addends)		

			I.I.	
Cha	bter 5: 2	2-DIGIT	Subtract	Ion

Lesson		Interactive	Math on the	Animated Mat	h Models	·		
Number	Lesson Title	Student Edition	Spot Video	Activity Name	Skill Number	iTools	Mega Math	Vocabulary
1	Algebra • Break Apart Ones to Subtract	V	V			Number Lines— Activity 2:		Ones, subtract, difference
2	Algebra • Break Apart Numbers to Subtract	~	~			Subtract		Tens, ones
3	Model Regrouping for Subtraction	~	v	Model 2-Digit Subtraction	29		Country Countdown, Block Busters, Level Q	Regroup
4	Model and Record 2-Digit Subtraction	~	~	Model and Record 2-Digit Subtraction	30		Country Countdown, Block Busters, Level R	
5	2-Digit Subtraction	v	v	2-Digit Subtraction	31	Base-Ten Blocks—Activity 4: Subtract (Tens)	Country Countdown, Block Busters, Level R Numberopolis, Carnival Stories, Levels M and Q	
6	Practice 2-Digit Subtraction	~	v	Practice 2-Digit Subtraction	32		Numberopolis, Carnival Stories, Level R	
7	Rewrite 2-Digit Subtraction	~	v	Rewrite 2-Digit Subtraction	33		Country Countdown, Block Busters, Level Q	Digit, tens, ones
8	Add to Find Differences	~	~			Number Lines— Activity 1: Add		Difference
9	Problem Solving • Subtraction	~	~			Base-Ten Blocks—Activity		Bar model
10	Algebra • Write Equations to Represent Subtraction	~	~			4: Subtract (Tens)	Country Countdown, Block Busters, Level Q	
11	Solve Multi-Step Problems	V	v	Problem-Solving Skill: Solve Multi- Step Problems	34	Base-Ten Blocks—Activity 4: Subtract (Tens) Base-Ten Blocks—Activity 3: Add (Tens)		

Chapter 6.3-D	igit Addition and Subtraction
Chapter 0. 3-D	ight Addition and Subtraction

Lesson	Lesson Title	Interactive	Math on the	Animated Math	Models	iTools	Mega Math	Vocabulary
Number	Lesson fille	Student Edition	Spot Video	Activity Name	Skill Number	TIOOIS	Mega Math	vocabulary
1	Draw to Represent 3-Digit Addition	V	~			iTools: Base-Ten Blocks; Show; Tens		Hundreds, tens, ones
2	Break Apart 3-Digit Addends	V	V	Break Apart Numbers to Add	24	Base- Ten Blocks— Activity 3: Add (Hundreds)	Country Countdown, Block Busters, Levels V and W	Addends, sum
3	3-Digit Addition: Regroup Ones	V	V	3-Digit Addition: Regroup Ones	35	Base-Ten Blocks— Activity 1: Show (Hundreds)	Country Countdown, Block Busters, Level V	Regroup
4	3-Digit Addition: Regroup Tens	V	v	3-Digit Addition: Regroup Tens	37	Base- Ten Blocks— Activity 3: Add	Country Countdown, Block Busters, Level W	
5	Addition: Regroup Ones and Tens	~	V	Addition with Regrouping up to 3 Digits	33	(Hundreds)	Country Countdown, Block Busters, Levels V and W	
6	Problem Solving • 3-Digit Subtraction	V	V				Country Countdown, Block Busters, Levels Y and Z	
7	3-Digit Subtraction: Regroup Tens	~	~	3-Digit Subtraction: Regroup Tens	37		Country Countdown, Block Busters, Level Y	Regroup, difference
8	3-Digit Subtraction: Regroup Hundreds	~	~	3-Digit Subtraction: Regroup Hundreds	38	Base-Ten Blocks— Activity 4: Subtract	Country Countdown, Block Busters, Level Z	
9	Subtraction: Regroup Hundreds	~	~	3-Digit Subtraction: Regroup Tens	37	(Hundreds)	Country Countdown, Block Busters,	
9	and Tens	V	V	3-Digit Subtraction: Regroup Hundreds	38		Levels Y and Z	
10	Regrouping with Zeros	V	~					

Practice Telling

Time

A.M. and P.M.

V

V

V

V

10

11

Chap	Chapter 7: Money and Time							
Lesson	Lesson Lesson Title		Math on the	Animated Math Models		iTools	Maria Math	Vecelulem
Number	Lesson little	Student Edition	Spot Video	Activity Name	Skill Number	- I IOOIS	Mega Math	Vocabulary
1	Dimes, Nickels, and Pennies	~	~	Dimes, Nickels, and Pennies	39		Numberopolis, Lulu's Lunch Counter, Levels B and G	Dime, nickel, penny, cent sign ¢
2	Quarters	~	~	Count Collections	40	Measurement—Activity 4: Money (Show Amounts)	Numberopolis, Lulu's Lunch Counter, Level J	Quarter, dime, nickel, penny, cent sign ¢
3	Count Collections	~	~	Collections			Numberopolis, Lulu's Lunch Counter, Level G	Cent sign ¢
4	Hands On • Show Amounts in Two Ways	~	~			Measurement—Activity 4: Money (Exchange Money)	Numberopolis, Lulu's Lunch Counter, Level J	
5	One Dollar	v	v	One Dollar	41	Measurement—Activity 4: Money (Show Amounts) Measurement—Activity 4: Money (Compare Amounts)	Numberopolis, Lulu's Lunch Counter, Level I	Dollar, dollar sign, decimal point
6	Amounts Greater Than \$1	v	v			Measurement—Activity 4: Money (Show Amounts) Measurement—Activity 4: Money (Explore)		Dollar, dollar sign, decimal point
7	Problem Solving • Money	~	V			Measurement—Activity 4: Money (Show Amounts)	Numberopolis, Lulu's Lunch Counter, Level J	Quarter, dime, nickel, penny
8	Time to the Hour and Half Hour	~	V	Time to the Half Hour Time to the Hour	42 43		Country Countdown, Clock- a-Doodle-Doo, Levels G and H	Minutes, half past, hour hand, minute hand
9	Time to 5 Minutes	~	~			Measurement—Activity 2: Clocks (Time on a Clock)	Country Countdown, Clock- a-Doodle-Doo, Level I	Hour, hour hand, minute hand, minutes
	Bractico Tolling							Quarter past half

Quarter past, half

past Noon, midnight,

A.M., P.M.

Chapter O. I	ength in Cust.	amary Inite

		Interrective	Math on the	Animated Math Models				
Lesson Number	Lesson Title	Interactive Student Edition	Math on the Spot Video	Activity Name	iToo		Mega Math	Vocabulary
1	Hands On • Measure With Inch Models	V	~	Measure with Inch Models	44		Shapes Ahoy, Made to Measure, Level D	Inch, length
2	Hands On • Make and Use a Ruler	V	V	Measure to the Nearest Inch	45			Inch
3	Estimate Lengths in Inches	V	V	Estimate and Measure Inches	46		Shapes Ahoy, Made to Measure, Level F	
4	Hands On • Measure with an Inch Ruler	V	V	Measure to the Nearest Inch	45			
5	Problem Solving • Add and Subtract in Inches	V	V					
6	Hands On • Measure in Inches and Feet	V	V	Measure in Inches and Feet	47		Shapes Ahoy, Made to Measure, Level G	Foot, inches
7	Estimate Lengths in Feet	V	V					Feet
8	Choose a Tool	~	~					Yardstick, measuring tape, inch ruler
9	Display Measurement Data	V	V	Line Plots	48		The Number Games, ArachnaGraph, Levels E and F	Line plot, lengths

Lesson Number	Lesson Title	Interactive	Math on the	Animated M	ath Models	To alla	Marya Marila	
	Lesson Ittle	Student Edition	Spot Video	Activity Name Skill Number		iTools	Mega Math	Vocabulary
1	Hands On • Measure with a Centimeter Model	V	v	Measure with Centimeter Models	49		Shapes Ahoy, Made to Measure, Level D	Centimeter
2	Estimate Lengths in Centimeters	V	v				Shapes Ahoy, Made to Measure, Levels A and E	Centimeters
3	Hands On • Measure with a Centimeter Ruler	V	V	Centimeters	50	Number Lines—	Shapes Ahoy, Made to Measure, Level H	
4	Problem Solving • Add and Subtract Lengths	V	v			Activity 5: Explore		
5	Hands On • Centimeters and Meters	V	v	Centimeters and	51		Shapes Ahoy, Made to	Meter
6	Estimate Lengths in Meters	V	v	Meter			Measure, Level I	
7	Hands On • Measure and Compare Lengths	V	V	Centimeters	50	Number Lines— Activity 5: Explore	Shapes Ahoy, Made to Measure, Level H	

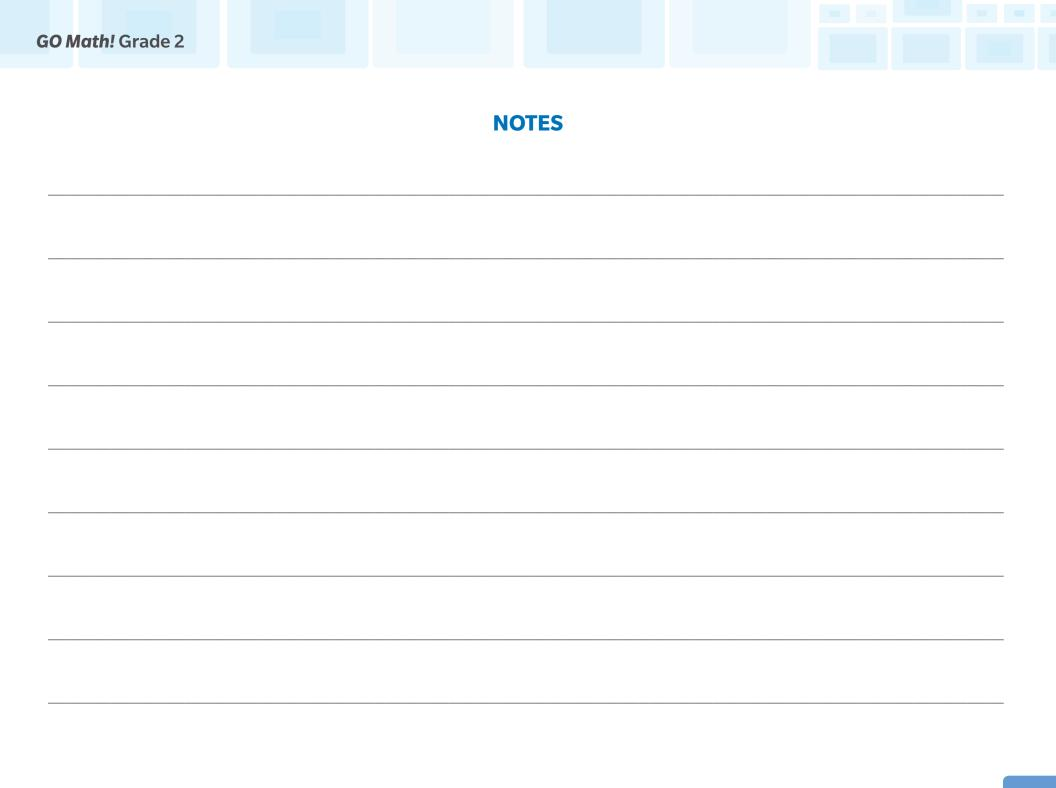
# GO Math! Grade 2

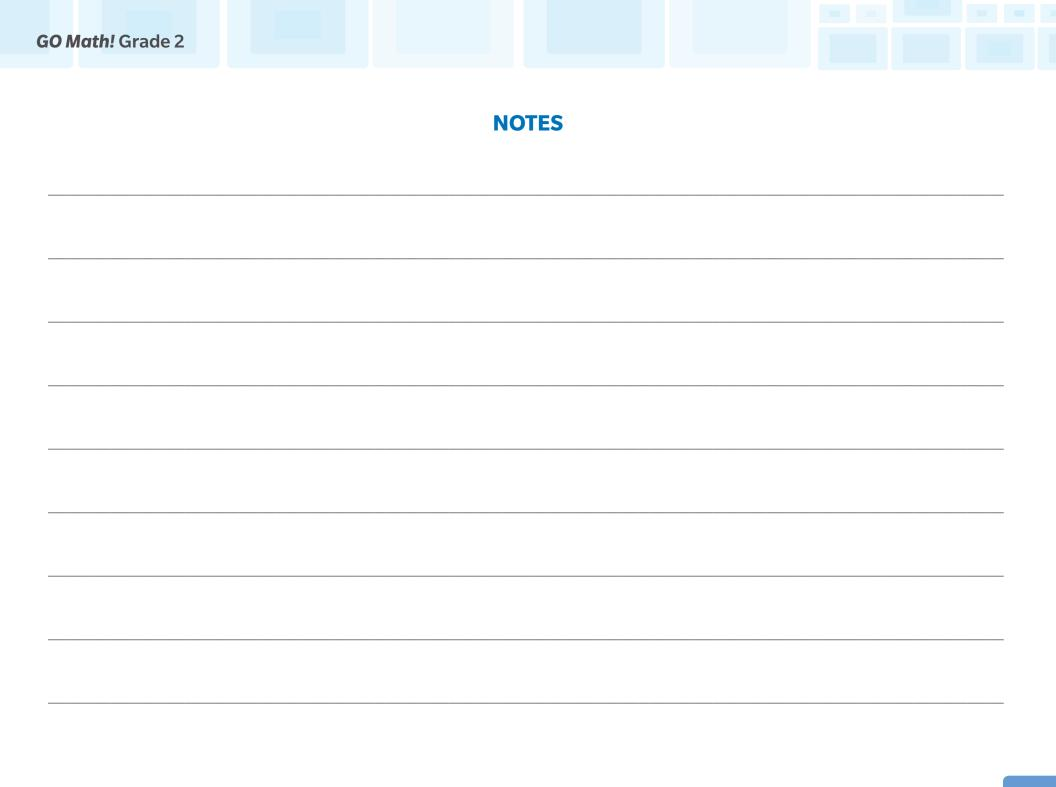
# Chapter 10: Data

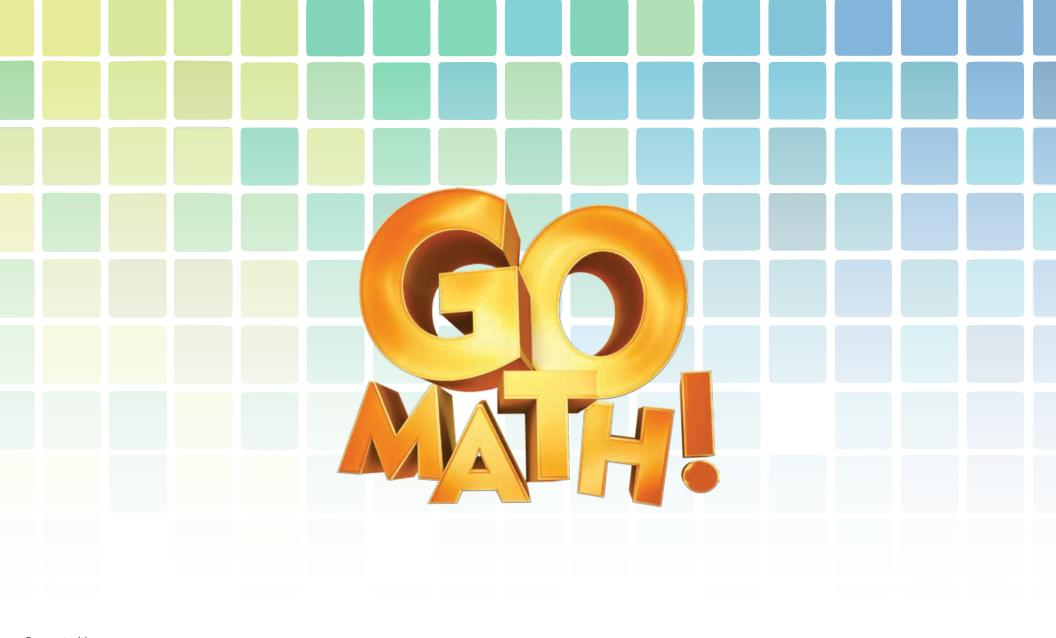
		Interactive		Animated Math Models				
Lesson Number	Lesson Title	Student Edition	Math on the Spot Video	Activity Name	Skill Number	iTools	Mega Math	Vocabulary
1	Collect Data	V	v	Collect Data	52			Survey, data, tally chart, tally marks
2	Read Picture Graphs	V	V	Make and		Graphs—Activity 3:	Country Countdown, White Water Graphing, Levels A, B, C, D, and E	Picture graph, key
3	Make Picture Graphs	V	v	Interpret Pictographs	53	Pictograph (Make a Pictograph)	The Numbers Games, ArachnaGraph, Level A	
4	Read Bar Graphs	V	v	Make and Interpret Bar Graphs	54	Graphs—Activity 1: Bar Graph (Make a Bar Graph) Graphs—Activity 3: Pictograph (Make a Pictograph)		Bar graph, data
5	Make Bar Graphs	V	v			Graphs—Activity 1: Bar Graph (Make a Bar Graph)	Country Countdown, White Water Graphing, Level F	
6	Problem Solving • Display Data	V	v			Graphs—Activity 1: Bar Graph (Make a Bar Graph) Graphs—Activity 2: Picture Graph (Make a Picture Graph)		Bar graph

# **Chapter 11: Geometry and Fraction Concepts**

Lesson	Lesson Title	Interactive	Math on the	Animated Math Models		iTeels	MogaMath	Vecebulews	
Number	Lesson Title	Student Edition	Spot Video	Activity Name	Skill Number	iTools	Mega Math	Vocabulary	
1	Three-Dimensional Shapes	V	V	Sort Solid Figures	55	Geometry—Activity 1: Solid Figures (Different Views)	Shapes Ahoy, Undersea 3D, Levels A, B, C, D, and E	Cube, rectangular prism, sphere, cylinder, cone	
2	Attributes of Three- Dimensional Shapes	V	V			Geometry—Activity 4: Explore	Shapes Ahoy, Undersea 3D, Level B	Face, edge, vertex, vertices	
3	Hands On • Build Three- Dimensional Shapes	V	V						
4	Two-Dimensional Shapes	V	V	Identify Plane Figures	56	Geometry—Activity 1: Solid Figures (Nets) Geometry—Activity 2: Plane Figures (Sides and Vertices)	Shapes Ahoy, Ship Shapes, Level J	Side, vertex, vertices, quadrilateral, pentagon, hexagon	
5	Angles in Two- Dimensional Shapes	V	V					Angle, quadrilateral, pentagon, triangle, rectangle	
6	Sort Two-Dimensional Shapes	V	V	Sort Plane Figures	57	Geometry—Activity 4: Explore	Shapes Ahoy, Sea Cave Sorting, Level K	Sides, angles	
7	Hands On • Partition Rectangles	V	V					Rectangle, rows, columns	
8	Equal Parts	V	~				Shapes Ahoy, Ship Shapes, Level Q	Halves, thirds, fourths, equal parts, whole	
9	Show Equal Parts of a Whole	V	V				Shapes Ahoy, Ship Shapes, Level R	Equal parts, whole, halves, thirds, fourths	
10	Describe Equal Parts	v	~					Half of, third of, fourth of, quarter of	
11	Problem Solving • Equal Shares	V	~					Halves, thirds, fourths	







Knewton<sup>™</sup> is a trademark of Knewton, Inc. Houghton Mifflin Harcourt<sup>™</sup>, HMH<sup>®</sup>, Personal Math Trainer<sup>®</sup> and design, and GO Math!<sup>®</sup> are trademarks or registered trademarks of Houghton Mifflin Harcourt. © Houghton Mifflin Harcourt. All rights reserved. Printed in the U.S.A. 08/16 MS181116



hmhco.com • 800.225.5425



hmhco.com/gomath