I'm |'m |'m |'m stuck! stuck! stuck! stuck! I'm I'm |'m |'m stuck! stuck! stuck! stuck! I'm |'m 1'm I'm stuck! stuck! stuck! stuck!

I'm |'m |'m |'m stuck! stuck! stuck! stuck! I'm I'm |'m |'m stuck! stuck! stuck! stuck! I'm |'m 1'm I'm stuck! stuck! stuck! stuck!

Good to go Good Good Good to go to go to go Good to go Good Good Good to go to go to go Good to go Good to go Good Good to go to go

Good to go Good Good Good to go to go to go Good to go Good Good Good to go to go to go Good to go Good to go Good Good to go to go

I may need help in a minute I may need help in a minute I may need help in a minute I may need help in a minute

I may need help in a minute I may need` help in a minute I may need` help in a minute I may need` help in a minute

I may need help in a minute I may need help in a minute I may need` help in a minute I may need help in a minute

I may need help in a minute I may need` help in a minute I may need` help in a minute I may need` help in a minute

I may need help in a minute I may need help in a minute I may need` help in a minute I may need help in a minute I'm done. I understand this. Can I help others? I'm done. I understand this. Can I help others? I'm done. I understand this. Can I help others?

I'm done. I understand this. Can I help others?

I'm done. I understand this. Can I help others? I'm done. I understand this. Can I help others? I'm done. I` understand this. Can I help others?

I'm done. I understand this. Can I help others?

I'm done. I understand this. Can I help others? I'm done. I understand this. Can I help others? I'm done. I understand this. Can I help others?

I'm done. I understand this. Can I help others? I'm done. I understand this. Can I help others? I'm done. I understand this. Can I help others? I'm done. I understand this. Can I help others?

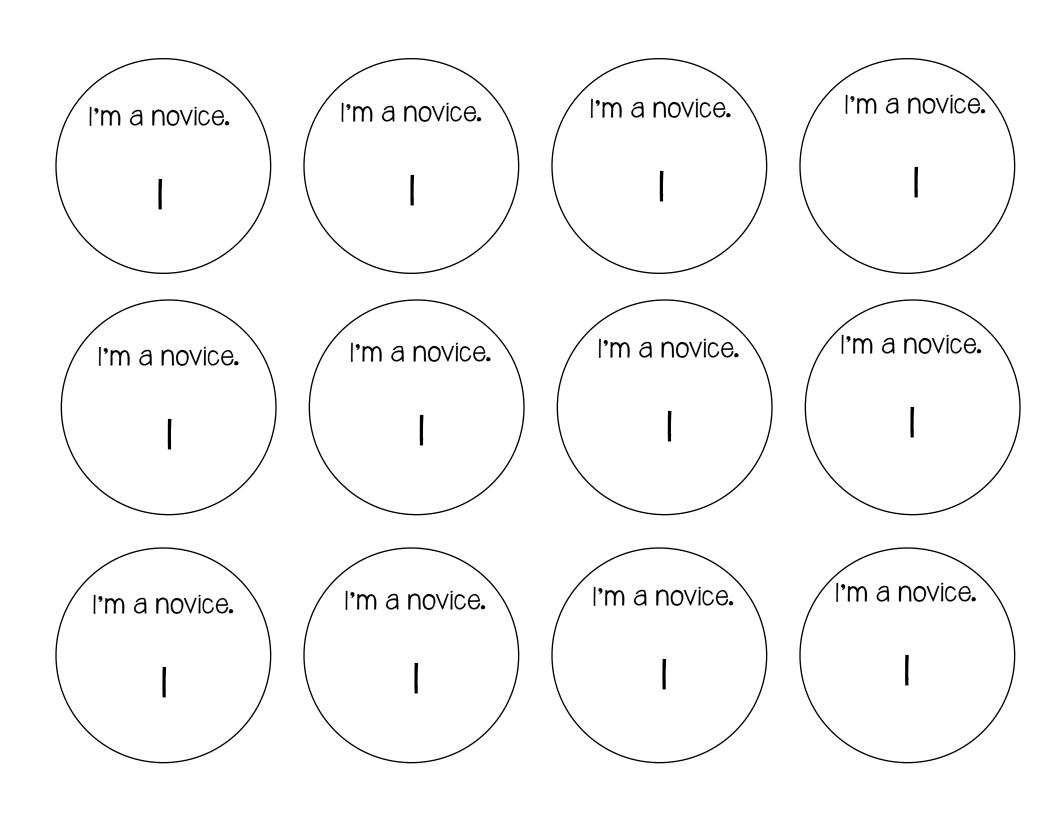
I'm done. I understand this. Can I help others?

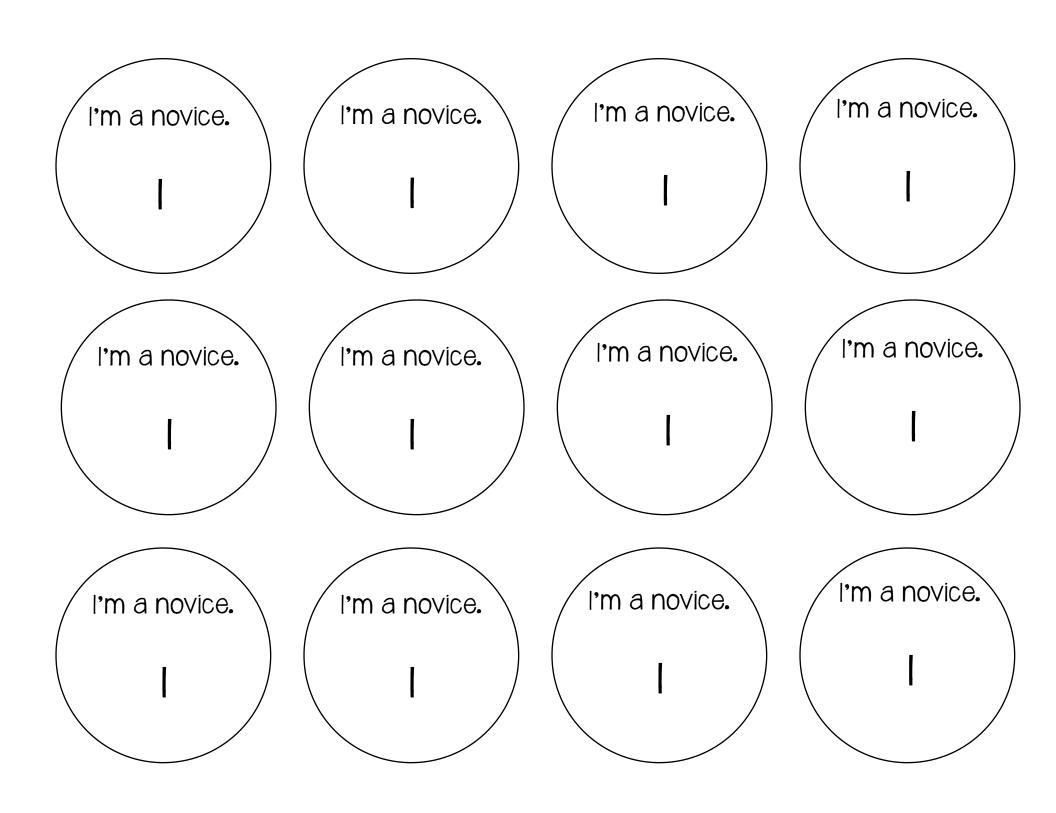
I'm done. I understand this. Can I help others? I'm done. I understand this. Can I help others? I'm done. I` understand this. Can I help others?

I'm done. I understand this. Can I help others?

I'm done. I understand this. Can I help others? I'm done. I understand this. Can I help others? I'm done. I understand this. Can I help others?

I'm done. I understand this. Can I help others?



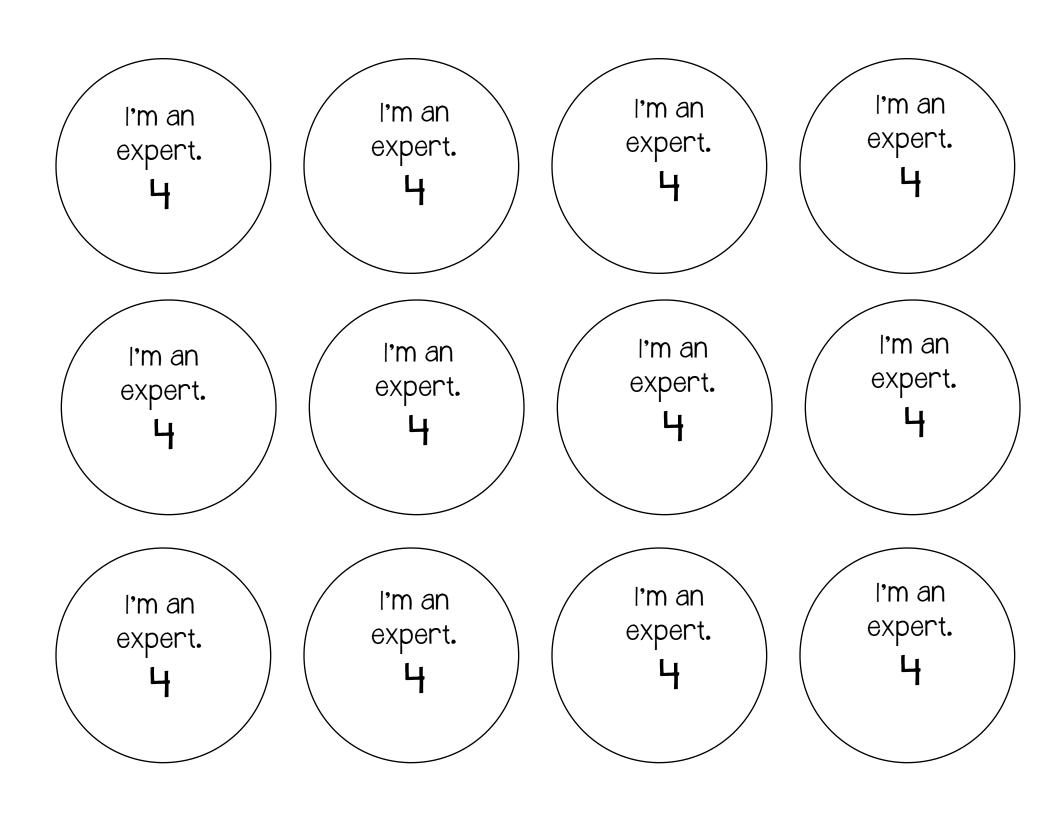



I'm an I'm an I'm an I'm an apprentice. apprentice. apprentice. apprentice. I'm an I'm an I'm an I'm an apprentice. apprentice. apprentice. apprentice. I'm an I'm an I'm an I'm an apprentice. apprentice. apprentice. apprentice.

I'm an I'm an I'm an I'm an apprentice. apprentice. apprentice. apprentice. I'm an I'm an I'm an I'm an apprentice. apprentice. apprentice. apprentice. I'm an I'm an I'm an I'm an apprentice. apprentice. apprentice. apprentice.

I'm a I'm a I'm a I'm a practitioner. practitioner. practitioner. practitioner. I'm a I'm a I'm a I'm a practitioner. practitioner. practitioner. practitioner. 3 I'm a I'm a I'm a I'm a practitioner. practitioner. practitioner. practitioner. 3

I'm a I'm a I'm a I'm a practitioner. practitioner. practitioner. practitioner. I'm a I'm a I'm a I'm a practitioner. practitioner. practitioner. practitioner. 3 3 l'm a I'm a I'm a I'm a practitioner. practitioner. practitioner. practitioner.





Assess Assess Assess Assess Yourself Yourself Yourself Yourself Assess Assess Assess Assess Yourself Yourself Yourself Yourself Assess Assess Assess Assess Yourself Yourself Yourself Yourself

Assess Assess Assess Assess Yourself Yourself Yourself Yourself Assess Assess Assess Assess Yourself Yourself Yourself Yourself Assess Assess Assess Assess Yourself Yourself Yourself Yourself



Thank you for your purchase! This document contains 18 pages of self assessment for students. After printing the pages, cut them into circles (I used the Ek circle cutter). I highly recommend that you laminate the pages so the students don't bend or break the pages. The students can use these circles as a way to assess themselves. The students can use this as a way to signal you that they need help or their evaluation of themselves. This document is for single classroom use only. You may not make multiple copies, share this document (unless it is the link), or post it on your blog, website, or store. Thank you!

A Teachers Wonderland

Font: <u>Kimberly Geswein</u> Graphics: <u>DigiMyWorld</u>