


## **FY 16 School Budget Hearing**



Jon C. Bernard, Superintendent of Schools Michael A. Connelly, Director of Finance and Operations

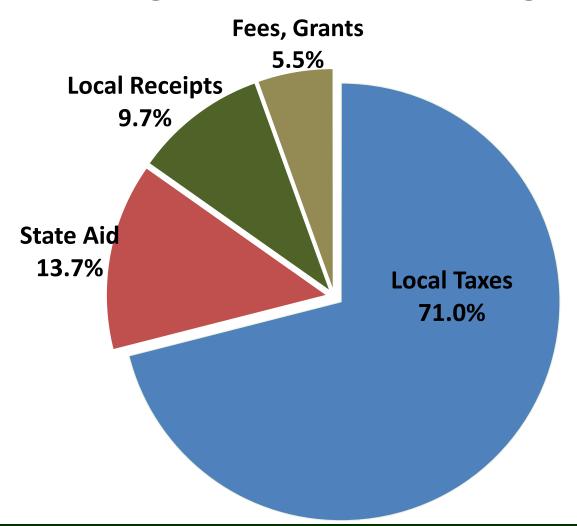


## **Budget Overview**

- Budget Drivers
- Preliminary Budget Proposal
- Budget Gap
- Plan to Close the Gap
- Next Steps
- Questions



## **Funding Sources School Budget**





## **Budget Drivers**

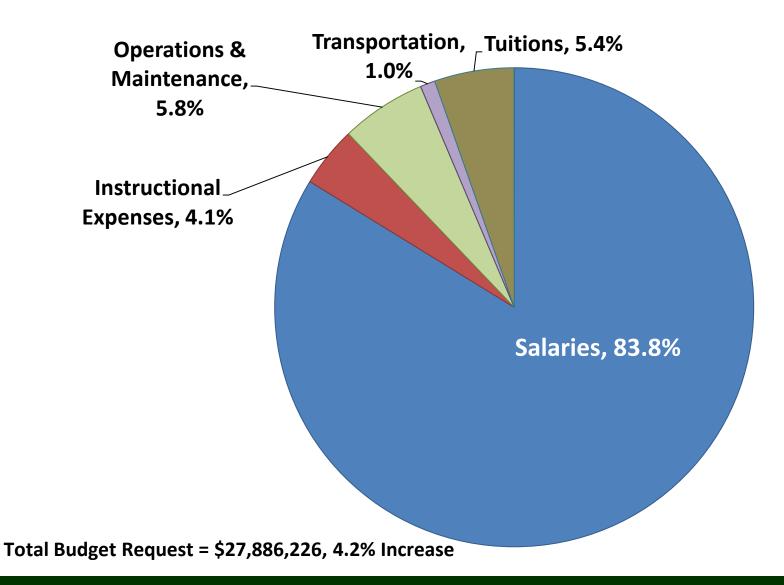
Contractual Salary Obligations

NRPS 2016: Year 5

Enrollment Adjustments

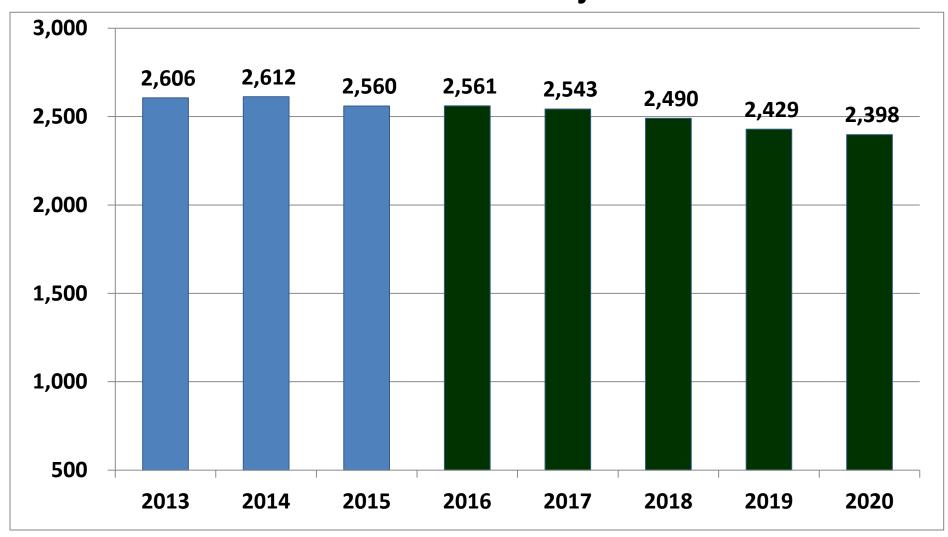
Special Education Costs







### **Enrollment Projections**





## **Enrollment Driven Changes**

Department	Increase / Decrease	Cost
Middle School	Decrease 2.0 FTE Teachers	-\$114,307
Elementary	Decrease 1.0 FTE Teacher	-\$54,528
Elementary	Add 1.0 FTE FDK Teacher	27,944
Elementary	Add 1.0 FTE FDK Paraprofessional	\$9,571
	(Continued)	

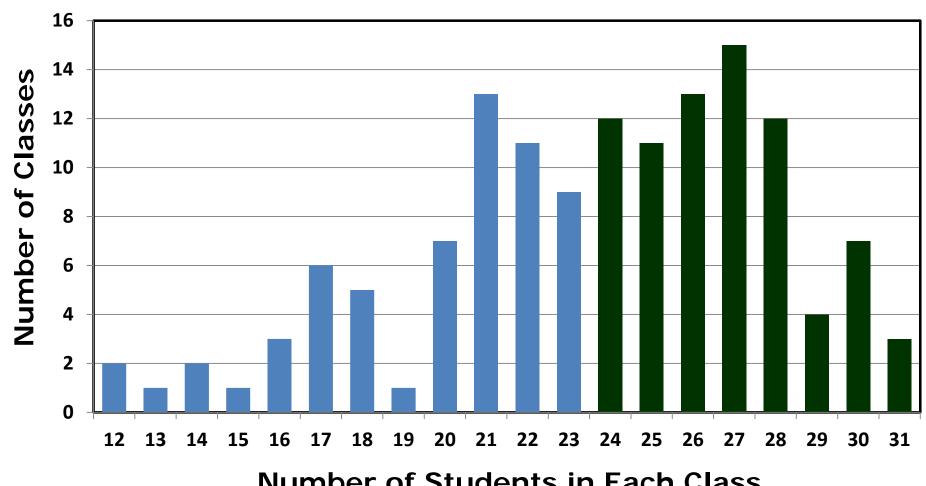


## **Enrollment Driven Changes**

Department	Increase / Decrease	Cost
High School	Restore .40 FTE Physical Education	\$21,178
High School	Add .20 FTE Health Education	\$10,589
High School	Restore .60 FTE Business / Computer	\$31,766
High School	Add 1.0 FTE STEM Teacher	\$52,944
High School	Add 1.0 FTE Guidance Counselor	\$52,944
High School	Add .40 FTE Math Teacher	\$21,178
High School	Add .40 FTE Foreign Language	\$21,178
Total Increase	3.0 FTE	\$80,456



## High School Core Academic Class Sizes



**Number of Students in Each Class** 



## **New NRPS 2016 Positions**

Strategy	Proposal	School	Cost
Technology	2.0 FTE Digital Learning Specialists	Elementary	\$105,888
Technology	1.0 FTE Library / Media Specialist	Middle School	\$52,944
Student Services	1.0 FTE Special Education Teacher	High School	\$52,944
Student Services	.50 FTE Reading Teacher	Middle School	\$26,472
Student Services	.80 FTE Speech & Language	District	\$41,600
Total Increase	5.3 FTE		\$279,848



Category	Gross	Offsets	Request
Salary	24,156,705	848,000	23,308,705
Expenses	6,102,521	1,525,000	4,577,521
TOTAL	30,259,226	2,373,000	27,886,226



## **Budget Gap**

FY 16 Preliminary Adj Budget	\$27,886,226
FY 16 Available Funds	\$27,478,662
FY 16 Budget Gap	\$407,564



## Plan to Balance the Budget

Budget Changes to Balance the Budget	Amount
.70 FTE Central Office Receptionist (New)	-15,841
1.0 FTE Custodial Position	-45,472
1.0 FTE Inclusion Paraprofessional (New)	-24,000
.20 FTE HS Physical Education	-10,600
Delay Curriculum Leadership Restructuring	-74,122
Reduction Small Capital & Equipment line items	-20,000
Reduction to Town/School Shared Facilities Position	-12,000
Unidentified Reductions	-205,529
Total	-407,564

# North Reading Public Schools



"Pursuit of Excellence"	Manage Misself
Contingency Plan (If additional reductions are needed to balance the budget; not in priority order)	Amount
1.0 FTE Digital Learning Specialist (New)	-52,944
1.0 FTE Digital Learning Specialist (New)	-52,944
1.0 FTE Library/Media Specialist (New)	-52,944 -52,944 -38,944 -52,944
1.0 FTE Elementary Teacher	-52,944

	•
1.0 FTE Library/Media Specialist (New)	-38,944
1.0 FTE Elementary Teacher	-52,944
School & District Expense Budgets	-60,000
Full Day Kindergarten Teacher & Paraprofessional (New)	-37,515
.20 FTE Physical Education Teacher	-10,589

.20 FTE Health Teacher (New) -10,589 .40 FTE Foreign Language (New) -21,178 .50 FTE Reading Teacher -26,472 (New) **Total** -364,119



## **Next Steps**



- Ongoing discussions with Finance Planning Team about available revenues
- 2. Presentation to Finance Committee on April 15<sup>th</sup>
- 3. School Committee vote on April 27th
- 4. Town Meeting vote on June 1st
- 5. Await state budget actions
- 6. Discussion