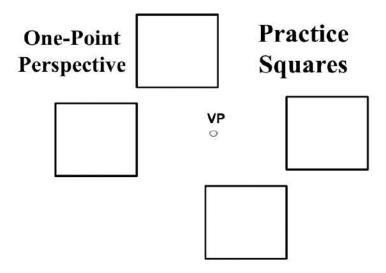
## **Practice One-Point Perspective Packet**

Using your brainstorming activity of the images you found that represent your culture. Practice the following One-Point Perspective Activities **Instructions** 

- 1. One-Point Perspective Practice Squares
- 2. Culture/Community Word in One Point Perspective
- 3. 5 Objects based on your culture and/or your community: 1 piece of Furniture, 1 Door, 1 Window, and 1 Innovative Item

Criteria	Advanced (4)	Meeting (3)	Beginning (2)	Emerging (1)	Missin g (0)
	Perspective is correct, space & proportion of objects are accurate	Perspective is present, & objects recede to one vanishing point	Perspective is present, but objects recede to multiple vanishing point	Perspective is starting to emerge, but objects don't recede to vanishing point	
1pt Perspective Practice Squares	4 Cubes drawn accurately using 1pt perspective	3 Cubes drawn accurately using 1pt perspective	2 Cubes drawn accurately using 1pt perspective	1 Cube drawn accurately using 1pt perspective	Missing
Culture Word or Community Word	4 Letters drawn accurately using 1pt perspective;	3 Letters drawn accurately using 1pt perspective	2 Letters drawn accurately using 1pt perspective	1 Letters drawn accurately using 1pt perspective	Missing
4 Objects Drawn to Perspective Using the 4 Templates	4 Objects are drawn accurately to 1pt Perspective Using all 4 templates:  Right & Left Wall Back Wall Floor & Ceiling	3 Objects are drawn accurately to 1pt Perspective Using 3 out of 4 templates:  • Right & Left Wall • Back Wall • Floor & Ceiling	2 Objects are drawn accurately to 1pt Perspective Using 2 out of 4 templates:  • Right & Left Wall • Back Wall • Floor & Ceiling	1 Objects are drawn accurately to 1pt Perspective Using 1 out of 4 templates:  Right & Left Wall Back Wall Floor & Ceiling	Missing




## The word "ARTs" Drawn in 1pt Perspective

Use a 4 letter word related to your culture and/or your community

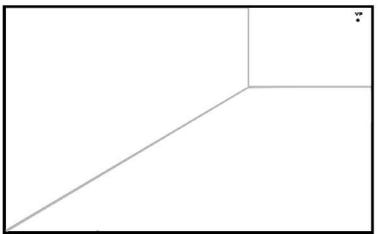
All Vertical lines stay Vertical (Squared from Top to Bottom)

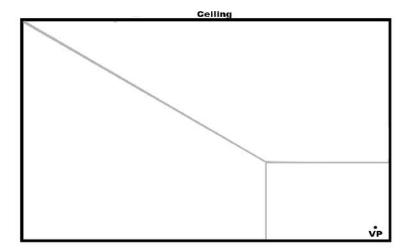
All Horizontal Lines are Parellel to the Horizon Line (Squared from Left to Right)

Use of Orthogonal Lines (Lines that go to the Vanishing Point)

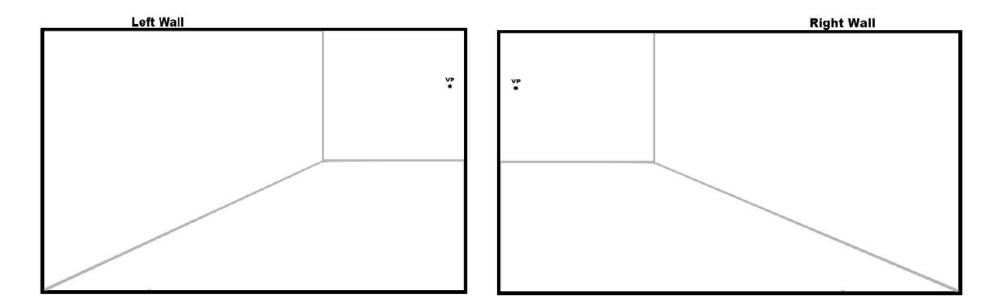


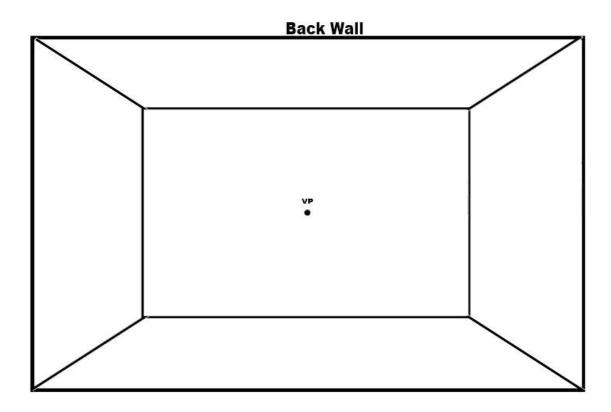
Use a 4 letter word that is related to your culture and/or your community. Draw the word in block letters using 1 point perspective





Floor





## **Room Practice**

