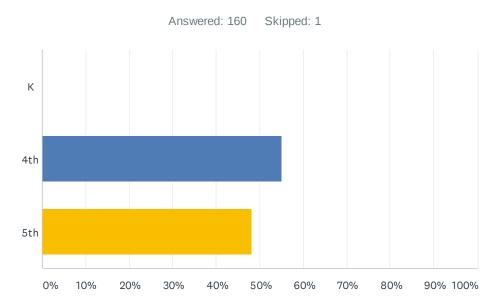
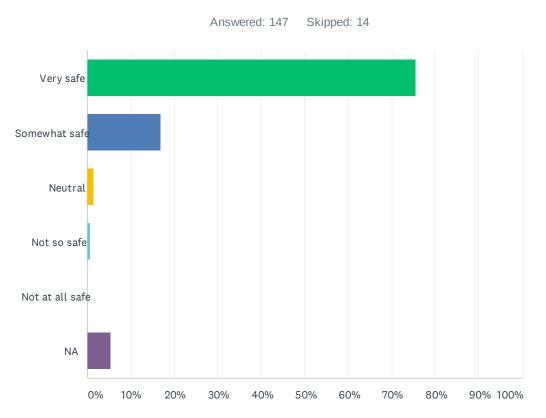
Q1 Please select the appropriate grade level(s) for your child(ren) at Oakwood Intermediate School (select all that apply).



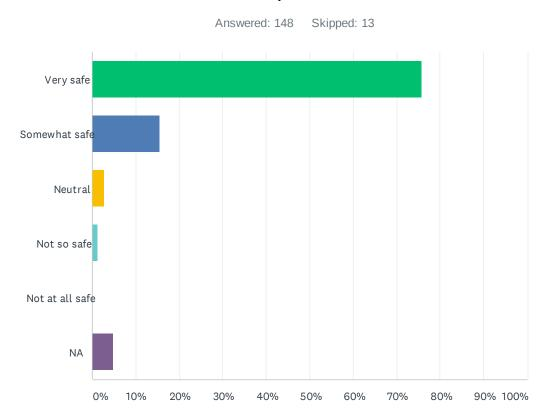
ANSWER CHOICES	RESPONSES	
К	0.00%)
4th	55.00% 88	;
5th	48.13% 77	,
Total Respondents: 160		



Q2 How safe does your child feel at school?

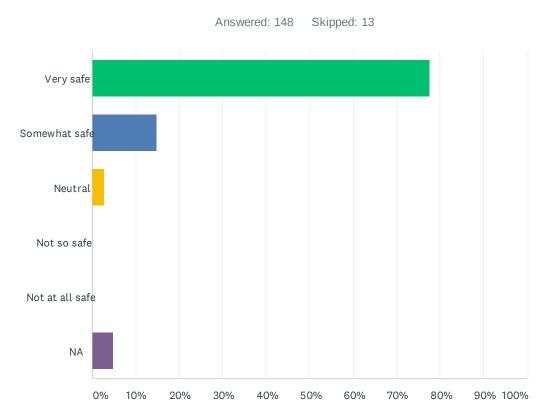
ANSWER CHOICES	RESPONSES	
Very safe	75.51%	111
Somewhat safe	17.01%	25
Neutral	1.36%	2
Not so safe	0.68%	1
Not at all safe	0.00%	0
NA	5.44%	8
TOTAL		147

Q3 As a parent, how safe do you feel your child is at school regarding COVID protocols?



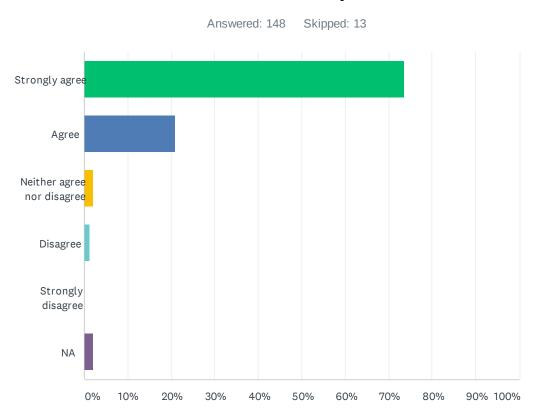
ANSWER CHOICES	RESPONSES	
Very safe	75.68% 11.	2
Somewhat safe	15.54% 2	3
Neutral	2.70%	4
Not so safe	1.35%	2
Not at all safe	0.00%	0
NA	4.73%	7
TOTAL	14	8

Q4 As a parent, how safe do you feel your child is at school regarding all other safety measures not COVID related?



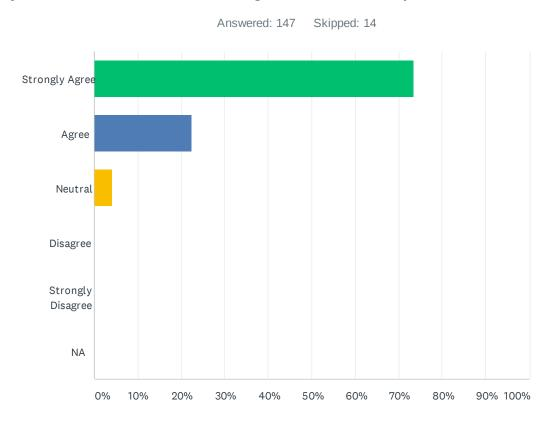
ANSWER CHOICES	RESPONSES
Very safe	77.70% 115
Somewhat safe	14.86% 22
Neutral	2.70% 4
Not so safe	0.00% 0
Not at all safe	0.00% 0
NA	4.73% 7
TOTAL	148

Q5 If I had a concern with school safety, I would feel comfortable notifying administration about my concern.

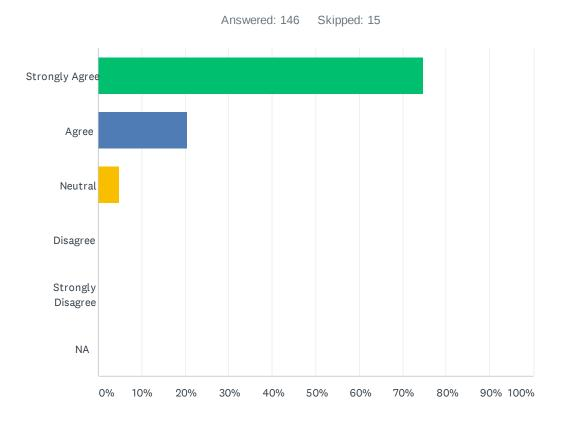


ANSWER CHOICES	RESPONSES
Strongly agree	73.65% 109
Agree	20.95% 31
Neither agree nor disagree	2.03% 3
Disagree	1.35% 2
Strongly disagree	0.00% 0
NA	2.03% 3
TOTAL	148

Q7 My child's teachers have high academic expectations for my child.

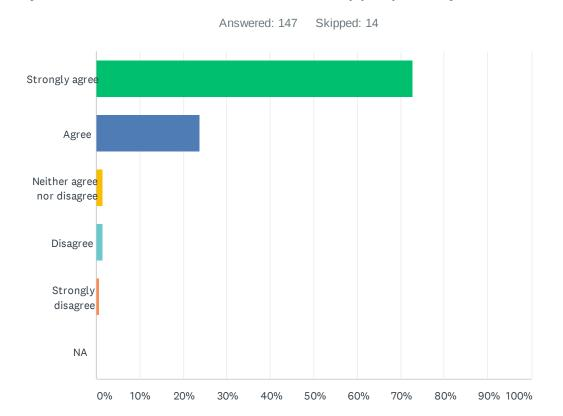


ANSWER CHOICES	RESPONSES	
Strongly Agree	73.47% 108	8
Agree	22.45% 33	3
Neutral	4.08%	6
Disagree	0.00%	0
Strongly Disagree	0.00%	0
NA	0.00%	0
TOTAL	147	7

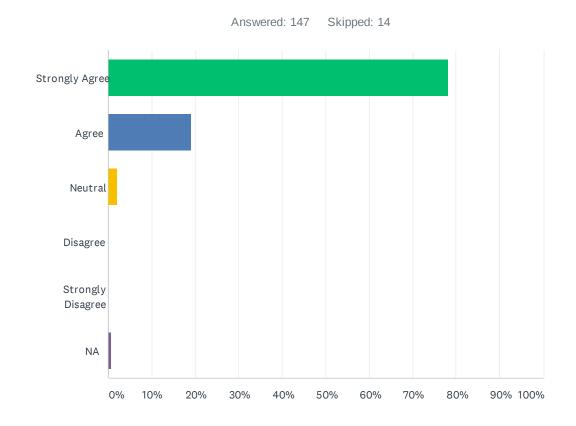


Q8 My child's teachers are fair and consistent.

ANSWER CHOICES	RESPONSES	
Strongly Agree	74.66%	109
Agree	20.55%	30
Neutral	4.79%	7
Disagree	0.00%	0
Strongly Disagree	0.00%	0
NA	0.00%	0
TOTAL		146

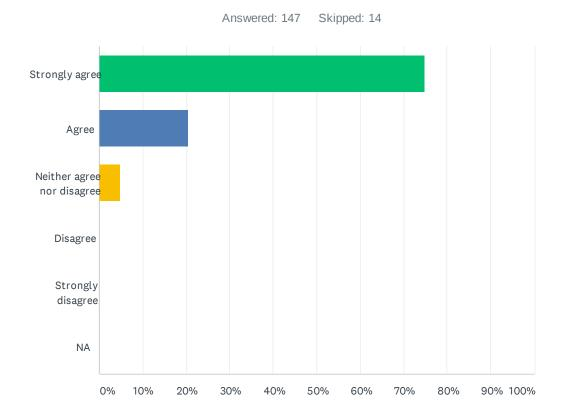


ANSWER CHOICES	RESPONSES
Strongly agree	72.79% 107
Agree	23.81% 35
Neither agree nor disagree	1.36% 2
Disagree	1.36% 2
Strongly disagree	0.68% 1
NA	0.00% 0
TOTAL	147



Q10 My child's teachers are positive, friendly, and easy to talk to.

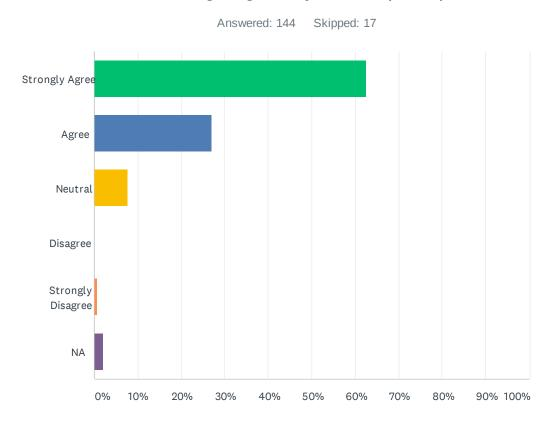
ANSWER CHOICES	RESPONSES	
Strongly Agree	78.23%	115
Agree	19.05%	28
Neutral	2.04%	3
Disagree	0.00%	0
Strongly Disagree	0.00%	0
NA	0.68%	1
TOTAL		147



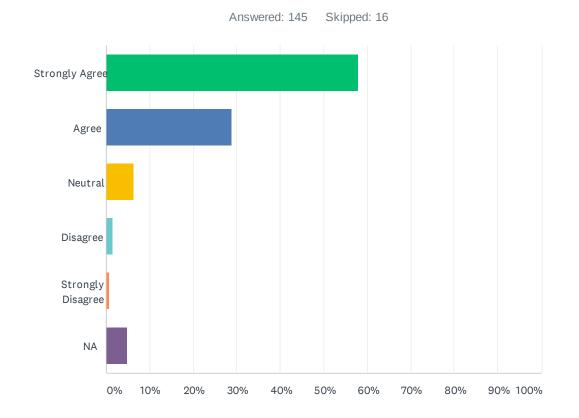
Q11 My child's teachers are enthusiastic about teaching.

ANSWER CHOICES	RESPONSES
Strongly agree	74.83% 110
Agree	20.41% 30
Neither agree nor disagree	4.76% 7
Disagree	0.00% 0
Strongly disagree	0.00% 0
NA	0.00% 0
TOTAL	147

Q13 I feel comfortable going to my child's principal if I need him.



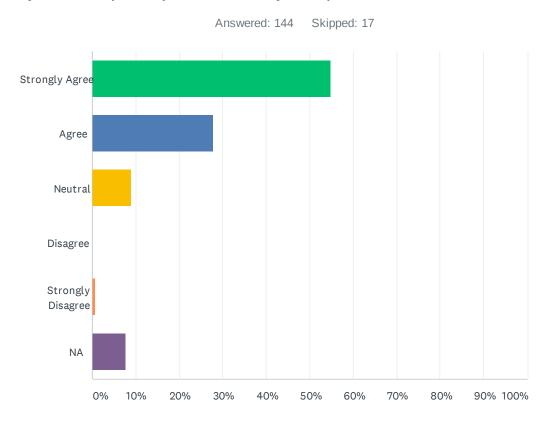
ANSWER CHOICES	RESPONSES	
Strongly Agree	62.50% 9	0
Agree	27.08% 3	39
Neutral	7.64% 1	.1
Disagree	0.00%	0
Strongly Disagree	0.69%	1
NA	2.08%	3
TOTAL	14	4



Q14 My child's principal shows a genuine interest in students.

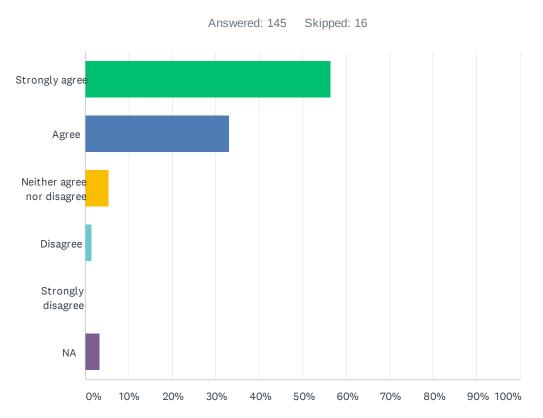
ANSWER CHOICES	RESPONSES	
Strongly Agree	57.93%	84
Agree	28.97%	42
Neutral	6.21%	9
Disagree	1.38%	2
Strongly Disagree	0.69%	1
NA	4.83%	7
TOTAL		145

Q15 My child's principal is friendly, helpful and visible around school.



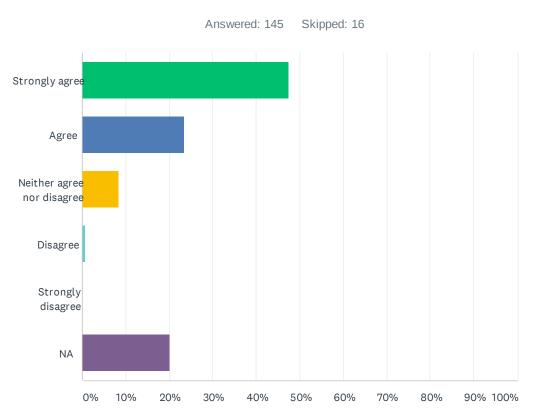
ANSWER CHOICES	RESPONSES
Strongly Agree	54.86% 79
Agree	27.78% 40
Neutral	9.03% 13
Disagree	0.00% 0
Strongly Disagree	0.69% 1
NA	7.64% 11
TOTAL	144

Q16 My child's principal has a genuine concern for my child's long term success.



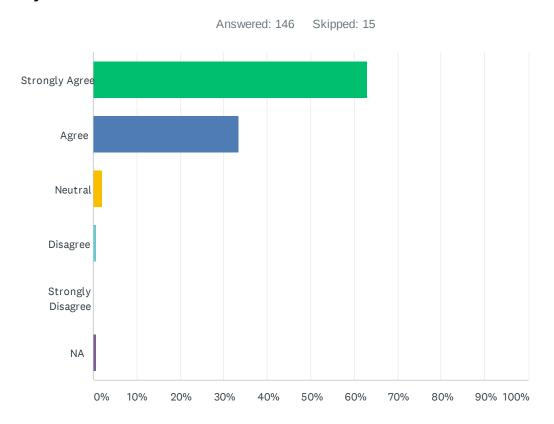
ANSWER CHOICES	RESPONSES	
Strongly agree	56.55% 8	82
Agree	33.10%	48
Neither agree nor disagree	5.52%	8
Disagree	1.38%	2
Strongly disagree	0.00%	0
NA	3.45%	5
TOTAL	14	45

Q17 My child's principal attempts to resolve conflicts when presented to him.



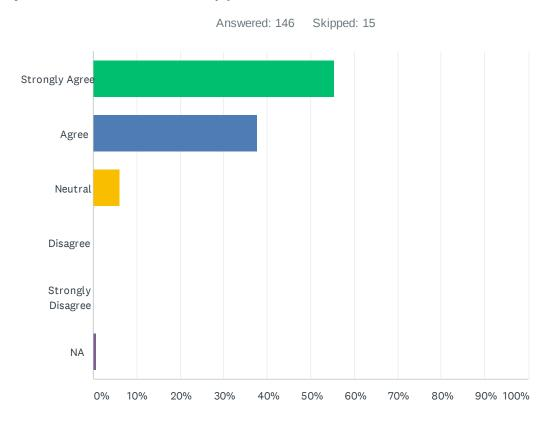
ANSWER CHOICES	RESPONSES
Strongly agree	47.59% 69
Agree	23.45% 34
Neither agree nor disagree	8.28% 12
Disagree	0.69% 1
Strongly disagree	0.00% 0
NA	20.00% 29
TOTAL	145

Q19 My child has the resources needed to be successful at school.



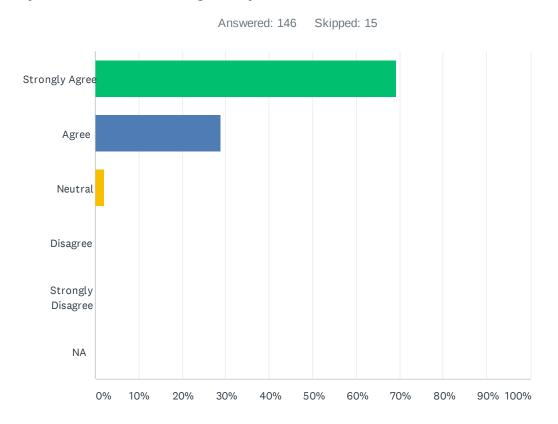
ANSWER CHOICES	RESPONSES
Strongly Agree	63.01% 92
Agree	33.56% 49
Neutral	2.05% 3
Disagree	0.68% 1
Strongly Disagree	0.00% 0
NA	0.68% 1
TOTAL	146

Q20 My child's homework appears to be useful and relevant to content.



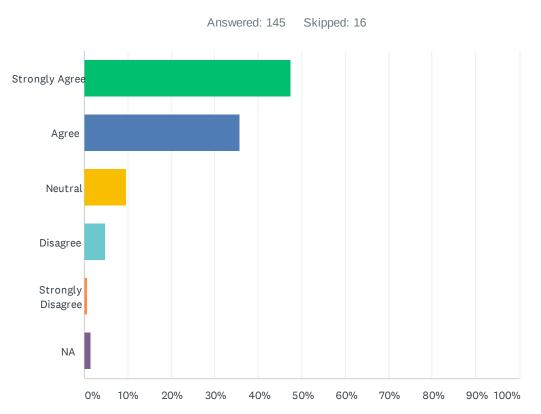
ANSWER CHOICES	RESPONSES	
Strongly Agree	55.48%	81
Agree	37.67%	55
Neutral	6.16%	9
Disagree	0.00%	0
Strongly Disagree	0.00%	0
NA	0.68%	1
TOTAL		146

Q21 My child is encouraged by all staff to do well in his/her activities.



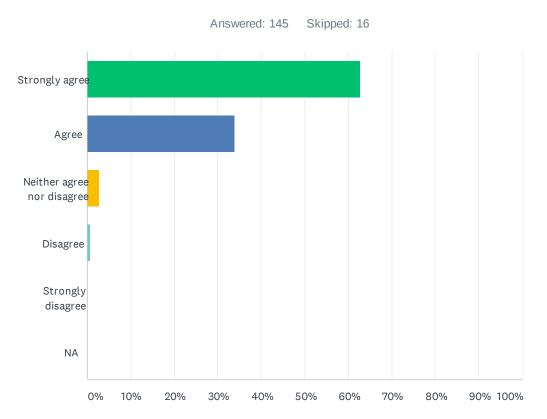
ANSWER CHOICES	RESPONSES	
Strongly Agree	69.18% 10	01
Agree	28.77%	42
Neutral	2.05%	3
Disagree	0.00%	0
Strongly Disagree	0.00%	0
NA	0.00%	0
TOTAL	14	46

Q22 My child's school offers programs and activities for students to develop skills for success.



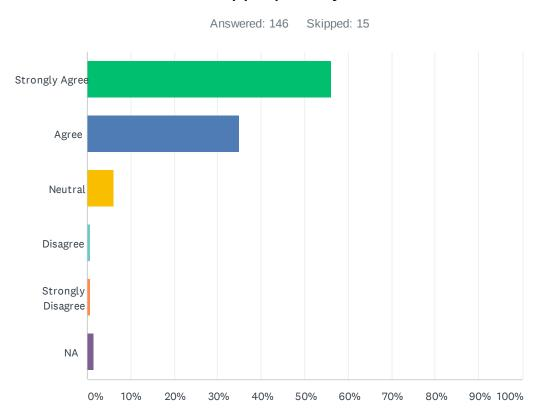
ANSWER CHOICES	RESPONSES	
Strongly Agree	47.59% 69	9
Agree	35.86% 52	2
Neutral	9.66% 14	4
Disagree	4.83%	7
Strongly Disagree	0.69%	1
NA	1.38%	2
TOTAL	145	5

Q24 The district is providing appropriate technology resources to help my child succeed.



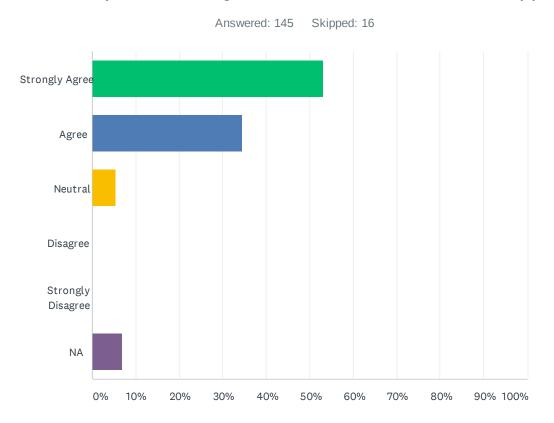
ANSWER CHOICES	RESPONSES	
Strongly agree	62.76%	91
Agree	33.79%	49
Neither agree nor disagree	2.76%	4
Disagree	0.69%	1
Strongly disagree	0.00%	0
NA	0.00%	0
TOTAL	1	45

Q25 Important changes in policies, schedules, and events are handled appropriately.

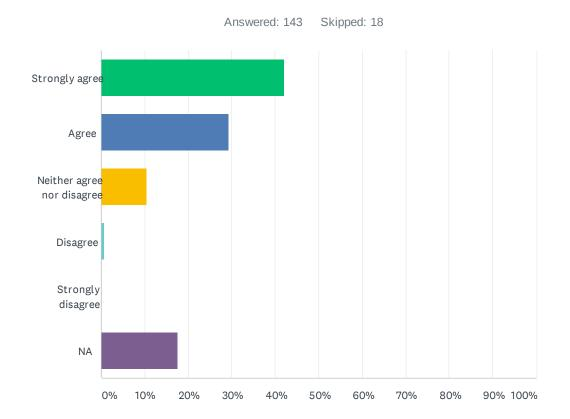


ANSWER CHOICES	RESPONSES	
Strongly Agree	56.16% 8	32
Agree	34.93% 5	51
Neutral	6.16%	9
Disagree	0.68%	1
Strongly Disagree	0.68%	1
NA	1.37%	2
TOTAL	14	16

Q26 Infinite Campus Messenger announcements are used appropriately.

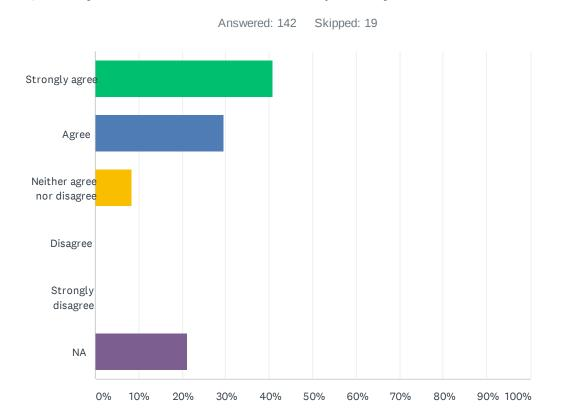


ANSWER CHOICES	RESPONSES
Strongly Agree	53.10% 77
Agree	34.48% 50
Neutral	5.52% 8
Disagree	0.00% 0
Strongly Disagree	0.00% 0
NA	6.90% 10
TOTAL	145



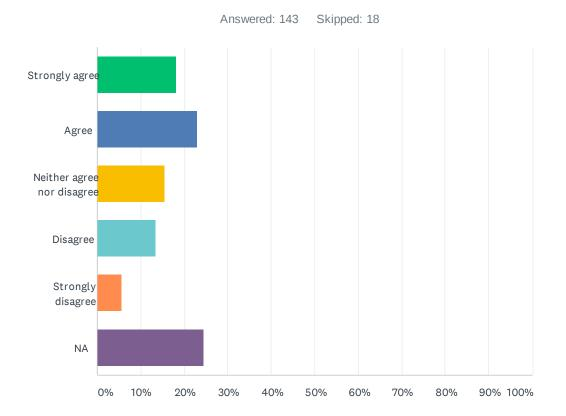
Q28 My child is treated with respect my the lunch room monitors.

ANSWER CHOICES	RESPONSES
Strongly agree	41.96% 60
Agree	29.37% 42
Neither agree nor disagree	10.49% 15
Disagree	0.70% 1
Strongly disagree	0.00% 0
NA	17.48% 25
TOTAL	143



Q29 My child is treated with respect by the food servers.

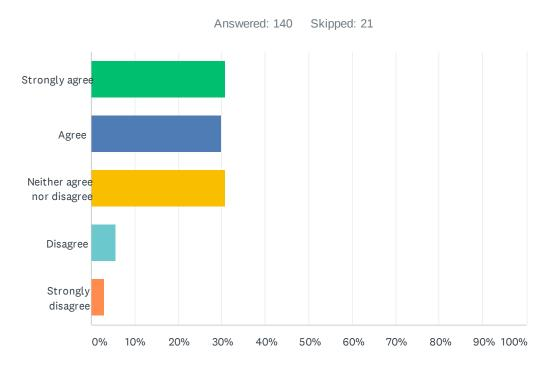
ANSWER CHOICES	RESPONSES	
Strongly agree	40.85%	58
Agree	29.58%	42
Neither agree nor disagree	8.45%	12
Disagree	0.00%	0
Strongly disagree	0.00%	0
NA	21.13%	30
TOTAL	1	.42



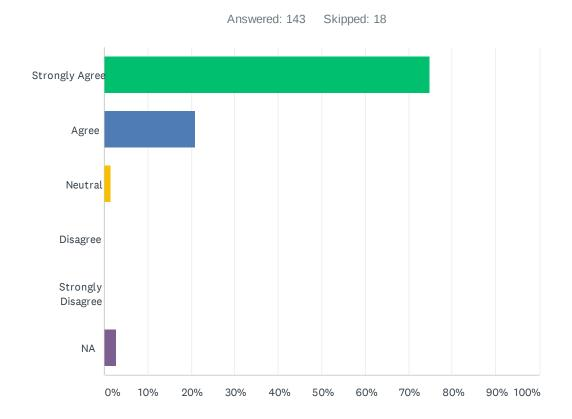
Q30 My child generally likes the options available for lunch.

ANSWER CHOICES	RESPONSES	
Strongly agree	18.18%	26
Agree	23.08%	33
Neither agree nor disagree	15.38%	22
Disagree	13.29%	19
Strongly disagree	5.59%	8
NA	24.48%	35
TOTAL		143

Q31 I feel my child has opportunities to make healthy choices if they buy lunch at school.

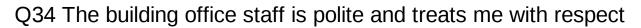


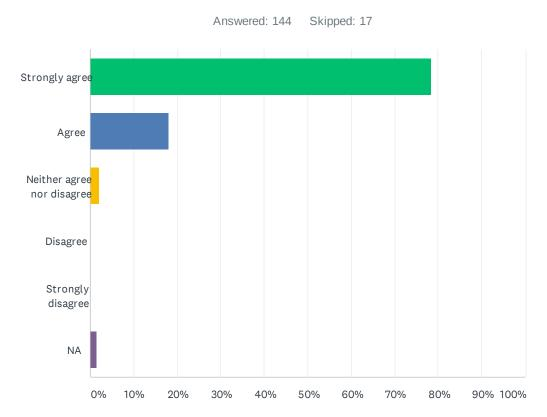
ANSWER CHOICES	RESPONSES
Strongly agree	30.71% 43
Agree	30.00% 42
Neither agree nor disagree	30.71% 43
Disagree	5.71% 8
Strongly disagree	2.86% 4
TOTAL	140



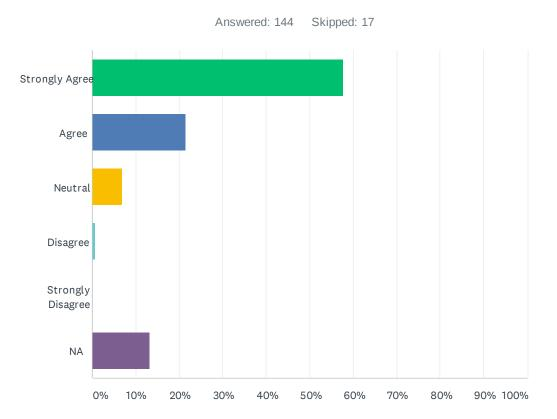
Q33 The building office staff is knowledgeable and helpful.

ANSWER CHOICES	RESPONSES	
Strongly Agree	74.83%	107
Agree	20.98%	30
Neutral	1.40%	2
Disagree	0.00%	0
Strongly Disagree	0.00%	0
NA	2.80%	4
TOTAL		143





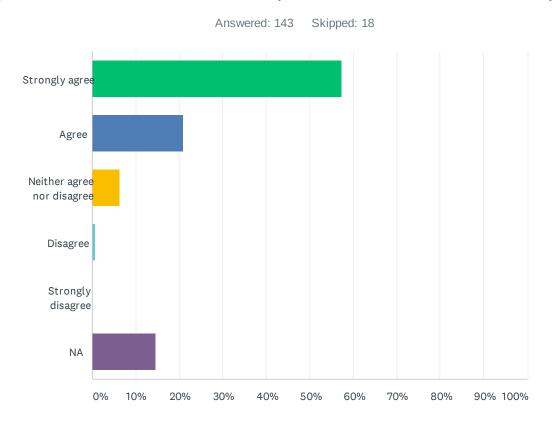
ANSWER CHOICES	RESPONSES
Strongly agree	78.47% 113
Agree	18.06% 26
Neither agree nor disagree	2.08% 3
Disagree	0.00% 0
Strongly disagree	0.00% 0
NA	1.39% 2
TOTAL	144



Q35 The district office staff is knowledgeable and helpful.

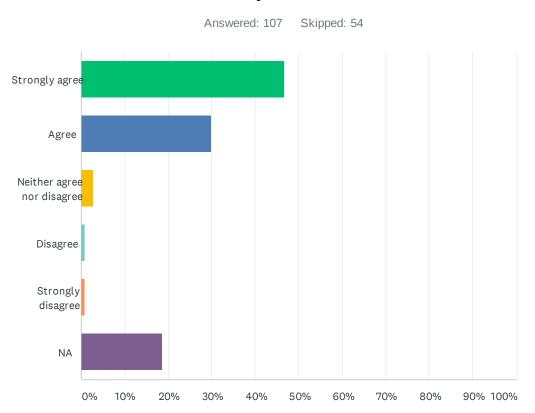
ANSWER CHOICES	RESPONSES	
Strongly Agree	57.64%	83
Agree	21.53%	31
Neutral	6.94%	10
Disagree	0.69%	1
Strongly Disagree	0.00%	0
NA	13.19%	19
TOTAL		144

Q36 The district office staff is polite and treats me with respect



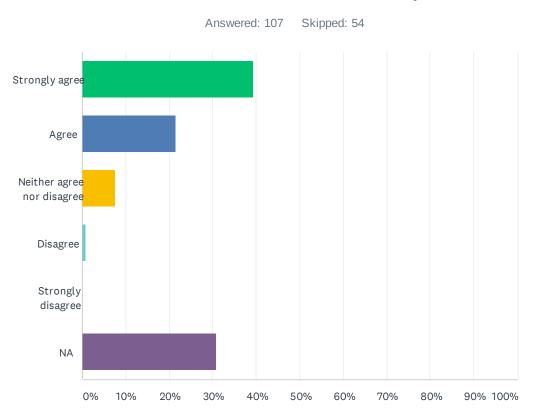
ANSWER CHOICES	RESPONSES
Strongly agree	57.34% 82
Agree	20.98% 30
Neither agree nor disagree	6.29% 9
Disagree	0.70% 1
Strongly disagree	0.00% 0
NA	14.69% 21
TOTAL	143

Q38 The Transportation Department provides timely pickup and drop off of my child



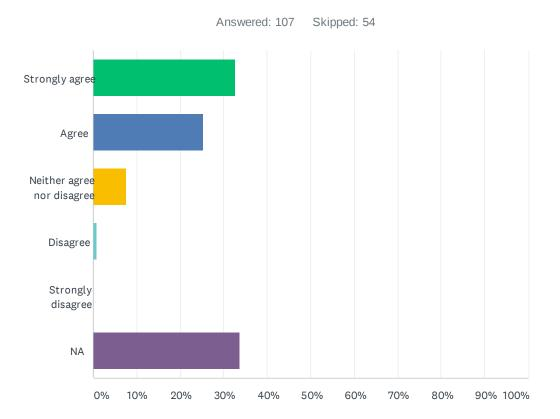
ANSWER CHOICES	RESPONSES	
Strongly agree	46.73%	50
Agree	29.91%	32
Neither agree nor disagree	2.80%	3
Disagree	0.93%	1
Strongly disagree	0.93%	1
NA	18.69%	20
TOTAL	1	L07

Q39 When I contact the transportation office, I am treated courteously and receive accurate information in a timely manner.



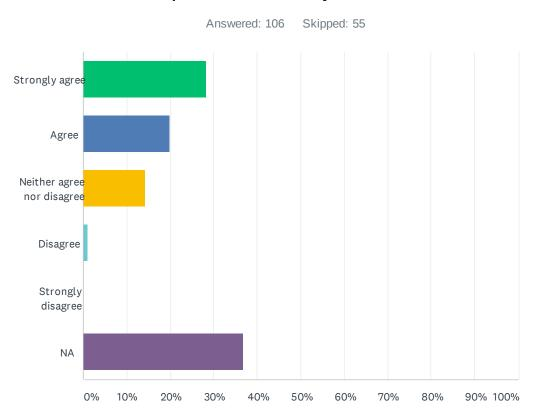
ANSWER CHOICES	RESPONSES
Strongly agree	39.25% 42
Agree	21.50% 23
Neither agree nor disagree	7.48% 8
Disagree	0.93% 1
Strongly disagree	0.00% 0
NA	30.84% 33
TOTAL	107

Q40 When I call the transportation office, my call is answered promptly.



ANSWER CHOICES	RESPONSES
Strongly agree	32.71% 35
Agree	25.23% 27
Neither agree nor disagree	7.48% 8
Disagree	0.93% 1
Strongly disagree	0.00% 0
NA	33.64% 36
TOTAL	107

Q41 If I email or leave a message for the transportation office, I receive a response in a timely manner.



ANSWER CHOICES	RESPONSES
Strongly agree	28.30% 30
Agree	19.81% 21
Neither agree nor disagree	14.15% 15
Disagree	0.94% 1
Strongly disagree	0.00%
NA	36.79% 39
TOTAL	106