Mundane Merit Badges

Using Color Schemes



Humor & Design

Artists, illustrators, and designers use their skills and senses of humor to create hilarious merit badges for everyday life situations.

These funny badges celebrate doing basic, mundane, or silly things that would not typically warrant a celebratory award.

WORK FROM HOME MERIT BADGES










germa CORRELL FOR EVERNOTE












Patches by WinksForDays







Some examples:

- Not fighting with your sibling
- Doing all your homework on time
- Cooking something on your own

Step 1: Decide on what basic or funny tasks you'd like to personally celebrate.


Think of at least 3 things.

They can be things you did (or didn't do) during your time at home or distance learning, or something from another time during the year.











Step 2: Pick a color scheme for each of your badge designs
OR
Pick a color scheme that will be consistent for ALL your badge designs.

Need some color inspiration?

Check out <u>colorhunt.co</u> for tons of color scheme ideas.

You can also use basic color schemes of primary (red/yellow/blue), secondary (orange/green/violet), warm colors (red/orange/yellow) or cool colors (green/blue/violet).



3. I created a merit badge design using my mundane task and the color scheme I picked. My example is a digital illustration made in Procreate on my iPad.

Here's an example:

- 1. I thought of a basic task I was excited about: finding Lysol wipes at the store.
- 2. I picked a color scheme from colorhunt.co. It's a complementary scheme, because orange and blue are opposites on the color wheel.



Step 3: Design your badges! Create at least 3 designs using your color scheme(s).

Some options for materials:

Marker/colored pencil

Digital illustration on a tablet

Make physical badges or ribbons

with paper, fabric, cardboard



What mundane merit badges will you create?

Photo by WinksForDays