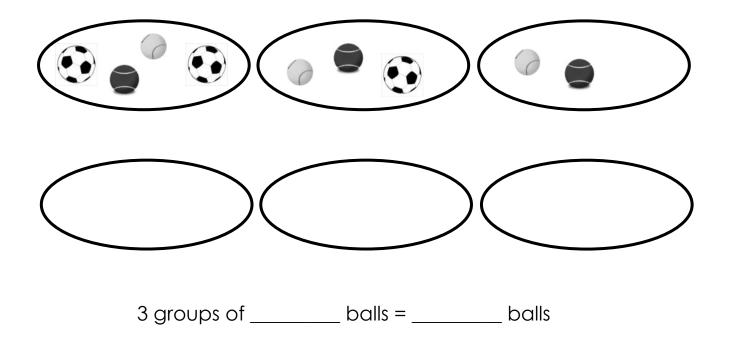
1. Circle groups of three cars.

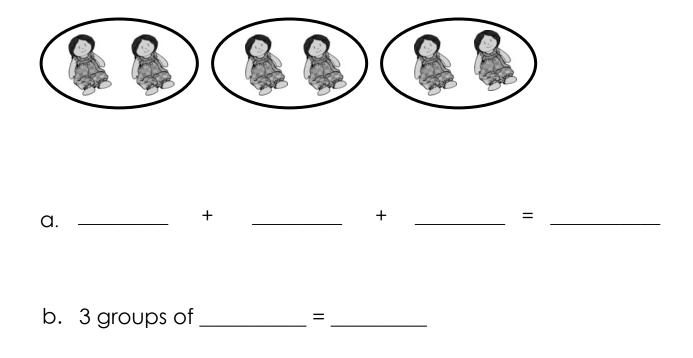


There are _____ groups of three cars.

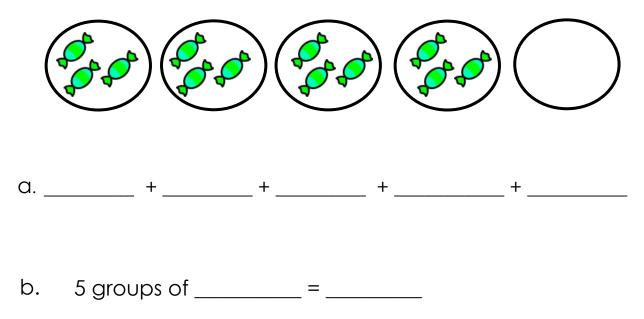
2. Redraw the balls to make each of the 3 groups have an equal number.



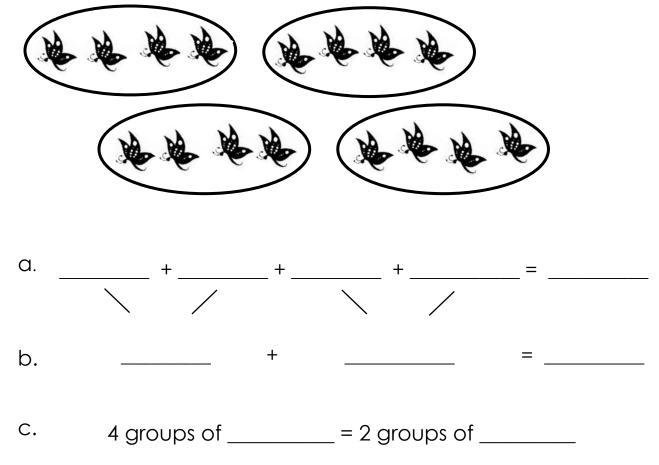
3. Write an addition sentence to show the number of objects in each group. Then find the total.



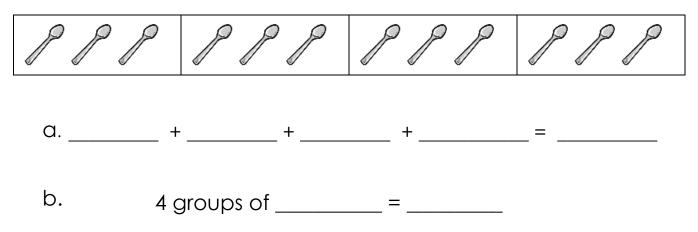
4. Show three more.



5. Write an addition sentence to match the picture. Then bundle to show a more efficient way to add.



6. Write a repeated addition sentence to find the total of each tape diagram.



Rubric

1	1 point for each correct group 1 point for correct fill in the blank	3 points
2	1 point for each correct group 1 point for correct fill in the blank	5 points
3a	1 point for addition sentence 1 point for correct sum	2 points
3b	1 point for correct groups 1 point for correct answer	2 points
4a	1 point drawing 1 point for correct sum	2 points
4b	1 point for correct groups 1 point for correct answer	2 points
5a	1 point for addition sentence 1 point for correct sum	2 points
5b	1 point bundle sentence 1 point correct sum	2 points
5c	1 point for correct groups 1 point for correct answer	2 points
6a	1 point for addition sentence 1 point for correct sum	2 points
6b	1 point for correct groups 1 point for correct answer	2 points
	Total Points	26 points