FOR KANAWHA COUNTY SCHOOLS

7TH Edition

Budget, Finance and Accounting

Kanawha County Schools 200 Elizabeth Street Charleston, West Virginia 25311

Table of Contents

Introduction

Chapter 1 Accounting System

Definition and Functions

Fiscal Control

Separate Accounting Entity

Audit of Financial Records

Retention of Financial Records

Responsibility

Chapter 2 Receipts

Collecting Receipts

Preparing Receipt Tickets

Posting Receipts

Documenting Receipts

Depositing Receipts

Safeguarding Receipts

Chapter 3 Disbursements

Authorized Expenditures

Preparing Checks

Posting Disbursements

Documenting Disbursements

Safeguarding Checks

Unlawful Expenditures

Chapter 4 Purchasing

Authorization

Purchase Order System

Preparing Purchase Orders

Blanket School Purchase Order

Purchase Order Log

Purchase Requirements and Restrictions

Chapter 5 Banking and Investments

Bank Accounts

Interest

Reconciliation of Bank Statements

Investment Control Register

Cash Transfers

Outstanding Checks

Checks Returned for Insufficient Funds

Petty Cash

Chapter 6 Faculty Senate

Faculty Senate Allocation

Authorized Expenditures

Annual Budget

Transfer of Faculty Senate Allocations

Vending Machine Profit Allocation

Chapter 7 Forms, Reports and Reconciliations

General Fund Cash Reconciliation Form

Monthly Financial Statement

Annual Financial Statement

General Journal Entries

Teachers Cash Receipt Summary Form

Fund Raiser Profit/(Loss) Statement

Ticket Reconciliation Form

Vending Machine Inventory Reconciliation Form

Individual School Comprehensive Budget Summary Form

Chapter 8 Miscellaneous

Business License

West Virginia Consumer Sales Tax

Payments of Wages to Employees

Payments to Game Officials

Payments to Independent Contractors

IRS Form 1099

Disposition of Property

Loans

School Support Organizations

Discontinued Operations

Appendices

A Individual School Financial Review Checklist

B Forms

General Fund Cash Reconciliation
Ticket Reconciliation
Individual School Faculty Senate Budget Summary
Vending Machine Inventory Reconciliation
Individual School Comprehensive Budget Summary
Fund Raiser Profit/(Loss) Statement
Fund Raiser Inventory Reconciliation
Game Officials Payment Approval
Investment Control Register
Petty Cash Register
Teachers Cash Receipt Summary

C Instructions for Completing Forms and Reports

General Fund Cash Reconciliation
Ticket Reconciliation
Individual School Faculty Senate Budget Summary
Vending Machine Inventory Reconciliation
Individual School Comprehensive Budget Summary

Introduction

The purpose of this manual is to describe the minimum system of accounting practices and procedures that is to be followed by all schools under the authority of Kanawha Board of Education. This manual is supplemental to the Accounting Procedures Manual for the Public Schools in the State of West Virginia. This manual supersedes the one entitled Manual of Financial Records for Kanawha County Schools – Seventh Edition. This manual is an integral part of Kanawha County Board of Education Policy and Administrative Regulation D12.

County boards of education, subject to the provisions of statute and the rules and regulations of the State Board of Education, have the authority and responsibility to require that records be kept of all receipts and disbursements of all funds collected or received by any principal, teacher, student, or other person connected with the school, to audit such funds, and to conserve such funds. All such funds so collected shall be deemed quasi-public moneys, and shall be expended for the benefit of the students of the school.

Accountability over school money, which is deemed quasi-public money, is imperative. The Manual of Financial Records for Kanawha County Schools - Seventh Edition is designed to facilitate accountability over school money. Proper use of this manual will assist the school principal to achieve the following for his or her school:

- Compliance with Policy Regulation 1224.1 of the West Virginia Board of Education.
- Compliance with accreditation standards 2.2.3 and 2.2.4 of the West Virginia Board of Education.
- Compliance with Policy Regulation D12 of the Kanawha County Board of Education.
- Maintain fiscal control over the school.
- Properly record, summarize and report the financial transactions of the school.
- Protect the integrity of the financial records of the school.

This manual is subject to future revisions, in whole or in part, by the Kanawha County Board of Education.

Chapter 1

Accounting System

Definition and Functions

An accounting system is comprised of the forms, records, procedures and controls used to process financial date and produce reliable reports. An accounting system includes three basic functions:

- 1. The recording of transactions
- 2.
- 3. The summarizing of transactions
- 4. The reporting and interpreting of summary information

Fiscal Control

Fiscal control is a plan of organization designed t safeguard assets, check the reliability of accounting records, promote operational efficiency and encourage adherence to prescribed policies.

Good fiscal control is a key factor in the effective management of the school.

Good fiscal control includes the following characteristics:

- A plan of organization that provides appropriate segregation of duties.
- 2. A system of authorization and record procedures adequate to provide reasonable accounting control over assets, liabilities, revenues, and expenses.
- 3. Sound practices to be followed in the performance of duties.
- 4. Personnel of a quality commensurate with responsibilities.

A fiscal control checklist is a series of questions designed to identify weaknesses in the administrative and accounting controls of the school. The *Kanawha County Schools Individual School Financial Review Checklist* is a fiscal control checklist that is worded so that "No" answers suggest undesirable practices relative to achieving good internal control. This checklist is located in Appendix A of this manual, and must be completed by the principal of each school on an annual basis.

Separate Accounting Entity

Each school is considered to be a separate and distinct financial accounting entity. As such, a complete set of accounting records must be maintained for each school in which is recorded all financial activities of the school.

Only financial activities of the school are to be recorded in the school's accounting records. Personal transactions of the staff or other outside sources, such as coffee or flower fund collections are not to be recorded in the school's accounting records.

Schools are not legal entities and school personnel, including principals, do not have the statutory authority to enter into contracts or obligate money belonging to a county board of education.

All money located in the depository accounts of the school must be owned and controlled by the school. The personal money of outside sources must not be intermingled with money that belongs to the school.

Fund Accounting

A fund is a separate grouping of receipts and disbursements for specific activities.

The school is permitted to have a General Fund. The General Fund is used to account for the general operations of the school. All financial activities of the school must be recorded in the General Fund.

The following accounting records must be maintained for the General Fund:

- Receipts Journal
- Disbursements Journal
- Pre-numbered Receipt Tickets
- Pre- numbered Checks
- Bank Deposit Slips
- Cash Reconciliation Forms
- Investment Control Registers
- School Purchase Orders
- Purchase Order Log
- Monthly Financial Statements
- Annual Financial Statements

The General Fund is divided into activity accounts that serve to classify receipts and expenditures by type. For example, the school's General Fund might consist of the following activity accounts:

Office To account for the general activity of the school
Clubs To account for the activity of student organizations
Faculty Senate – Teachers To account for the \$100 portion of faculty senate funds

allocated to each teacher

Faculty Senate – School To account for the \$100 portion of faculty senate funds allocated

to each teacher

Athletics To account for the activity of student athletics

Each General Fund activity account could consist of several sub-accounts to more specifically classify receipts and expenditures. A sub-account is defined as a group or particular activity with a claim against the assets of the school without regard to the specific asset (checking, savings, certificate of deposit (CD), etc.) For example, the Clubs activity account might be divided into the following sub-accounts:

Chemistry Club

French Club

Honor Society

To account for activity of the French Club

To account for activity of the French Club

To account for activity of the Honor Society

General Fund activity must be recorded utilizing the General Fund and Purchase Order Log software designed for Kanawha County Schools. Documentation manuals for this software may be obtained from the Information Systems Department.

Audit of Financial Records

The financial records of the school will be audited on an annual basis.

Criteria for an adverse opinion in the annual School Audit Report include the following findings:

- Fraud in the financial management of the school
- Gross negligence (i.e. acting or omitting to act in a situation where there is a duty to act, not
 inadvertently, but willfully and intentionally with a conscious indifference to consequences) in
 the financial management of the school that results in the reprimand, suspension or termination
 of the guilty school employee
- Negligence due to a negative net balance on an Annual Financial Statement
- Negligence due to incomplete and/or unauditable financial records that result from a lack of fiscal control
- Negligence due to the non-implementation of audit recommendations

Retention of Financial Records

All school accounting records are considered property of the Kanawha County Board of Education. All financial records must be retained at the school for a period of five years. Annual financial statements, audit reports and responses to audit reports must be retained at the school permanently. The process of disposing of any financial records must be supervised by the principal to ensure complete destruction.

Responsibility

The principal is responsible for the financial management of the school. The principal must ensure that all accounting records are maintained accurately and that all financial reports are submitted timely to the Kanawha County Board of Education.

Chapter 2

Receipts

Collecting Receipts

All receipts collected by individuals for the school must be submitted daily to the school office.

All checks submitted to the school must be made payable to the school. Checks that are made payable to individuals and are subsequently endorsed payable to the school should not be accepted.

The total amount of money delivered to the school office must be reconciled to the detailed records that support the receipts.

Certain types of receipts will require the school to maintain detailed records for each student (i.e. - patrol trip collections, yearbook sales, etc.).

Preparing Receipt Tickets

Receipt tickets must be prepared for all receipts. Receipt tickets must be prepared at the time that the monies are received – not at the end of the day, or when a deposit is being prepared.

Each receipt ticket must contain the following information:

- The date of the receipt
- A pre-printed number
- The name of the remitter
- The amount of the receipt
- The form of payment (cash/check)
- A brief description of the receipt
- The name of the deliverer
- The signature of the preparer

Every receipt ticket must contain a valid signature. The use of electronic signatures is acceptable if the signature is password protected. Signature stamps or preprinted signatures are not allowed for use by the school.

Receipt tickets must be pre-numbered and must be issued in numerical order.

Receipt tickets must be prepared in duplicate. Original receipt tickets must be given to the actual sources that remit money to the school. Duplicate receipt tickets must remain in the receipt ticket book in numerical order to support all receipts of the school.

Receipt tickets must identify the actual sources of receipts. Actual sources who remit money to the school may not necessarily be the same individuals who deliver money to the school office.

The remitter and the deliverer must be distinguished and listed separately on each receipt ticket.

To explain this further, assume that Scientific Research Co. donates \$500.00 to the Chemistry Club of the school. Bill Poe, sponsor of the Chemistry Club, accepts the check on behalf of the school. Bill Poe delivers the check to the school office. Scientific Research Co. is listed on the receipt ticket as the remitter. The name of the Chemistry Club sponsor, Bill Poe, is shown on the receipt ticket as the deliverer as illustrated below:

Central High School	DATE	11/29/XX		22730
RECEIVED FROM	Scientific Research C	Co		
Five Hundred		Dollar	s \$ 500.00	
FOR Donation to Che	emistry Club			
MONEY DELIVERED B	BY <u>Bill Poe</u>			
AMOUNT OF ACCOU	NT \$			
AMOUNT PAID	\$			
BALANCE DUE	\$		PREPARED BY (Signature Required)
CASH CHEC	ск 🗹 м.о. 🗆]		

Occasionally, the remitter and the deliverer will be the same individual. In these instances, the individual must be listed as the remitter and as the deliverer on the receipt ticket.

The deliverer must be identified as "Mail Carrier" on the receipt ticket when the school receives money through the mail.

Receipt tickets must be prepared for interest earned on the depository accounts of the school.

Receipt tickets must be prepared for re-deposits of insufficient funds checks. In these instances, the description on the receipt ticket should include the phrase "re-deposit of NSF check – refer to receipt ticket number (insert original receipt ticket number)". A separate deposit slip is not necessary for redeposits of non-sufficient funds checks as long as the re-deposited check is clearly identified on the deposit slip. For more information on how to account for insufficient funds checks, please refer to Chapter 5 of this manual.

Receipt tickets are not prepared for the electronic transfer of funds between the depository accounts of the school. For more information about how to record transfers of funds and investments, please refer to Chapter 5 of this manual.

The work "Void" must be written on the face of all receipt tickets not issued due to preparation errors. The original and all duplicate copies of voided receipt tickets must be retained.

Posting Receipts

Receipt tickets must be posted daily to the receipts journal using the General Fund software for Kanawha County Schools. Bookkeeping errors are frequently the result of not posting receipt transactions promptly to the journal.

Receipt tickets must be posted to the journal in numerical order.

Receipt entries are posted to the journal from information listed on receipt tickets.

Receipt tickets must be posted individually to the journal.

Receipts must be classified to activity accounts in the journal based upon the nature of each receipt. Proper account classification may require that a receipt be posted to more than one activity account in the journal. The account classification breakdown must equal the total receipt amount.

Documentation manuals with instructions for posting receipts using Kanawha County Schools General Fund software may be obtained from the Information Systems Department.

Documenting Receipts

Cash is sometimes received from a group for a specific activity. In these instances, the group is listed as the remitter on the receipt ticket. For example, if a group of 25 fifth grade students had each paid \$10.00 to take a field trip, then one receipt ticket would be issued with "Fifth Grade Students" listed as the remitter for \$250.00. This eliminates the need to issue separate receipt tickets to individual students. Receipt tickets can only be issued to a group when the cash receipts are for the same purpose, are posted only to one activity account, and are remitted to the school office at the same time.

Receipt tickets issued to a group rather than to an individual remitter must be supported by detailed documentation. Examples of detailed documentation to support receipt tickets include:

- Teachers Cash Receipt Summary Form
- Fund Raiser Profit/(Loss) Statement
- Ticket Reconciliation Form

Detailed instructions on how to complete each of these forms is included in Chapter 7 of this manual.

Depositing Receipts

All receipts that accumulate to \$500.00 or more must be deposited daily. Receipts that accumulate to less than \$500.00 must be deposited at least weekly and preferably more often. The risk of lost or stolen money is reduced by making frequent bank deposits.

All receipts must be deposited intact. Monies comprising entire receipt tickets or portions of receipt tickets should not be withheld from bank deposits when the deposits are prepared.

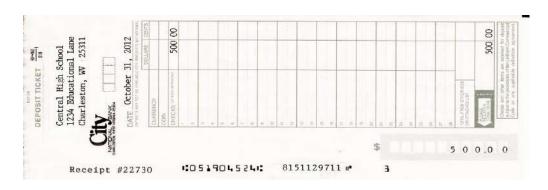
Deposit slips must be prepared for all bank deposits.

Deposit slips must be prepared in duplicate. Original deposit slips must be submitted to the bank at the time of each deposit. Duplicate deposit slips must be retained to support all bank deposits made by the school.

Each deposit slip must contain the following information:

- 1. The name of the school
- 2. The bank account number
- 3. The date of the deposit
- 4. The receipt ticket numbers comprising the deposit
- 5. A list of the individual checks included in the deposit
- 6. The total amount of cash included in the deposit
- 7. The total amount of the deposit

An example of a properly completed deposit slip is shown below:





When preparing the bank deposit, the receipt tickets for the period (in consecutive order) should be added and the total noted in pencil on the last receipt ticket. The monies comprising the deposit should then be counted and listed on the deposit slip. The total of the receipt tickets should equal the total on the bank deposit slip. If there are differences, they should be resolved at this time to reduce the possibility of errors in preparing bank deposits.

A restrictive endorsement must be stamped on the back of all checks received by the school. This restrictive endorsement must include the following information:

- 1. The words "For Deposit Only"
- 2. The name of the school
- 3. The name of the fund (i.e. General Fund)
- 4. The ban account number

The bank verification of the deposit must be retained and attached to the school's copy of the deposit slip.

Personal checks are prohibited to be cashed from the un-deposited receipts of the school. The risks of cash shortages and bank deposit errors increase if the school cashes the person checks of outside sources.

Safeguarding Receipts

All un-deposited receipts of the school must be safeguarded against theft, casualty loss, and unauthorized use. Un-deposited receipts must be placed in safekeeping and be accessible only by authorized personnel.

Chapter 3

Disbursements

Authorized Expenditures

All moneys received by a school are considered quasi-public funds and are to be expended for the benefit of the students at the school.

Expenditures of school money for private purposes are not permitted. Items for which quasi-public funds shall not be expended include flowers, gifts, banquets, or service awards for school employees and/or members of the general public. The purchase of flowers with General Fund monies is permitted in connection with the death or hospitalization of a student at the school.

Schools and school clubs may not make contributions to charitable or private non-profit organizations unless a fundraiser is conducted specifically for that purpose. In these instances, the fundraiser purpose must be clearly stated when the fundraiser is conducted, and a separate activity account must be established in the General Fund to account for the fundraiser.

The expenditure of General Fund money for food and drink is strictly limited to those items consumed during student-focused activities that involve the direct participation of the students of the school. The school is not allowed to use General Fund money to purchase food and drink items for the exclusive consumption by the public and /or employees of the Kanawha County Board of Education including members of the school staff. The school is permitted to reimburse the meal expenses of school staff members who travel for approved school related business. Kanawha County Board of Education Policies and Administrative Regulations Series: G47 contains more information regarding the reimbursement of travel expenses to employees.

W. Va. Code §18-5-13 allows schools to expend money for student, parent, teacher and community recognition programs using monies generated through a fund-raiser or donation-soliciting activity. Prior to commencing the activity, the school must publicize that the activity will be for this purpose and must designate the monies generated for this purpose. Any money generated must be accounted for in a separate activity account in the General Fund and not co-mingled with other school monies.

Preparing Checks

All disbursements must be made by check. The only exception is for petty cash expenditures. Petty cash procedures are explained in Chapter 5 of this manual.

Each check must contain the following information:

- The date of the disbursement
- A pre-printed number
- The pre-printed name of the school
- The pre-printed name of the fund (i.e. General Fund)
- The pre-printed words "Void After Six Months"
- The pre-printed bank account number
- The name of the payee
- The amount of the disbursement
- The manual signature of the principal
- An additional signature of an individual designated by the principal

Checks must be made payable to the individual or vendor to whom the payment is being made, not to another party that is subsequently making payment on behalf of the school.

Two signatures are required on every check issued by the school. Both signatures cannot be by the same individual. One of the required signatures must be either that of the school principal or other individual(s) officially designated to act in the place of the principal in his/her continued absence. The second signature is to be that of an individual designated by the principal.

The signing of blank checks is prohibited. The signing of blank checks increases the risk of the unauthorized use of money that belongs to the school.

The principal must know the checking account balance before signing checks. The signing of checks without the knowledge of the checking account balance increases the risk of bank overdrafts.

Checks are not permitted to be made payable to "Cash". A check must be made payable to the principal if cash is needed by the school. All checks written to the principal must be supported by detailed documentation.

Checks stubs must be filled out completely and kept up to date at all times. If computer checks are used rather than the traditional checkbook format, then duplicate copies or stubs or the computer checks must be retained and filed in numerical order.

The word "Void" must be written on the face of all checks not issued due to preparation errors. All voided checks must be retained and not discarded. Voided checks should be attached to the check stub or to the duplicate copy of the check if computer checks are used. All voided checks must be entered in the disbursements journal with the description listed as "Void" and the amount listed as zero.

Cancelled checks (checks returned paid with the monthly bank statement) must be retained by the school. If a checkbook format is used, cancelled checks should be taped to the check stub in the checkbook after the bank statement is reconciled at the end of the month. If a computer check format is used, cancelled checks should be attached to the duplicate copy or stub of the computer check. If check images rather than actual cancelled checks are returned with the bank statement, an image of both sides of the check is required. If the check images cannot be easily attached to check stubs, the check stubs must be marked with the word "cancelled" and the bank statement date that the check was paid. This can be done through the use of a date and phrase rubber stamp. The check images must be retained by the school and filed with the bank statement.

Posting Disbursements

Checks must be posted daily to the disbursements journal using the General Fund software for Kanawha County Schools. Bookkeeping errors are frequently the result of not posting disbursement transactions promptly to the journal.

Checks must be posted to the journal in numerical order.

Checks must be posted individually to the journal.

Disbursements must be classified to activity accounts in the journal. Proper classification is based upon the nature of each disbursement. Proper account classification may require that a disbursement be posted to more than one account in the journal. The account classification breakdown must equal the total disbursement amount.

Documentation manuals with instructions for posting disbursements using Kanawha County Schools General Fund software may be obtained from the Information Systems Department.

Documenting Disbursements

All disbursement must be supported by detailed documentation. Detailed documentation consists of an invoice or receipt provided by the vendor. Detailed documentation must include the following:

- The name of the vendor or person providing the goods or services
- A detailed description of the goods or services provided
- The quantity and unit cost of each item or service provided
- The date that the goods or services were provided
- The total amount due
- The initials of the principal indication approval for payment
- The date of the check that was issued to pay the invoice
- The total amount of the check that was issued to pay the invoice
- The initials of a school staff member indication that the invoice was verified for clerical and mathematical accuracy
- The signature or initials of a school staff member indication that the school received the goods or services

All invoices must be approved for payment in writing by the principal.

All invoices must be verified for clerical and mathematical accuracy. Clerical and mathematical errors found during the verification process must be resolved with the vendor(s).

Occasionally vendors offer cash discounts to customers who pay invoices within a specified period of time. The school must take advantage of all cash discounts. Lost cash discounts represent an additional cost to operate the school.

Invoices must be paid in full and not by partial payments. Partial payments increase the risk of making duplicate payments.

Detailed invoices must support payments made to vendors from monthly statements. Payments must not be made solely from monthly statements.

All invoices must be cancelled at the time of payment. Effective cancellation is achieved by writing the check number, the check date, and the check amount on the face of each paid invoice. Invoice cancellation reduces the risk of making duplicate payments.

A convenient way to include all required information on the face of each paid invoice is to use a cancellation stamp with the following imprint:

Check Number	
Check Date	
Check Amount	
Verified By	
Received By	
Approved By	

Paid invoices must be filed in check number order in monthly paid invoice files.

Safeguarding Checks

All checks must be safeguarded against theft, casualty loss, and unauthorized use. Checks must be placed in safekeeping and be accessible only by authorized personnel.

Unlawful Expenditures

All schools under the authority of the Kanawha County Board of Education are subject to West Virginia Code §11-8-26 which provides in part as follows:

"...a local fiscal body shall not expend any money or incur obligations:

- 1. In a unauthorized manner:
- 2. For an unauthorized purpose;
- 3. In excess of the amount allocated to the fund in the levy order;
- 4. In excess of the funds available for current expense."

All schools under the authority of the Kanawha County Board of Education are subject to West Virginia Code §11-8-29 which provides in part as follows:

"A person who in his official capacity negligently participates in the violations of section twenty-six (§11-8-26) of this article shall be personally liable, jointly and severally, for the amount illegally expended."

All schools under the authority of the Kanawha County Board of Education are subject to West Virginia Code §11-8-31 which provides in part as follows:

"A person who in his official capacity willfully violates the provisions for the article shall be guilty of a misdemeanor and, upon conviction, shall be fined not more than five hundred dollars, or confined in jail not more than one year, or both. Upon conviction he shall also forfeit his office."

The phrase "this article" refers to Article 11 of the West Virginia Code and thereby includes West Virginia code §11-8-26, West Virginia Code §11-8-31.

Chapter 4

Purchasing

Authorization

All purchases made by the school must be approved in writing by the principal.

The school will not be responsible for purchases that are made without proper authorization. School staff members who make purchases on behalf of the school without proper authorization by the principal will be held personally responsible for the purchases.

Purchase Order System

The primary objectives of school purchasing are as follows:

- 1. Obtain the maximum educational value for each school dollar spent
- 2. Maintain a system of internal control over all purchases made by the school

A School Purchase Order is a purchasing document that requisitions supplies, equipment and/or services directly from a specific vendor at predetermined quantities and costs. The School Purchase Order documents the approval of the principal for a purchase to be made on behalf of the school.

A purchase order system is to be maintained at each school whereby all purchases of materials, equipment, supplies and services are made through a pre-numbered purchase order approved in writing by the principal or designee before the purchase is made. The purchase orders must be posted in numerical sequence to a Purchase Order Log.

The purpose for maintaining a purchase order system at each school is to provide the principal with a means of maintaining control over purchases to ensure that funds are available before the purchase is made, and that unauthorized purchases are not made.

Preparing Purchase Orders

Purchase orders must be prepared using the Purchase Order software for Kanawha County Schools. This software generates and prints pre-numbered purchase orders and also interfaces with the General Fund software to produce the Purchase Order log.

The original copy of the purchase order should be issued to the vendor. The duplicate copy of the purchase order must be retained by the school, and filed in numerical order in a purchase order file.

Purchase orders must be prepared prior to the actual purchase being made. The only exception is for reimbursements from Faculty Senate funds to school staff members who have expended their personal funds on behalf of the school. Reimbursements such as these are subject to the approval of the principal and should be held to a minimum.

All purchase orders must be approved in writing by the principal or his/her designee. Approval can only be made when sufficient funds are available to make the purchase.

Descriptions and prices of items and services to be purchased must be as specific as possible to eliminate any confusion with the vendor. In some instances, when it is not possible to exactly specify the item or price, limitations should be used. For example, if a teacher wants to purchase items to prepare a new bulletin board display, but he/she does not now specifically what items will be purchased prior to visiting the vendor's store, the purchase order could be prepared as follows:

Qty	Description	Price	Total
1	Bulletin board materials for Ms. Smith's	\$35.00	\$35.00
	classroom not to exceed \$35.00		

This type of description, although not specific to each item, limits Ms. Smith and the vendor to a purchase not exceeding \$35.00 and only for bulletin board materials. These limitations help the principal to maintain control over purchases.

Blanket School Purchase Order

A Blanket School Purchase Order is a purchasing document that requisitions items and/or services directly from an outside vendor for a specific period of time at estimated prices. Blanket school purchase orders eliminate the need to prepare individual school purchase orders for consistent and repetitive purchases from the same vendor on a regular basis.

Blanket school purchase orders must only be issued to outside vendors who deliver items to the school on a regular week-to-week or month-to-month basis.

The description on blanket school purchase orders must include an estimate of the total amount of purchases for the school year, and the contract conditions of the blanket school purchase order. The contract conditions of a blanket school purchase order must specify that the purchase order becomes void whenever the stated maximum limit is reached or at the end of the school year. If the maximum limit of a blanket school purchase is reached during the school year, then a new blanket school purchase order must be prepared for any remaining purchase from the vendor for the year.

Purchase Order Log

A Purchase Order Log must be maintained to account for all school purchase orders issued during the school year. The Purchase Order Log must contain the following information:

- School Name
- School Year
- Purchase Order Date
- Vendor
- Purchase Order Number
- Purchase Order Amount
- General Fund Activity Account
- Date Paid
- Check Number
- Check Amount
- Void Date (if applicable)

School purchase orders are automatically posted to the Purchase Order Log when they are prepared using the Kanawha County Schools Purchase Order software. The Purchase Order Log must be printed and reviewed on a regular basis. A complete printed Purchase Order Log for the school year must be maintained in the financial records of the school.

Purchase Requirements and Restrictions

No purchases may be made from a fund or activity account in excess of the funds currently available in that fund or activity account.

Purchases may not be made which will obligate the funds of a subsequent year.

The school is permitted to make purchases only from outside vendors that have been approved by the Kanawha County Schools Purchasing Department. These vendors have completed the vendor registration requirements with the Purchasing Department, and are included on the WVEIS vendor list.

The school is to make purchases in consideration of cost, quality, and service. All reputable outside vendors must be considered for the business of the school.

Any individual or organization that makes an unauthorized purchase on behalf of the school may incur a personal obligation to the outside vendor.

No person is permitted to solicit or accept personal gratuities, favors, or anything of a monetary value as a result of purchases made by the school.

The school is not permitted to purchase supplies, equipment and/or services from any employee of or any member of the Kanawha County Board of Education.

School personnel and all other individuals are prohibited to purchase items and/or services for personal use through the school or by the use of the school name.

The school is not allowed to have any type of credit card in the name of the school with which to make purchases from various outside vendors. Some vendors require that the school be assigned an account number or account card that identifies the school's account with that particular vendor. In these instances, the account card must be issued only to the principal.

The schools must utilize any existing county or state purchasing contracts when making purchases from the General Fund.

Purchases for \$1,000.00 or more are subject to a competitive bidding process before authorization by the principal. The bidding process consists of obtaining bids (or prices) from at least three competitive vendors to ensure that the best price is obtained for the school. A file of all bid documentation must be maintained in the school's records. If a purchase for \$1,000.00 or more is made utilizing a current count or state purchasing contract price, then the contract number should be noted on the School Purchase Order. In these instances, it is not necessary for the school to obtain three competitive bids.

The school is to plan purchases so that the scheduled delivery date coincides with the date the items and/or services are needed.

All items and/or services must be counted and inspected upon delivery to the school.

A cash refund or credit memo must be received from an outside vendor for items returned to that vendor by the school.

Chapter 5

Banking and Investments

Bank Accounts

Every bank account must contain the name of the school, the name of the fund, and the school's Federal Employer Identification number (FEIN).

Bank signature cards for individuals that have signature authority on local bank accounts must be maintained current at all times. The principal must have signature authority for every account in which schools funds are deposited. In addition, the chief school business official of the county must also have signature authority on all accounts. This will ensure that the school has access to school funds in circumstances in which the principal and his/her designee, if applicable, are absent unexpectedly or for an extended period of time. The use of signature stamps to sign school checks is not acceptable.

The school is permitted to have the following types of bank accounts:

- 1. Checking account
- 2. Savings account
- 3. Certificate(s) of Deposit

The school is permitted to have only one checking account. All checks must have the following information pre-printed on them:

- the name of the school
- the fund
- the school address
- the check number
- the bank account number.
- the words "Void After Six Months"
- two blank spaces for signatures.

The total of all bank accounts should be equal to the total of all activity sub-accounts

All bank accounts must be interest bearing.

Interest

Receipt tickets must be prepared to record the receipt of all interest to the bank accounts.

In most instances it is not possible to prepare the receipt ticket for interest within the same month that the interest was earned because of the time lag in receiving the bank statement that lists the interest amount. The receipt ticket should be prepared as soon as the bank statement is received and the interest amount is known. The receipt ticket must be dated on the day that it is written and not back dated to the previous month. Receipt tickets must be issued in numerical sequence. The practice of leaving a receipt ticket blank to record interest in the previous month is strictly forbidden.

Reconciliation of Bank Statements

The General Fund records must be reconciled to the corresponding bank statement(s) each month using the General Fund Cash Reconciliation form. The reconciliation should be prepared as soon as possible after the Bank statement(s) are received. The General Fund Cash Reconciliation form must be signed by the preparer and presented to the principal for review. The principal must review the General Fund Cash Reconciliation from and corresponding bank statement(s) for accuracy and any possible irregularities. The principal must sign the General Fund Cash Reconciliation form to indicate his/her review. Any differences between the bank statement(s) and the General Fund records must be resolved prior to issuing the Individual School's Monthly Financial Statement. Detailed instructions on how to complete the General Fund Cash Reconciliation form are included in Chapter 7 and Appendix C of this manual. A blank copy of the General Fund Cash Reconciliation form is located in Appendix B of this manual.

Investment Control Register

A separate investment control register must be used to maintain control over each savings account and certificate of deposit. The Investment Control Register must be reconciled to the bank statement for the corresponding investment in a timely manner. A blank coy of the Investment Control Register is located in Appendix B of this manual.

KANAWHA COUNTY SCHOOLS INVESTMENT CONTROL REGISTER

Account		Bank		
Name	Acme Elementary School Savings	Name	Central Bank	
Account			School	
Number	02112-1	Year	20XX-20XX	

			Interest	Service			
Date	Description	Approval	Earned	Charges	Deposits	Withdrawls	Balance
9/1/XX	Balance Brought Forward						\$5,833.34
	Transfer from Checking						
9/17/XX	Account	(Signature)			\$1,300.00		\$7,133.34
9/30/XX	Interest Earned		\$37.36				\$7,170.70
	Transfer from Checking						
10/10/XX	Account	(Signature)			\$500.00		\$7,670.70
10/24/XX	Transfer to Checking Account	(Signature)				\$600.00	\$7,070.70
10/31/XX	Interest Earned		\$40.84				\$7,111.54

Cash Transfers

Transfers of cash between the General Fund checking account and General Fund investment accounts must be recorded in the General Fund software, as well as in the Investment Control Register(s). The method of recording the cash transfer in the General Fund software differs depending on how the transfer of money occurs.

If the transfer of money to/from the General Fund checking account to/from an investment account is done electronically by the bank, then the transfer is recorded by using the Cash Transfer menu option in the General Fund software, no other entries are required.

If the transfer of money from the General Fund checking account to an investment account is done by issuing a General Fund check, then the transfer is recorded by performing the following steps:

- 1. Post the check to the General Fund software through the Manual/Void check or Computer Check menu option to record the disbursement of funds from the checking account.
- 2. Prepare a General Fund receipt ticket for the check and post the receipt ticket to the General Fund software through the Receipt Entry menu option to record the receipt of money to the investment account. Deposit the check into the investment account.

If the transfer of money from an investment account to the General Fund checking account is done by receiving a check from the bank, then the transfer is recorded by performing the following steps:

- 1. Prepare a General Fund receipt ticket for the check and post the receipt ticket to the General Fund software through the Receipt Entry menu option to record the receipt of funds to the checking account. Include the check in the next bank deposit for the checking account.
- 2. Post a corresponding journal entry in the General Fund software through the Manual/Void Check or Computer Check menu option to record the corresponding disbursement of funds from the investment account.

Outstanding Checks

Outstanding checks that become more than six months old must be written off.

It is sometimes necessary to write off a check that has been lost and replace it with a new check. In these instances, it is prudent to first place a stop payment order on the original check with the bank. Issue the replacement check only after the stop payment order is in effect at the bank.

The proper procedure for writing off a check is to post a journal entry in the General Fund software through the Manual/Void Check or Computer Check menu. The journal entry is recorded as a *negative* disbursement amount. This reduces the total disbursements for the year and therefore does not overstate total disbursements on the Individual School's Annual Financial Report. If a replacement check is necessary it should be issued in the normal manner.

A notation that the check has been written off should be made on the supporting invoice/documentation. Replacement checks can be documented through copies of supporting documentation for the original check and a notation explaining the situation.

A check is no longer listed as outstanding on the General Fund Cash Reconciliation Form after it has been written off in the General Journal.

Checks Returned for Insufficient Funds

Occasionally checks received by the school from individuals for various school activities are returned by the bank for insufficient funds. The following procedures should be followed to properly record the returned check and the subsequent re-deposit of the funds:


- 1. Post a journal entry in the General Fund software through the Adjustment Entry menu to record the returned check. The journal entry should be posted as a *negative* adjustment entry dated on the day that the school received the notice from the bank.
- 2. If there is a ban charge associated with the returned check, post a journal entry for the charge amount in the General Fund software through the Adjustment Entry menu to record the bank charge. The journal entry should be posted as a *negative* adjustment entry dated on the day the school received the notice from the bank.
- 3. Contact the remitter of the check to attempt to collect the funds and/or ascertain if the check can be re-deposited. When the funds are collected or the check is re-deposited, prepare a new receipt ticket for the check amount and the bank charge (if any). Note on the receipt ticket that the receipt is for a returned check. Identify the re-deposited amount separately on the bank deposit slip.

Every bank account in which school funds are deposited must be insured or the bank must provide adequate bond to cover the maximum amount that may be deposited at any one time.

The Federal Deposit Insurance Corporation (FDIC) is an independent agency of the United States government that protects the money depositors place in banks. FDIC insurance is backed by the full faith and credit of the United States government. Since the FDIC was established in 1933, no depositor has ever lost a single penny of FDIC-insured money.

<u>FDIC insurance covers all deposit accounts, including checking and savings accounts, money market deposit accounts and certificates of deposit.</u> FDIC insurance does not cover other financial products and services that banks may offer, such as stocks, bonds, mutual fund shares, life insurance policies, annuities or securities.

The standard insurance amount is \$250,000 per depositor, per insured bank, for each account ownership category. The FDIC provides separate coverage for deposits held in different account ownership categories. All deposits that an accountholder has in the same ownership category at the same bank are added together and insured up to the standard insurance amount. Depositors should understand their coverage limits and confirm that a financial institution is FDIC-insured. The FDIC sign, displayed at every FDIC-insured institution, is a symbol of confidence for depositors.



There is no need for depositors to apply for FDIC insurance or even to request it; coverage is automatic, up to the standard insurance limits for each account ownership category, whenever a deposit account is opened at an FDIC-insured bank.

The FDIC account ownership category for individual schools in a public school system is "Government Accounts." Therefore, each individual school under the authority of Kanawha County Board of Education must ensure the total cumulative deposits in its checking account, savings accounts, money market deposit accounts, and certificates of deposit do not exceed \$250,000.00 at any one bank. Any individual school that has total cumulative deposits exceeding the \$250,000.00 insurance limit at any one bank must transfer the excessive deposits to other banks to ensure that its deposits are protected from loss by the Federal Deposit Insurance Corporation. The transfer of excessive deposits must be done immediately to protect your school from any potential losses of money due to a bank failure.

Petty Cash

The school is permitted to have a General Fund petty cash box. The use of a petty cash box is not recommended due to the likelihood of accountability problems. Petty cash cannot exceed \$50.00.

A petty cash box is established and replenished by writing a General Fund check to the principal to obtain cash to place in the petty cash box. Disbursements made to establish and replenish a petty cash box must be classified to the Office account in the General Fund software.

All petty cash transactions must be fully supported by detailed documentation and must be posted to a Petty Cash Register. Blank Petty Cash Register forms are located in Appendix B of this manual. An example of a portion of the Petty Cash Register is shown below:

KANAWHA COUNTY SCHOOLS PETTY CASH REGISTER

SCHOOL YEAR 20XX-20XX

Date	Payee	Receipts	Disbursements	Balance	Description
9/3/XX	Acme Elementary Ck# 4856	\$50.00		\$ 50.00	Establish petty cash
11/6/XX	U.S. Post Office		\$5.50	\$ 44.50	Certified Letter
1/14/XX	Central Supply		\$23.98	\$ 20.52	Replacement mop
2/08/XX	Corner Hardware		\$5.99	\$ 14.53	Ice melt
2/9/XX	Acme Elementary Ck# 4927	\$35.47		\$ 50.00	Replenish petty cash
3/21/XX	Mail Carrier		\$0.26	\$ 49.74	Postage due on mail delivery
5/15/XX	Kroger		\$14.82	\$ 34.92	Field trip supplies
6/7/XX	Acme Elementary Redeposit		\$34.92		Close petty cash

Checks written to replenish the petty cash box must be written for the exact total of all petty cash expenditures since the box was last replenished. The supporting documentation (receipts) for the petty cash expenditures must be attached to a copy of the Petty Cash Register and filed as supporting documentation for the replenishment check.

At the end of the school year, a petty cash box must be fully replenished to the original amount set by the school. This amount must then be re-deposited into the school's bank account prior to the end of the school year. Prepare a receipt ticket for the petty cash and note on the receipt ticket that this is a re-deposit of petty cash for the school year. Prepare a separate bank deposit for the re-deposit of petty cash.

Chapter 6

Faculty Senate

Faculty Senate Allocation

Annually, the faculty senate of the school will receive a legislative appropriation of \$200 per each professional instructional personnel. These monies must be controlled by the faculty senate in accordance with the Manual of Financial Records for Kanawha County Schools -7^{th} Edition.

The receipt and disbursement of all faculty senate money must be fully accounted for in the General Fund of the school.

Two activity accounts must exist in the General Fund in order to fully account for all transactions that involve faculty senate money:

- 1. Faculty Senate Teachers & Librarian
- 2. Faculty Senate School

A \$100 portion of each \$200 unit of faculty senate allocation for each professional instructional personnel is to be allocated to the individual teacher, counselor, or librarian. This portion of faculty senate money is to be accounted for in the Faculty Senate – Teachers & Librarian activity account of the General Fund.

The remaining \$100 portion of each \$200 unit of faculty senate allocation for each professional instructional personnel is to be allocated to the faculty senate of the school as a group. This portion of faculty senate money is to be accounted for in the Faculty Senate – School activity account of the General Fund.

Sub-accounts can be established for each of these activity accounts to account for individual teacher allocations, if necessary.

Authorized Expenditures

The \$100 portion of each \$200 unit of the faculty senate allocation accounted for in the Faculty Senate – School activity account of the General Fund must be expended *only* for academic materials, supplies or equipment. This portion of faculty senate allotment cannot be used for student travel, field trips, or incentive items to enhance student behavior or increase academic achievement.

The \$100 portion of each \$200 unit of the faculty senate allocation accounted for in the Faculty Senate – Teachers & Librarian activity account of the General Fund may be expended for academic materials, supplies or equipment which in the judgment of the individual teacher, counselor, or librarian will assist him/her in providing instruction. This includes expenditures for programs and materials that, in the opinion of the teacher, enhance student behavior, increase academic achievement, improve self-esteem and address the problems of students at risk. Faculty senate money can only be used for students within the school from which they are received.

All purchases made by the faculty senate must be approved by the principal and supported by General Fund school purchase orders.

All General Fund checks written for faculty senate expenditures must be fully supported by detailed vendor invoices or receipts.

Expenditures which would cause an overdraft in a faculty senate activity account or sub-account are not permitted. The faculty senate of the school must closely monitor spending from faculty senate activity accounts to prevent overdrafts in these accounts. The faculty senate of the school must also closely monitor the spending of each individual teacher, counselor, and librarian to prevent overdrafts in individual sub-accounts.

All expenditures of faculty senate money must be accounted for in the faculty senate activity accounts. Activity account transfers to/from faculty activity accounts to other activity accounts of the General Fund are not permitted. If an expenditure is to be made partially from a faculty senate activity account and partially from another General Fund activity account, then each account should be listed separately in the General Fund software when the disbursement is recorded.

Annual Budget

The faculty senate of the school is to prepare and approve an annual budget which reflects how the faculty senate monies are to be expended. This budget must be made a part of the minutes of the faculty senate meetings. The budget must be prepared and approved no later than the second regular faculty senate meeting for the school year.

All expenditures of faculty senate funds must be in accordance with the faculty senate budget. The budget may be revised throughout the year if necessary provided that the revisions are approved by the membership and are clearly reflected in the minutes of the faculty senate meetings.

The budget for the current year cannot be prepared and/or approved in the previous year. The current year membership of the faculty senate must prepare and approve the budget for the current year. This includes the budgeting of any carryover money remaining from a previous year. All carryover funds (teacher and school portion of allocations) must be returned to the control of the faculty senate as a group at the beginning of the current school year. The faculty senate membership can then prepare and approve the budget which includes how the carryover monies will be allocated and expended. If the faculty senate membership votes to allow individuals to retain control of carryover money, then the budget for the current year should be prepared accordingly.

The budget must be prepared using the Kanawha County Schools Individual School Faculty Senate Budget Summary form. The manually prepared version of the Individual School Faculty Senate Budget Summary form is located in Appendix B of this manual. Detailed instructions on how to complete this form are included in Appendix C of this manual.

Transfer of Faculty Senate Allocations

Faculty senate allocations to a school for a specific individual must remain at that school even if the individual teacher, counselor, or librarian transfers to a different school. Faculty senate allocations are not to be transferred between faculty senates of different schools.

The \$100 portion of each \$200 unit of faculty senate allocation which is accounted for in the Faculty Senate – School activity account must not be transferred to any other General Fund activity account including the Faculty Senate – Teachers & Librarian account during the school year.

The \$100 portion of each \$200 unit of faculty senate allocation which is accounted for in the Faculty Senate – Teaches & Librarian activity account must not be transferred to any other General Fund activity account during the school year. If there is a previous school year carryover balance in the Faculty Senate – Teachers & Librarian activity account, and the approved budget includes returning that carryover balance to the faculty senate as a group, then a transfer to the Faculty Senate – School activity account can be made to comply with the approved budget.

Vending Machine Profit Allocation

According to §18-2-6A of the West Virginia Code, seventy-five percent of the profits from soft drink sales and healthy beverages in all schools, regardless of the location of the machine, must be allocated by a majority vote of the faculty senate of the school. The remaining twenty-five percent of the profits from soft drink and healthy beverage sales is to be allocated for the purchase of necessary supplies by the school principal. A convenient way to determine the amount of soft drink and healthy beverage profits which will be allocated to the faculty senate is to set up a Soft Drinks – Faculty Senate sub account and a Soft Drinks – Supplies sub account under the Soft Drinks/Healthy Beverage or Snacks activity account. When profits from soft drink and healthy beverage sales are received, seventy-five percent of the profits should be posted to the Faculty Senate Soft Drink/Healthy Beverage – Supplies sub account.

Manual of Financial Records for Kanawha County Schools Chapter 7 Forms, Reports and Reconciliations

General Fund Cash Reconciliation Form

The General Fund Cash Reconciliation form must be prepared each month to reconcile the school's bank account(s) to the General Fund financial records. The principal must review the General Fund Cash Reconciliation form and the accompanying bank statement(s). Both the preparer and the principal must sign the General Fund Cash Reconciliation form.

The General Fund Cash Reconciliation form can be prepared manually or by utilizing Microsoft Excel. The manually prepared version of the General Fund Cash Reconciliation form is located in Appendix B of this manual. Detailed instructions for preparing the General Fund Cash Reconciliation form manually are located in Appendix C of this manual.

Monthly Financial Statement

The Monthly Financial Statement is a summary of all General Fund activity of the school for the month. The Monthly Financial Statement must be prepared on or before the 10th working day of the month following the reported month. The General Fund Cash Reconciliation Form for the reported month must be completed prior to preparing the Monthly Financial Statement. Both the preparer and the principal must sign the Monthly Financial Statement. The Monthly Financial Statement must be prepared using the General Fund software. Documentation manuals for this software may be obtained from the Information Systems Department.

The beginning book balance listed on the Monthly Financial Statement for the current month must agree to the ending book balance on the Monthly Financial Statement for the previous month. The ending book balance must include the total cash resources available in all depository accounts of the General Fund.

All outstanding obligations must be listed on the Monthly Financial Statement. Outstanding obligations are unpaid bills and other liabilities for which the school has not yet received an invoice.

All receivables must be listed on the Monthly Financial Statement. Receivables are amounts due to the school from outside sources.

All purchases of furniture or equipment that cost \$1,000.00 or more must be listed on the Monthly Financial Statement.

The school must retain the original copy of the Monthly Financial Statement in the financial records of the school. A copy of the Monthly Financial Statement must be submitted to the Accounting Department by the 10th of the following month, and a copy must be posted in the school office.

Annual Financial Report

The Annual Financial Report is a summary of all General Fund activity of the school for the school year. The ending book balance listed on the current Annual Financial Report for the current school year must agree to the ending book balance listed on the Monthly Financial Statement for June of the current school year. Both the preparer and the principal must sign the Annual Financial Report. The Annual Financial Report must be prepared using the General Fund software. Documentation manuals for this software may be obtained from the Information Systems Department.

The beginning book balance listed on the Annual Financial Report for the current school year must agree to the ending book balance on the Annual Financial Report for the previous year. The ending book balance must include the total cash resources available in all depository accounts of the General Fund.

The school must not report a negative cash balance or a deficit net balance on the Annual Financial Report. In addition, a negative balance must not be reported for any activity account of the General Fund. To eliminate a deficit balance, transfers between activity accounts within the General Fund must be made before closing the books for the school year.

All outstanding obligations must be listed on the Annual Financial Report. Outstanding obligations are unpaid bills and other liabilities for which the school has not yet been billed.

All receivables must be listed on the Annual Financial Report. Receivables are amounts due to the school from outside sources.

The school must retain the original copy of the Annual Financial Report in the financial records of the school. Two copies of the Annual Financial Report must be submitted to the Accounting Department during checkout, and one copy must be posted in the school office.

General Journal Entries

Occasionally transactions of the General Fund must be recorded by the use of a general journal entry because no school check or receipt ticket was issued to reflect the transactions. In these instances, a general journal entry is posted to the General Fund software. Examples of the use of general journal entries include recording a bank charge for printing checks which was automatically deducted from the school's bank account, or recording the charge for a check which was returned to the school for insufficient funds.

All general journal entries must be posted to the General Fund software using the format JEXXX where XXX indicates the number of the general journal entry. General journal entries must be numbered beginning with 001 at the beginning of each year.

General journal entries must be kept to a minimum and must be fully documented and approved by the principal. Documentation for general journal entries must be retained in the school's financial records. A convenient way to document a general journal entry is to print the general journal entry from the General Fund software, and write a brief explanation on the printed page. The principal must approve the general journal entry by initialing the documentation.

Teachers' Cash Receipts Summary Form

The Teachers' Cash Receipts Summary form must be used when cash is collected from individual students by a teacher or other staff member and is subsequently remitted in total to the school office. The Teachers' Cash Receipts Summary form provides a detailed accounting of monies remitted by each individual student, eliminates the need to write an individual receipt ticket to each student.

A copy of the Teachers' Cash Receipts Summary form must be submitted to the school office along with the monies collected. The individual responsible for collecting the monies must fully complete the Teachers' Cash Receipts Summary form, including the total amount collected. Both the individual who collects the monies and the individual who receives it in the school office must sign the form. The General Fund receipt ticket number associated with the collection must be listed on the Teachers' Cash Receipts Summary form. A copy of the Teachers' Cash Receipts Summary form must be filed with the financial records of the school.

A blank copy of the Teachers' Cash Receipts Summary form is located in Appendix B of this manual.

Fund Raiser Profit/(Loss) Statement

The Fund Raiser Profit/(Loss) Statement must be completed to summarize an fund raising activity conducted by the school. A fund raising activity is defined as a school activity which will potentially generate a profit for the school or a specific school group or club. Typically a fundraiser involves purchasing and reselling some sort of inventory, however, some fundraisers (such as bake sales or car washes) might not require the purchase of inventories. Additional examples of fund raising activities include candy sales, sales of holiday items, and school pictures.

The Fund Raiser Profit/(Loss) Statement contains a section to describe the fund raising activity, including the type of product sold, the cost of the item sold, and the sales price of the item. In instances where various items are sold with different costs and sales prices, it is permissible to indicate "various" in the product sold, item cost and sales price lines, and then attach a list of the items sold with the associated costs and sales prices.

The Fund Raiser Profit/(Loss) Statement contains a section to list all cash receipts associated with the fund raiser. Any monies collected for the fund raiser must be listed in this section including any cash donations. Donations of products sold must be noted in the next section. General Fund receipt ticket numbers for the fund raiser cash receipts must be listed on the Fund Raiser Profit/(Loss) Statement.

The Fund Raiser Profit/(Loss) Statement contains a section to list all cash disbursements associated with the fund raiser. Any monies expended for the fund raiser must be listed in this section, including the cost of prizes awarded to students for fund raiser participation. General Fund check numbers for the fund raiser cash disbursements must be listed on the Fund Raiser Profit/(Loss) Statement. If products sold for the fund raiser are donated and therefore there are no disbursements, then a description of the donation should be listed with the notation "donation" and zero in the amount column.

A convenient way to determine receipts and disbursements associated with a specific fund raiser is to create a sub account in the General Fund software to account for the fund raising activity prior to the start of the fund raiser. As fund raiser transactions occur, they should be posted to the fund raiser sub account in the General Fund software. At the conclusion of the fund raiser, a report can be generated using the General Fund software listing all of the receipts and disbursements associated with the fund raiser. This report will be helpful in completing the cash receipts and cash disbursements sections of the Fund Raiser Profit/(Loss) Statement.

Some fund raisers, such as concession stand sales, are ongoing over a period of time and necessitate stocking an inventory of merchandise to be sold. In these instances, it is necessary to complete a Fund Raiser Inventory Reconciliation Form to account for the merchandise, and to assist in the preparation of the Fund Raiser Profit/(Loss) Statement at the conclusion of the fund raiser.

The Fund Raiser Inventory Reconciliation Form must be prepared, at a minimum, each month after the sales and purchases for that month are complete. A physical inventory of merchandise must be taken each time the Fund Raiser Inventory Reconciliation Form is completed to determine if there is an overage or shortage for sales for the period. The Fund Raiser Inventory Reconciliation Form must be signed by both the preparer and the principal, and must be filed with the Fund Raiser Profit/(Loss) Statement. The Fund Raiser Profit/(Loss) Statement must be completed at the conclusion of the fund raiser and summarize all of the related Fund Raiser Inventory Reconciliation forms.

Both the preparer and the principal must sign the Fund Raiser Profit/(Loss) Statement. All Fund Raiser Profit/(Loss) Statements must be filed with the financial records of the school.

Fundraising activities must be covered by liability insurance. The school board's Commercial General Liability Policy through the Board of Risk and Insurance Management (BRIM) generally includes elected or appointed officials, faculty members, employees, volunteers and student teachers acting within the scope of their duties, regardless of whether on school grounds.

Blank copies of the Fund Raiser Profit/(Loss) Statement and the Fund Raiser Inventory Reconciliation Form are located in Appendix B of this manual.

Ticket Reconciliation Form

The school is required to sell tickets for any event (athletic or otherwise) for which there is a charge for admission. Tickets must be pre-numbered and issued in sequence. A Ticket Reconciliation Form must be completed by each ticket seller to summarize ticket sales for each event. Different ticket stock must be used for each type of ticket (student, adult, advance sales) so that total tickets sold can be reconciled to total cash collected. Unused ticket stock must be stored in a secure area and issued to ticket sellers prior to each event. The beginning ticket number for each type of ticket must be listed on the Ticket Reconciliation Form prior to the event. Whenever practical, separate individuals should be used to sell and collect the tickets and no individual should be used more than five times per year.

Disbursements are not allowed to be made from the cash collections of school sponsored events. All cash proceeds from ticket sales of school sponsored events must be deposited intact into the school checking account.

At the conclusion of the event, ticket sellers must submit Ticket Reconciliation forms to the school office along with the cash collected from the ticket sales. Ticket Reconciliation forms must be signed by the ticket seller(s) and by the principal. Ticket Reconciliation forms must be filed with the financial records of the school.

A blank copy of the Ticket Reconciliation Form is located in Appendix B of this manual. Detailed instructions for preparing a Ticket Reconciliation Form are located in Appendix C of this manual.

Vending Machine Inventory Reconciliation Form

The school must ensure that inventory in all vending machines (snack, soft drink, healthy beverage or other) is properly accounted for in the financial records of the school. The preferred method of accounting for vending machine inventory is to utilize a full service vendor who has exclusive control of stocking inventory in the vending machines. With this method the vendor must provide reports to the school detailing the sales and commissions resulting from vending machine sales. In the event that a county contract exists for vending machine vendors, the school must utilize the county contract.

Another method of accounting for vending machine inventory is for the school to be responsible for stocking inventory in the vending machines. With this method, the school must complete a Vending Machine Inventory Reconciliation Form which provides detailed information about vending machine inventory, sales, and profits.

A blank copy of the Vending Machine Reconciliation Form is located in Appendix B of this manual. Detailed instructions for preparing a Vending Machine Inventory Reconciliation Form are located in Appendix C of this manual.

Individual School Comprehensive Budget Summary Form

The Individual School Comprehensive Budget Summary Form is a required component of the school's Unified School Improvement Plan. All funding sources available to the school for the school year are summarized on the Individual School Comprehensive Budget Summary Form, and are classified by funding source. All anticipated expenses of the school for the school year are summarized and classified by expense type.

The principal must use historical data as well as short and long term plans outlined in the school's Unified School Improvement Plan to estimate revenues and expenses when preparing the Individual School Comprehensive Budget Summary Form. The Individual School Comprehensive Budget Summary form must be filed with the school's Unified School Improvement Plan, and a copy of the Individual School Comprehensive Budget Summary Form must be submitted each year to the Office of the Deputy Superintendent at the beginning of the each school year.

The Individual School Comprehensive Budget Summary Form can be prepared manually or by utilizing Microsoft Excel. . The manually prepared version of the Individual School Comprehensive Budget Summary Form is located in Appendix B of this manual. Detailed instructions for preparing the Individual School Comprehensive Budget Summary Form are located in Appendix C of this manual.

Manual of Financial Records for Kanawha County School

Chapter 8

Miscellaneous

Business License

A current West Virginia Business Registration Certificate is required for all schools. The West Virginia Business Registration Certificate must be posted in a conspicuous place in the school office. The West Virginia Business Registration Certificate must be renewed every two years. Schools are not subject to the renewal fee. Renewal Applications for a West Virginia Business Registration Certificate are usually mailed to the school by the State; however, blank renewal application forms can be downloaded from the West Virginia State Tax Department website at

(<u>http://www.state.wv.us/taxrev/forms/2010/brt801a.pdf</u>). An example of the Renewal Application for West Virginia Business Registration Certificate is shown below:

	6 ∕V 25330-2666		1	
Earl Ray Tomblin	, Governor		Craig A. Griffith, Tax C	ommissioner
Name				
Address			Account #:	
City	State	Zip	Account #.	
Location	Info: Name			
	Address			
	City	State	Zip	
VVERTROTA V39-Web				
REISSUA	NCE OF BUSINESS I	REGISTRATION	CERTIFICATE (PER	MANENT)
ffective July 1, 2010, the B	usiness Registration Certific	ate will be permanent.	Additional information can b	
ide of titls return or by visiti	ng http://www.state.wv.us/c	exrev/specialNotices/2	010/specialNotice,10-01.pdf	
RETURN TO RECE BUSINESS REGIST	IVE PERMANENT RATION CERTIFICATE	TAX ID:		
1. If exempt from the registration for		2000 AND 1		
Government Agency	Agriculture or Farming	Non-Profit Organizat		untarily coffeeting &
	Agriculture of Farming	Non-Profit Organizati	on remitting Use Tax o	a sales to W,Va. customers
2. If out of business, indicate last d	ate business was conducted in W.			
		4. Primary NAICS	YYYY Code	
3. Do you sell eigarettes or other to		No See Instructions on	The state of the s	
5. Registration Fee Due: \$30	0.00	Amount Remitted	\$	00
18_3C		s No If Yes,	indicate new name and location	address in the space
Business Name and/or Location /	Address Change: Ye	s No provide	of on the back of this return.	
		provide		
Business Name and/or Location /		provide		
Business Name and/or Location /		provide		
Business Name and/or Location /		provide		
Business Name and/or Location / Mailing Address Change: Street 1		provide ate new mailing address i	n the space provided.	
Business Name and/or Location / Mailing Address Change: Street 1		provide ate new mailing address i	n the space provided.	
Business Name and/or Location / Mailing Address Change: Street 1		provide ate new mailing address i	a the space provided.	Date
Business Name and/or Location / Mailing Address Change: Street 1 City (Signature of Taxpayer)	Yes No If Yes, indic	providing address i State (Phone Number)	a the space provided.	Date)
Business Name and/or Location / Mailing Address Change: Street I City (Signature of Taxpayer) MAILTO: WEST V	Yes No If Yes, indic	providing address i State (Phone Number)	a the space provided.	Date)
Business Name and/or Location A Mailing Address Change: Street 1 City (Signature of Taxpuyer) MAIL TO: WEST V P. O. Box 206	Yes No If Yes, indic	provide provid	a the space provided.	Date)
Business Name and/or Location / Mailing Address Change: Street 1 City (Signature of Taxpuyer) MAIL TO: WEST V P. O. Box 28 FOR ASSISTANCE CALL	IRGINIA STATE TAX DEPARTME Revenue Division 6. Charleston, WY 2530-2666 Opt 558-333 TOLL PREE (809)	provide provid	a the space provided.	Date)
Business Name and/or Location / Mailing Address Change: Street 1 City (Signature of Taxpayer) MAIL TO: WEST V FOR ASSISTANCE CALL For more in formatic	Yes No If Yes, indic	provide provid	a the space provided.	Date)

West Virginia Consumers' Sales Tax

Consumers' Sales Tax on Purchases

West Virginia Code §11-15-9 exempts public schools from the payment of consumers' sales and use taxes on all purchases of goods and services as long as a properly completed Certificate of Exemption (Form F00003) is issued to the vendor.

Each school must issue exemption certificates to vendors listing the unique West Virginia business registration number of the school. An example of a Certificate of Exemption is shown below:

	ed Sales and Use Tax Agreem				of Exemption
laim exem	alti-state form. Not all states allow a ption from tax in the state that would or the data elements required on the	ld otherwise be due tax	on this sale.	The seller may be required to	nowing if they qualify to provide this exemption
ourchaser is	ser will be held liable for any tax an s not eligible to claim this exemption ocation operated by the seller within	n. A seller may not acco	ept a certific	ate of exemption for an entity-	pased exemption on a sale
i	Check if you are attaching the Multi- If not, enter the two-letter postal abb			ws you are claiming exemption.	
2. 🗆	Check if this certificate is for a single	e purchase and enter the	related invoi	ce/purchase order #	
	e print of purchaser				
Busines	ss Address		City	State	Zip Code
Purchas	ser's Tax ID Number	Star	te of Issue	Country of	Issue
Enter o	nx ID Number FEIN	State of Issue:	Number/St	ate Issued ID Number	Foreign diplomat number
	of seller from whom you are purchasing address	ng, leasing or renting	City	State	Zip code
Jener 3	s acceptable		City	State	Zip code
		escribes your business			
01 02 03 04 05 06 07 08 09	Accommodation and food ser Agricultural, forestry, fishing. Construction Finance and insurance Information, publishing and c Manufacturing Mining Real estate Rental and leasing Retail trade	vices , hunting	11 12 13 14 15 16 17 18 19	Transportation and warehoudrilities Wholesale trade Business services Professional services Education and health-care s Nonprofit organization Government Not a business Other (explain)	
02 03 04 05 06 07 08 09	Agricultural, forestry, fishing. Construction Finance and insurance Information, publishing and c Manufacturing Mining Real estate Rental and leasing	vices , hunting ommunications	12 13 14 15 16 17 18 19 20	Utilities Wholesale trade Business services Professional services Education and health-care s Nonprofit organization Government Not a business Other (explain)	
02 03 04 05 06 07 08 09	Agricultural, forestry, fishing Construction Finance and insurance Information, publishing and c Manufacturing Mining Real estate Rental and leasing Retail trade	vices , hunting ommunications t identifies the reason for tent)	12 13 14 15 16 17 18 19 20	Utilities Wholesale trade Business services Professional services Education and health-care s Nonprofit organization Government Not a business Other (explain)	ervices
02 03 04 05 06 07 08 09 10 5. Reasor D E F G	Agricultural, forestry, fishing. Construction Finance and insurance Information, publishing and c Manufacturing Mining Real estate Rental and leasing Retail trade In for exemption. Circle the letter that Federal government (department (that Tribal government (mane) Foreign diplomat # Charitable organization # Religious or educational organization organi	vices , hunting ommunications t identifies the reason for tent) me)	12 13 14 15 16 17 18 19 20 the exempti	Utilities Wholesale trade Business services Professional services Education and health-care s Nonprofit organization Government Not a business Other (explain) on. Agricultural production# Industrial production/manu Direct pay permit # Direct mail # Other (explain)	facturing #
02 03 04 05 06 07 08 09 10 5. Reasor A B C D E F G	Agricultural, forestry, fishing. Construction Finance and insurance Information, publishing and c Manufacturing Mining Real estate Rental and leasing Retail trade In for exemption. Circle the letter that Federal government (departm State or local government (name) Foreign diplomat # Charitable organization # Religious or educational orga Resale #	vices , hunting ommunications t identifies the reason for sent) me) nization #	12 13 14 15 16 17 18 19 20 the exempti	Utilities Wholesale trade Business services Professional services Education and health-care s Nonprofit organization Government Not a business Other (explain) on. Agricultural production #_ Industrial production manu Direct pay permit # Direct mail # Other (explain)	facturing #
02 03 04 05 06 07 08 9 10 5. Reasor A B C D E F G	Agricultural, forestry, fishing. Construction Finance and insurance Information, publishing and c Manufacturing Mining Real estate Rental and leasing Retail trade In for exemption. Circle the letter that Federal government (departm State or local government (name) Foreign diplomat # Charitable organization # Religious or educational orga Resale #	vices , hunting ommunications t identifies the reason for sent) me) nization #	12 13 14 15 16 17 18 19 20 the exempti	Utilities Wholesale trade Business services Professional services Education and health-care s Nonprofit organization Government Not a business Other (explain) on. Agricultural production #_ Industrial production manu Direct pay permit # Direct mail # Other (explain)	facturing #

Streamlined Sales and	Use Tax Agreement	Certificate of Exemption Multi-state Supplemental
Name of Purchaser		
STATE	Reason for Exemption	Identification Number (If Required)
AR	Transport for Esterniques	radiantedada (vanioci (ii recipired)
GA		
IA.		
IN		
KS		
KY		
MI		
MN		
NC		
ND		
NE		
NJ		
NV		
ОН		
OK		
RI		
SD		
TN		
UT		
VT		
WA		
WI		
WV		
	as are not in effect for Tennessee.	t are valid in their respective state. SSUTA Direct Mail
provisions do not apply in the	ese states.	was same it capectave state. 33D I'm Direct wall
WY	V-5007 V-6	
XX		
XX —		
XX —		
XX		
XX		
SSTGB Form F0003 Exemp	ption Certificate (5/10/11)	


Form WV/CST-580 can be downloaded from the West Virginia State Tax Department website at http://www.state.wv.us/taxrev/sst/f0003.pdf.

Consumers' Sales Tax on Sales

West Virginia Code §11-15-9 requires the school to collect and remit state consumers' sales and service tax on certain types of sales. Failure to collect and remit state consumers' sales and service tax on taxable sales or failure to maintain proper records and documentation with respect to nontaxable sales will result in the school being held liable for the payment of the tax.

Additional information regarding the tax status of typical school transactions can be found in section 2-14 of the <u>Accounting Procedures Manual for the Public Schools in the State of West Virginia</u> and in Publication TSD-312 of the West Virginia State Tax Department. Publication TSD-312 can be downloaded from the West Virginia State Tax Department website at www.state.wv.us/taxrev/publications/tsd/tsd312.pdf.

A West Virginia Consumers' Sales Tax Remittance Form (Form WV/CST-200) must be filed monthly if the school collects \$250 or more in sales tax for that month. If the school collects less than \$250 in sales tax each month, then the West Virginia Consumers' Sales Tax Remittance From must be filed quarterly. The West Virginia Consumers' Sales Tax Remittance Form must be filed before the fifteenth day of the month succeeding the tax period ending date. An example of Form WV/CST-200 is shown below:



Payments of Wages to Employees

All payments made by the school to Kanawha County Board of Education employees are to be considered wages and are to be made through the Kanawha County Board of Education payroll system. The school must issue a school check made payable to Kanawha County Board of Education for the amount of gross wages and any applicable fringe benefits. This check must be sent with the applicable payroll forms to the Accounting Department – Payroll Office. Payments to employees will be made following the regular payroll schedule.

These payments will be subject to all federal and state withholding deductions, and retirement deductions when applicable. The only exceptions are payments made to athletic officials as described in the following section.

Payments to Game Officials

The issuance of school checks as compensation to individuals who are employed by the Kanawha County Board of Education is only allowed in the specific situation whereby the employee performs services as a game official for an interscholastic athletic event sanctioned by the West Virginia Secondary Schools Activities Commission. All other employees who perform compensable services for the school must be paid through the Kanawha County Board of Education payroll system as described in the preceding section.

Payments by a school to individuals who perform as game officials must be supported by a Game Officials Payment Approval Form. Game officials must complete an Internal Revenue Service Form W-9. The Game Officials Payment Approval Form is included in Appendix B of this manual.

Payments to Independent Contractors

Payments to individuals who are not employed by Kanawha County Board of Education and who are not acting in the capacity of an employee as determined by Internal Revenue Service regulations are considered to be payments to independent contractors.

In order for a worker to qualify as an independent contractor, the Internal Revenue Service considers many facts regarding the degree of control that the employer (school) exercises over the worker. In general, an individual should be treated and paid as an employee if the school has control over what work will be done and how it will be done. If any of the following apply to an individual worker, then it is likely that the Internal Revenue Service would classify that worker as an employee:


- The school sets the work hours of the worker.
- The school provides the tools, supplies, or materials required to perform the work.
- The worker does not provide similar services for other entities.
- The worker attends training provided by Kanawha County Board of Education.
- The worker does not have a personal investment (potential for profit or loss) regarding the work performed.

Workers that would be qualified as employees by the Internal Revenue Service must be paid as employees through the Kanawha County Board of Education payroll system. (See *Payments of Wages to Employees* section above in this chapter.)

Workers that would be qualified as independent contractors by the Internal Revenue Service can be paid directly by the school through the use of a General Fund check. Payments to independent contractors require the use of a school purchase order and must also be supported by detailed documentation as described in Chapter 3 of this manual. Independent contractors must first complete an IRS form W-9 and other appropriate contract forms in the Personnel Department, and be approved vendors on file with the Kanawha County Schools Purchasing Department before the school can utilize their services.

Internal Revenue Service Form 1099

An Internal Revenue Service Form 1099 must be issued to any individual that the school pays \$600.00 or more during a calendar year for contracted services. Internal Revenue Service Form 1099 must be issued to all recipients by January 31st of the calendar year following the year being reported by the school. An Internal Revenue Service Form 1099 is illustrated below:



A copy of all Internal Revenue Service 1099 forms, along with the Internal Revenue Service Form 1096, must be mailed to the Internal Revenue Service by February 28th of the calendar year following the year being reported by the school. A completed Internal Revenue Service Form 1096 is illustrated below:

Form	096			Ann	mai s	Summai	rv and	Trans	mittal	of		OMB N	o. 1545-0106
	nt of the Trea					S. Infor				01		20	12
minima di distribuiro di salara di salar	evenue Servi R'S name	de						1				4	11555555551515
Stre	ot address ()	naluding ro	om or suite	number)									
City	state, and 2	ZIP coxie											
(domin of	pamon to co	notaei	155 <u>-174</u> 00		14	diaphane numi				For C	Official	Use Or	alv
	100000000000000000000000000000000000000					ungarane man	ures.		580 60	7 17	on garages	The last	hadred
Email adi	dress				f	ax number			i i			لللل	
1 Employ	er identification	on number 1	Social sec	surity number	3	Tgial number	of forms	4 Federal in	come tax w	inteld 5 To	stat amount a	aported with the	nis Form 1098
R Embar o	197 in only	ano neo be	lean to tool	cate the type	1	erine filed		\$	U no april 10 april 12 april 1	\$			
W-2-G	1097-BTC	1998 81	1098-C	1098-E 84	1069-T	1999-A 80	1099 B	7 if this is you	1699-CAP	1099-DIV	1099-63	1089 H	1009-INT
				30	80	100	79	#5	73	1071	86	21	92
1	1000 100	1000 200				1-1-1			Lul				
1000-K	1000-LTG	1099-MISC 95	1099-OID 95	1099-PATR \$7	1099-Q	1099 R 98	1099-S 75	1092-5A (L)	392 1 25	3002	5406 26	5496-ESA 22	5/98-SA 27
	1												
					П	In	П				-		[7]
nder pen	alties of peri					evenue S							true, correct.
Inder pen nd compl	alties of perj											lief, they are	true, correct,
Inder pen nd compl	alties of perj						nying docu	Title ►	to the best	of my knowle	Date	lief, they are	1
inder pen nd compl ignature	ete. ctions The only	ury, I declar	e that I hav	e examined t	this return	n and accompa	nying docu	Title > n to file. Fi	to the best	of my knowle	Date	lief, they are	1
ignature signature stru deminde ith Interlectronic pr Filing	ete. ctions r. The only nal Revenu. ally throug	ury, I declar	le method	of filling information Returns I	ormation Branch i	n and accompa	When With With 28, 2 With	Title > n to file. Fi h Forms 10 013. h Form 548	ile Form 10 097, 1098, 98, file by N	of my knowle 196 as follo 1099, 3921	Date ws.	lief, they are	1
Signature Signature Seminde With Interlectronic or Filing Sectronic	ete. ctions r. The only nal Revenu. ally throug Forms 109 eally.	acceptable Service/th the FIRE 7, 1098, 10	le method Informatic E system.	of filling infon Returns I See Pub. 12, 3922, 549	ormation Branch I 220, Spe 8, 8935,	n returns s soffications and W-2G	When with 28, 2	Title > n to file. Fi h Forms 10 013. h Form 54% ere To Fi	ile Form 10 097, 1098, 98, file by M	of my knowle 196 as follo 1099, 3921 May 31, 20	Date ws. , 3922, or	W-2G, file t	by February
Inder pen ind compile to the compile	ete. ctions r. The only nal Revenually throug forms 109 sally. of form. U 1, 3922, 5.	acceptable Service/h the FIRE 7, 1098, 1098, and V	le method Informatic E system. 1099, 3921 In to trans	of filling infon Returns I See Pub. 13, 3922, 549	ormation Branch I 220, Spe 8, 8935,	n and accompa n returns selfications and W-2G	When When With With Send follow	Title ► n to file. Fi h Forms 10 D13. h Form 548 ere To Fi all informating:	lie Form 10 097, 1098, 98, file by Nile	of my knowled 196 as follow 1099, 3921 May 31, 20 is filed on p	Date ws. , 3922, or	lief, they are	by February
ignature inder pen inder pen inder pen inder pen inder inter idectronic idect	ctions r. The only nall Revenually throughout form. U 11, 3922, 5. e Form 100 ons, see Pu	acceptable Service/ the Service/ the Service/ the the FIRE 7, 1098, 11 se this for 498, and V 96 to trans- ub. 1220.	le method Informatic 5 system. 1099, 3921 Im to trans V-2G to the smit electron	of filling info on Returns I See Pub. 14, 3922, 549 umit paper Pie Internal F onically. Fo	ormation Branch i 220, Spe 8, 8935. Forms 10 Revenue r electro	n returns s edifications and W-2G 097, 1098, Service, onic	When Wite Wit Wit When Send follow	Title In to file. File h Forms 10 013. h Form 548 are To File all informations.	lle Form 10 397, 1098, 98, file by Mile attion return	of my knowledge as following as following as following as following as filed on pass, office dence in	Date ws. 1, 3922, or 13. Use	W-2G, file t	by February to the ving
Signature Signature Reminde With Inter- lectronic Or Filing Clectronic Ourpose 099, 392 O not us ubmissic Caution. ny one ty	aities of perjete. ctions r. The only nal Revenually throughout throughout the period of form. Utility 11, 3922, 5 ee Form 10tons, see Pull If you are rype, you must be the period of	acceptable Service/ in the FIRE 7, 1098, 10 98 to trans ib. 1220. equired to ust file ele	le method Informatic system. 1099, 3921. In to trans V-2G to the mit electronically	of filling infon Returns I See Pub. 12, 3922, 549 smit, paper F conically. Fo	ormation Branch I 220, Spe 8, 8935, Forms 16 Revenue r electro	n returns secifications and W-2G 097, 1098, Service.	When Wite Wit Wit When Send follow	Title ▶ n to file. Fi h Forms 10 D13. h Form 548 ere To Fi all informating: pur princip agency, or ne case of	lle Form 10 397, 1098, 98, file by Mile attion return	of my knowledge as following as following as following as following as filed on pass, office dence in	Date ws. 1, 3922, or 13. Use	W-2G, file t	by February to the ving
Signature Signature Reminde With Inter- Idectronic Purpose 099, 392 on ot us ubmissic aution. ny one ty lectronic autior.	aities of perjete. ctions r. The only nal Revenually throug Porms 109 pally. 11, 3922, 5-e Form 100 pos, see Pu If you are r ype, you m ally but fail u may be ;	acceptable Service/ the Service/ the Highest Highest Highest 7, 1098, and V 96 to trans ub. 1220. required to ust file ele I to do so, subject to	le method Informatic E system : 1999, 3921 Im to trans V-2G to the Init electronically and you c a penalty.	of filing infon Returns Is Set Purs Is 3922, 549 smit paper Fee Internal Fonically. For more infoy, If you are to not have. For more is For more is For more in For more in For more in For more is For more in Fo	ormation Branch i 220, Spe 8, 8935, forms 10 Revenue r electro rmation requires an appr nformati	n returns selfications and W-2G 097, 1098, Service, onic returns of d to file roved ion, see	Wheel With the With the With the Send follow or a the Management of the Management o	Title In to file. File h Forms 10 013. In Forms 45 or File To File all informating: our princip regency, or the case of loc	to the best to the	of my knowledge of my knowledge of my knowledge of 1099, 3921 May 31, 20 stilled on p iss, office dence in ual, is	Date ws. 1, 3922, or 13. Use	W-2G, file t	by February to the ving
ignature nstru leminde with Inter- lectronic or Filing i lectronic or upose o not us ubmissic aution. I lectronic aution. I lectro	aities of perjete. Ctions r. The only all Revenual Revenual Revenual Revenual Revenually forms 109 selly. of form. Util, 3922, 5- e Form 100 ons, see Pt. If you are r rpe, you mally but fail ally but fail our may be she 2012 Git tifile. The	acceptable Service/shift hither FIRE Tr., 1098, 10 se this for 498, and V 98, and V 98 to trans trans trans to trans	le method Informatic is system. 1 099, 3921, m to trans V-2G to thrmit electric file 250 o ctronically and you c a penalty, ructions for	of filling infon Returns Is See Pub. 1, 1, 3922, 549 amit paper Fee Internal Fonically. For more infor certain Ir	ormation Branch I 220, Spg 8, 8935, Forms 10 Revenue or electro rmation requirer an apprinformati	n returns secifications and W-2G	Wheel Wheel Witzen Witzen Witzen Wheel Wheel Wheel Wheel Wheel Connection Wheel Whee	Title ▶ n to file. Fi h Forms 10 D13. h Form 548 ere To Fi all informe ving: bur princip igency, or ne case of loc ma, Arizona, schlout, Delan cky, Louisiar chusetts, Mouseart chuset	to the best to the	196 as follo 1099, 3921 May 31, 20 Is filed on p is, office dence in ual, is	Date ws. 1, 3922, or 13. Use three	W-2G, file t Form 1096 a the followe-line addr	by February to the ving ress
ignature nstru teminde exith Interrelectronic urpose 099, 392 to not us ubmissic aution. aution. aution. for art Fin te for art Fin te for art Fin te for any f	aities of perjete. ctions r. The only nal Revenually throughout the control of common of commo	acceptable Service/h the FIRE 7, 1098, 10 96 to trans to the set with some service with the set	le method Informatic system. 999, 3821 m to trans V-2G to the mit electro- file 250 o ctronically and you c a penalty, ructions fi feress, and u enter in 1 5498, or 1	of filing infon Returns Is See Pub. 12, 3922, 549 in the Internal Pronically. For more information on the Property of the Internal Property of the Internal Property of Tilly of Till	ormation Branch i 220, Spea 8, 8935, Forms 10 Revenue r electro rmation require an appr nformati formati filer on t eft area er is any	n returns sedifications and W-2G 297, 1098, Service, onic returns of d to file oved on, see on Returns, his form of Forms	Wheel Wheel Witzen Witzen Wheel Witzen Wheel Whe	Title ▶ In to file. Fi In Forms 10 D13. In Form 545 I	to the best to the	196 as follo 1099, 3921 May 31, 20 Is filed on p is, office dence in ual, is	Date ws. 1, 3922, or 13. Use three	W-2G, file t Form 1096 e the followse-line additional control of the control of t	by February to the ving ress
inder pen ind compile and comp	atties of perjete. Ctions r. The only nal Revenually through Forms 109 ally. 11, 3922, 5. e Form 10: ns, see Pu If you are r r/pe, you m ally but fail au may be the 2012 Gr the same as, 1099, 31 files any of the files are of files any of the files any of t	acceptable Service/shift to transition of the form and to the service/shift to transition of the form and the service/shift elel to do so, subject to eneral inst name, adds those you for the form me, address those you for the form me, address those you shift to the service of the form me, address those you shift to the form me, address those you shift to the form me, address those you shift to the form me, address the service of the form the service of the form the service of the service of the form the service of th	le method Informatic is system. 2099, 3921 m to trans V-2G to the mit electrification of the file 250 octronically and you can penalty, ructions for feess, and u enter in 15498, or 1s is shown i	of filling infon Returns Is See Pub. 1; 38e22, 549 amit paper Fe Internal Fonically. For more info not have For more in TIN of the the upon Inne 6 abour 1 line 6 abour 1 l	ormation Branch 1 Gevenue r electro rradion require radiormati formati	n returns seed of to file roved on Returns. Seed on Returns. This form of Forms person or	Wheel Wheel Witten Witten Wheel Whee	Title ► In to file. Fi In Forms 10 D13. In Form 548 FOR TO Fi all informs ving: Bur princip gency, or Be case of loc The case of loc T	ile Form 10 1997, 1098, 98, file by file ation return sal busines legal residant individuated in Arkansas, ware. Florida, na, Maine, lississippi. N iersey, New Jarolina, Chide Island. T	of my knowledge of my knowledge of my knowledge of 1099, 3921 May 31, 20 ms filed on pass, office dence in ual, is a. Georgia. He will be with the modern of	Date ws. 1, 3922, or 13. Use three	W-2G, file t Form 1096 e the follow he-line additions the Theorems Service	by February to the ving ress
inder pen ind compile in the compile	atties of perjete. Ctions r. The only nal Revenually through Forms 109 ally. 11, 3922, 5. e Form 10: ns, see Pu If you are r r/pe, you m ally but fail au may be the 2012 Gr the same as, 1099, 31 files any of the files are of files any of the files any of t	acceptable Service/shift to transition of the form and to the service/shift to transition of the form and the service/shift elel to do so, subject to eneral inst name, adds those you for the form me, address those you for the form me, address those you shift to the service of the form me, address those you shift to the form me, address those you shift to the form me, address those you shift to the form me, address the service of the form the service of the form the service of the service of the form the service of th	le method Informatic is system. 2099, 3921 m to trans V-2G to the mit electrification of the file 250 octronically and you can penalty, ructions for feess, and u enter in 15498, or 1s is shown i	of filling info of filling info of Returns I of See Pub. 1, 3822, 549 amit paper F el Internal F onically. Fo or more in or Certain Ir TIN of the The upper le W-2G, A fillin Illine 6 abo	ormation Branch 1 Gevenue r electro rradion require radiormati formati	n returns seed of to file roved on Returns. Seed on Returns. This form of Forms person or	Wheel Wheel Witten Witten Wheel Whee	Title ► n to file. Fi h Forms 10 D13. h Form 548 ere To Fi all informs ving: bur princip gency, or he case of loc ma, Arizona, schicut, Delan cky, Louisian cky, Louisian cky, New J o'ork, North C yiyania, Ribo yiyania, Ribo	ile Form 10 1997, 1098, 98, file by file ation return sal busines legal residant individuated in Arkansas, ware. Florida, na, Maine, lississippi. N iersey, New Jarolina, Chide Island. T	of my knowledge of my knowledge of my knowledge of 1099, 3921 May 31, 20 ms filed on pass, office dence in ual, is a. Georgia. He will be with the modern of	Date ws. 1, 3922, or 13. Use three	W-2G, file t Form 1096 e the follow he-line additions the Theorems Service	by February to the ving ress
inder pen ind compile in the compile	atties of perjete. Ctions r. The only nal Revenually through Forms 109 ally. 11, 3922, 5. e Form 10: ns, see Pu If you are r r/pe, you m ally but fail au may be the 2012 Gr the same as, 1099, 31 files any of the files are of files any of the files any of t	acceptable Service/shift to transition of the form and to the service/shift to transition of the form and the service/shift elel to do so, subject to eneral inst name, adds those you for the form me, address those you for the form me, address those you shift to the service of the form me, address those you shift to the form me, address those you shift to the form me, address those you shift to the form me, address the service of the form the service of the form the service of the service of the form the service of th	le method Informatic is system. 2099, 3921 m to trans V-2G to the mit electrification of the file 250 octronically and you can penalty, ructions for feess, and u enter in 15498, or 1s is shown i	of filling infon Returns Is See Pub. 1; 38e22, 549 amit paper Fe Internal Fonically. For more info not have For more in TIN of the the upon Inne 6 abour 1 line 6 abour 1 l	ormation Branch 1 Gevenue r electro rradion require radiormati formati	n returns seed of to file roved on Returns. Seed on Returns. This form of Forms person or	Wheel Wheel Witten Witten Wheel Whee	Title ► n to file. Fi h Forms 10 D13. h Form 548 ere To Fi all informs ving: bur princip gency, or he case of loc ma, Arizona, schicut, Delan cky, Louisian cky, Louisian cky, New J o'ork, North C yiyania, Ribo yiyania, Ribo	ile Form 10 1997, 1098, 98, file by file ation return sal busines legal residant individuated in Arkansas, ware. Florida, na, Maine, lississippi. N iersey, New Jarolina, Chide Island. T	of my knowledge of my knowledge of my knowledge of 1099, 3921 May 31, 20 ms filed on pass, office dence in ual, is a. Georgia. He will be with the modern of	Date ws. 1, 3922, or 13. Use three	W-2G, file t Form 1096 e the follow he-line additions the Theorems Service	by February to the ving ress
Inder penind compiled in the c	atties of perjete. Ctions r. The only nal Revenually through Forms 109 ally. 11, 3922, 5. e Form 10: ns, see Pu If you are r r/pe, you m ally but fail au may be the 2012 Gr the same as, 1099, 31 files any of the files are of files any of the files any of t	acceptable Service/shift to transition of the form and to the service/shift to transition of the form and the service/shift elel to do so, subject to eneral inst name, adds those you for the form me, address those you for the form me, address those you shift to the service of the form me, address those you shift to the form me, address those you shift to the form me, address those you shift to the form me, address the service of the form the service of the form the service of the service of the form the service of th	le method Informatic is system. 2099, 3921 m to trans V-2G to the mit electrification of the file 250 octronically and you can penalty, ructions for feess, and u enter in 15498, or 1s is shown i	of filling infon Returns Is See Pub. 1; 38e22, 549 amit paper Fe Internal Fonically. For more info not have For more in TIN of the the upon Inne 6 abour 1 line 6 abour 1 l	ormation Branch 1 Gevenue r electro rradion require radiormati formati	n returns seed of to file roved on Returns. Seed on Returns. This form of Forms person or	Wheel Wheel Witten Witten Wheel Whee	Title ► n to file. Fi h Forms 10 D13. h Form 548 ere To Fi all informs ving: bur princip gency, or he case of loc ma, Arizona, schicut, Delan cky, Louisian cky, Louisian cky, New J o'ork, North C yiyania, Ribo yiyania, Ribo	ile Form 10 1997, 1098, 98, file by file ation return sal busines legal residant individuated in Arkansas, ware. Florida, na, Maine, lississippi. N iersey, New Jarolina, Chide Island. T	of my knowledge of my knowledge of my knowledge of 1099, 3921 May 31, 20 ms filed on pass, office dence in ual, is a. Georgia. He will be with the modern of	Date ws. 1, 3922, or 13. Use three	W-2G, file t Form 1096 e the follow he-line additions the Theorems Service	by February to the ving ress

Internal Revenue Service 1099 and 1096 forms can be obtained from the Internal Revenue Service by calling 1-800-TAX-Form (1-800-829-3676). Additional instructions and information regarding Internal Revenue Service 1099 and 1096 forms are available in the *Forms and Publications* section of the Internal Revenue Service website at www.irs.gov.

Disposition of Property

The school must dispose of all unwanted property (furniture, equipment, and non-consumable supplies) in one of the following ways:

- 1. Use the property as a trade-in against the purchase price of another property acquisition.
- 2. Donate the property to another school under the authority of the Kanawha County Board of Education.
- 3. Send the property to the Crede Warehouse for final disposition by the Kanawha County Board of Education.

The school is not allowed to dispose of property by selling unwanted items.

All dispositions of any property considered to be a fixed asset must be reported to the Purchasing Department.

Loans

The school is not permitted to make cash loans to any source.

The school is not permitted to accept cash loans from any source.

School Support Organizations

All School support organizations (booster groups, PTO's, etc.) must be approved to exist by the school principal.

School support organizations are separate business entities from the school. Therefore, each school support organization must obtain a unique federal and state identification number to properly conduct business. School support organizations may not use the federal or state identification of the school for any purpose.

School support organizations do not automatically qualify for consumers' sales and use tax exempt status on purchases or sales in West Virginia. Specific requirements must be met by school support organizations to qualify from consumers' sales and use tax exemptions on purchases or sales. More information about tax exemptions can be found in sections 1-38 and 1-39 of the *Accounting Procedures Manual for the Public Schools in the State of West Virginia*.

Every school support organization must be officially organized with a set of published by-laws and be governed by an elected board of directors consisting of at least a president, a vice president, a secretary and a treasurer. Written minutes are to be prepared after each meeting of a school support organization and must be made available to anyone who is interested in them within a reasonable amount of time after each meeting. School support organizations must provide an annual financial report to the school principal at the end of each fiscal year.

School support organizations are responsible for maintaining an accurate and detailed accounting of all transactions to include, at a minimum, the following financial records:

- Cash receipts journal
- Detailed documentation supporting cash receipts
- Pre-printed checks with two signature lines
- Cash disbursements journal
- Detailed documentation supporting cash disbursements
- Monthly bank reconciliations
- Ticket reconciliation reports
- Fund raiser reports
- Annual financial reports

The Kanawha County Board of Education has the legal authority pursuant to the provisions of WVC §18-5-13(1), to examine the financial records of any school support organization, or to require the organization to provide the board with financial statements that have been examined by an independent accountant.

Additional information regarding school support organizations can be found in Chapter 2 of the Accounting Procedures Manual for the Public Schools in the State of West Virginia.

Discontinued Operations

All of the financial records of the school must be submitted to the Accounting Department at the end of the school year if the school is permanently closed by the Kanawha County Board of Education. The closing school should notify their bank to forward any additional bank statements to the Accounting Department so that the bank account(s) can be reconciled and subsequently closed.

Any remaining money in the General Fund of the closing school will be equitably distributed by the Accounting Department to the schools who will receive the students of the discontinued school.

Manual of Financial Records for Kanawha County Schools

Appendix A

Individual School Financial Review Checklist

Kanawha County Schools Individual School Financial Review Checklist

tem#		Yes	No	N/A
1	Is a copy of the Accounting Procedures manual for the Public Schools in the State of West Virginia maintained on file?			
_	Is a copy of the Manual of Financial Records for Kanawha County Schools maintained on file?			
3	Is a copy of the county board's policy(s) related to school finances maintained on file?			186
4	Does the principal understand that he/she is responsible for the financial management of the school?			
	Does the principal understand the importance of a well designed internal accounting control structure?			
6	Are monthly and annual financial statements prepared and filed for each fund?			
7	Are copies of the monthly and annual financial statements submitted to the chief school business official in a timely manner and made available for review at the school?			
8	Are all bank accounts located within the county?			
9	Are all bank accounts maintained by the school (checking and savings) authorized by the county board?			
	Do all bank accounts contain the Federal Employer Identification Number (FEIN) of the school?			
11	Do all bank accounts contain the name of the school and the fund?			177
	Do the principal and chief school business official have signature authority for every bank account maintained by the school?			
13	Are all bank statements presented unopened to the school principal immediately upon their receipt at the school?			
14	Does the principal open and review the bank statements and canceled checks for irregularities or unusual items?	[e]		
15	Are reconciliations conducted of all bank accounts as soon as possible after the bank statements are received?			
16	Are any differences noted between the school's checkbook balances and the bank statement balances resolved immediately?			
17	Upon the completion of the bank reconciliations, are the bank statements signed and dated by both the individual that preformed the reconciliation(s) and the school principal?			
18	Are all bank statements and canceled checks (including voided checks) retained and filed?			
700	Are all bank accounts in which school funds are deposited insured or has the bank either provided a bond or pledged securities to cover the maximum amount that is on deposit?			
20	Do all checks have pre-printed on them: the name of the school, the name of the fund, the school address, the check number, and the account number?			
21	Do the check forms for all funds provide spaces for two signatures?			
22	Are all funds in excess of the funds necessary to meet the schools current obligations nvested?			
23	Does the school maintain pre-numbered receipt forms?			5 TO 18
24	Does the school maintain a transaction journal?			100

Page 1 of 6

Principal's Initials	
----------------------	--

Schoo	l:			
ltem#		Yes	No	N/A
25	Does the school maintain purchase orders?			
26	Does the school maintain bank deposit slips?			75.5
	Does the school maintain monthly financial statements?			134
28	Does the school maintain annual financial statements?			
29	Are all accounting records adequately safeguarded against theft, casualty loss or unauthorized use?			
30	Are the following transactions posted in all transaction journals:			
	All receipts, including those that have been voided?			
t	All disbursements, included all checks that have been voided?			
(All interest earned?			
C	All bank charges?			
e	All transfers between accounts within a fund?			
	All transfers between depository and investment accounts?			
	Are all transactions posted to the appropriate transaction journal at least weekly?			
32	Does the school have a current business registration certificate?			
33	Is consumers sales tax collected on all taxable sales?			- Charles and Char
34	Are all sales tax collections remitted to the West Virginia Department of Tax and Revenue in a timely manner?			
35	Has a plan of corrective action for all reportable conditions noted in the school's audit/review report been submitted to the county board?			
	Are all reportable conditions corrected as soon as practical and in all cases within six (6) months of receipt of the report?			
	Are all school records maintained at the school and safeguarded at all times, unless otherwise directed by the county superintendent or his/her designee?			
38	Are all financial records including financial reports, transaction journals, cancelled checks, deposit slips, and bank statements retained for at least five (5) years?			
39	Are audit reports and annual financial statements retained permanently?			
40	Are all moneys collected from school activities remitted daily to the school principal or to the individual designated by the principal to be responsible for the funds?			
41	Are all monies collected reconciled to the detailed records supporting the collections?			
	Are all checks received by the school stamped on the back with a restrictive endorsement at the time of receipt?			
43	Are receipts written for all monies collected?			
44	Are all receipts pre-numbered and used in sequential order?			
1	Are receipts prepared in duplicate with the original provided to the individual from whom the monies were received?			
46	Are the following items included on all receipts written:	- SHANNE		
a	The date remitted?	TO THE REAL PROPERTY.		
b	The amount received?		-	
C	The name of the individual(s) from whom the monies are received?	-		
ď	The name of the individual who delivered the monies to the school office?		-	
е	The purpose of the collection?			
f	The fund and account for which the monies were received?	-	-	
li li	f detailed listings are used for collections from groups of students, are the lists provided to the principal or his/her designee at the time the monies are remitted?			
48	Are all voided receipts clearly marked "VOID" and retained and filed?			
4	tre all receipts written posted to the desired and filed?			

Are all receipts written posted to the transaction journal in numeric order and at least 49 weekly?

m#	Are the making of cash disbursements and the cashing of personal checks considered	Yes	No 	N
	Ounauthorized uses of cash collections?			
5	1 If a concession stand is operated by the school:	126011		
	Have local procedures been established to ensure that items purchased for resale are adequately safeguarded from theft, casualty loss or unauthorized use and that			
í	proceeds are receipted and deposited properly?			
	is a profit and loss statement prepared periodically?		—	
	If vending machines are maintained at the school:			
	Does a vendor restock the machine(s) and remove the sales proceeds; or;	****		
	Are vending machine reconciliation forms completed on a regular basis to properly account for the safeguard of inventory, the deposit of receipts and the profit/loss of evending machines?			\dagger
	If soft drinks are sold at a high school, have procedures been established to ensure that 75% of the profits are allocated by a majority vote of the faculty senate?			-
54	If fund raising activities are conducted by a school:			
	Does the principal approve all fundraising activities prior to the conducting of the			4
a	activities?			
b	Have local procedures been established to ensure that fundraising activities are conducted in a proper manner and that all proceeds are receipted and deposited into one of the schools depository accounts?			
С	Are payments made to vendors for merchandise purchased for resale made only with a check issued for that purpose?			
þ	Is a fund raising activity report prepared for each fund raising activity?			1
55	Are pre-numbered tickets used at school events in which an admission fee is charged or a donation accepted for admittance?			
56	Are reports prepared for each event that reconciles the total number of tickets sold to the total cash collections?			T
57	Are deposits made when collections exceed \$200 and at least weekly?			
	Have procedures been established to safeguard undeposited cash receipts from theft, casualty loss or unauthorized use?			
	Do deposit slips contain:			Æ
	The name of the school?			
	The bank account number?		·	anear
	The date the deposit slip was completed?			
	The series of receipt numbers comprising the deposit?			
	The total amount of cash included in the deposit?			
	A listing of the individual checks included in the deposit?			
	The total amount of the deposit?		-	
	· · · · · · · · · · · · · · · · · · ·			
60k	Are deposit slips prepared in duplicate and the original remitted to the bank and the copy retained in the school's files?			
r	When deposited checks are returned for insufficient funds (NSF), are adjusting entries made in the transaction journal to reduce the amount of funds recorded as having been eccived?			
62 r	Have procedures been established to provide guidance on the steps to be taken in ecovering funds from NSF checks?			
63 c	Are all checks deemed uncollectible reported annually to the chief school business official and a file maintained for each individual at the school?			
م 34 t	Are all purchases made in accordance with the purchasing procedures prescribed by he county board?			

item#	1	Yes	. No	N/
6	Are the purchases from the fund controlled in such a manner that unpaid bills and controlled in such a manner that unpaid bills and coutstanding obligations never exceed the available resources of the fund?			
66	Are pre-numbered purchase orders that require the signature of the school principal sused by the school for all purchases?			
	Are fully executed purchase orders obtained prior to the ordering of goods or services?	 	1	
	Are purchase orders prepared in duplicate with the original forwarded to the vendor and the second copy maintained in the school's files?			
	Are purchase orders retained and filed in numeric order?	†	 -	
	Are all disbursements made for the educational benefit of the students?	 	 	
	Are school funds never expended for flowers, gifts, banquets or service awards for school employees?	 -		
72	Are contributions to charitable or private non-profit organizations made only if a fund raiser is conducted specifically for that purpose?			
	Are donations received from private sources accounted for in a separate account within the school's general fund?			
	Are all disbursements made by a check?			
	Are checks made payable only to the individual or vendor to whom the payment is being made?			
	Have procedures been established that ensure that all goods have been received and			
76	services rendered prior to the school making payment for those goods and services?		İ	
	Are checks never made payable to cash?			
78	Are all checks and check stubs fully completed at the time that the check is being issued?			
79	Are Checks never signed in advance?	<u> </u>		
	Are the words "VOID" written on the face of the voided check and a new check written for the disbursement?			
81	Are voided checks and check stubs retained and filed?			
82	Are two signatures required on all checks issued; with one being that of the principal?			
83	Do all checks contain:			
a	The name of the school?			
b	The name of the fund?			
c/	The school's address?			
_ d	The check number?		<u></u>	
e	The account number?			
f	Two authorizing signature lines?	-		
g	The statement "Void After Six Months"?			
84 I	s itemized documentation maintained that supports all disbursements of school funds?			
	Are disbursements made only from invoices and not monthly statements?			Pubala
86 _/ 8	Have procedures been established that requires school personnel to verify the clerical and mathematical accuracy of all vendor invoices?			
	Are all invoices approved by the principal prior to payment being made?		··	Ad water
],	After payment has been made, are all invoices stamped with the following information and filed in a systematic manner?			
	Check Number?		III PARALITA	
	Pate Paid?			
_	Amount Paid?			STATE OF
	Approved By?			,,,,,,,,,,,,,,,,,,,,,,,,,,,,,,,,,,,,,,
	are all payments made by a school to individuals (other than those that can be clearly	- 1		W-1
89 id	dentified as an independent contractor) for services rendered paid through the county			

School	DI:			
Item #		Yes	No	NI/A
	board office?	63		N/A
	Are all payments made to independent contractors reported if required by IRS		<u> </u>	
	Oregulations on 1099-MISC statements?			.
	Are all checks issued posted in the transaction journal individually in numeric order?			31231
9:	Are all disbursements classified to the appropriate account(s) within the fund?			444 A.M.
9;	When a stop payment is made on a check that has been issued, are correcting journal sentries posted in the transaction journal?			
94	When a stop payment is made on a check that has been issued is the canceled check removed from the outstanding check list?			
9:	is a copy of the county board's travel regulations maintained at the school?			
96	Are travel expense reimbursements made to employees only upon their submission of an itemized statement signed by both the employee and the principal?			
97	Are all payments for travel expenses of students supported by an itemized statement that includes:			
e	The date and purpose of the trip?			
	The names of all students and chaperones on the trip?			
	The amounts paid?			
98	When travel funds are paid directly to students, is a verification form obtained from the student certifying their receipt of the funds?			
99	Are receipts obtained to support all travel disbursements made directly to vendors?			1
100	Are all travel statements signed and dated by the staff member in charge of the trip?			
101	Are all travel statements and supporting documentation remitted to the school principal or his/her designee in a timely manner?			
102	For trips in which cash advances are obtained, is the cash remaining at the conclusion of the trip remitted in a timely manner to the school principal and deposited immediately into one of the schools depository accounts?			
103	If a petty cash fund not to exceed \$50 is used by the school:			
а	is the fund adequately safeguarded from theft, casualty loss or unauthorized use?			<u> </u>
b	Do the cash and receipts in the fund always equal to the total amount of the fund established?	•		
С	Is the fund replenished only with a school check that is supported by itemized receipts and invoices and that is made payable to the principal?	·		
	Does someone independent of the custodian periodically count the fund and reconcile the contents to the established amount?		_	
	If starting change is needed for a cash drawer for a school event, is the check for			
104	change made payable to the principal, and is the change redeposited intact the day following the event?			
	Are all monies collected for the Child Nutrition Program accounted for in a sub-account			
	within the school's general current expense fund and remitted to the county board office on a monthly basis?	ļ		
	Does the Faculty Senate prepare and approve a budget annually that details how all		 -	Andreas Supplies
106	faculty senate funds are to be expended?			
	Are budget revisions made only with the approval of the faculty senate?			

Is the approval of the faculty senate budget and all revisions made a part of the minutes of the faculty senate meeting(s)?

110 Does the Faculty Senate utilize the \$200 per teacher legislative appropriation as

Are faculty senate expenditures made only in accordance with an approved faculty

109 senate budget?

School:		

Item#		Yes	No	N/A
	Make an allotment of \$100 to each teacher, counselor and librarian for expenditure during	TC3	INO	IN/A
	the instructional year for academic materials, supplies or equipment which, in the judgment			
	of the individual will assist him/her in providing instruction?			
ŀ	Expend the remaining \$100 only for academic materials, supplies or equipment?	Bong and	NAME OF TAXABLE PARTY.	
	Are teachers counselors and librarians required to submit receipts for all purchases made			
111	with the \$100 allotment?			
	If the \$100 allotment made to each teacher, counselor and librarian is not fully exhausted			
112	during the instructional year, are the funds returned to the faculty senate?			
	Are faculty senate funds never expended for flowers, gifts, banquets or service awards for			
113	school employees?			
	Have procedures been established to ensure that all school support organizations are			
114	approved by the county board to conduct fundraising activities in the name of the school?			
	Are al school support organizations required to notify the principal prior the their conducting			
115	a fund raising activity?			
	Does the principal receive 2 copies of the annual financial statements prepared by each			
116	school support organization?			
	If booster organizations operate concession stands, are they required to prepare and submit			
117	reports that reconcile sales, inventories, and profits?			
	If the school enters into an agreement with the West Virginia Secondary Schools Athletic	W-18-		
118	Commission to conduct tournaments on their behalf:			
	Has the school established a separate sub-account in the transaction journal to account for all	No. of Concession, Name of Street, or other Publisher, Name of Street, Name of Street, or other Publisher, Name of Street, or other Publisher, Name of Street, Nam		
а	collections and expenditures made as a result of the tournament?			
	Are all proceeds received from the tournament deposited intact into one of the schools			
b	depository accounts?			
	Are all expenses associated with the tournament paid by check from the appropriate			
С	account?			
	Are all individuals who render services during the tournament paid through the normal			_
	payroll process at the central board office unless it can be clearly shown that the individual is			
	an independent contractor in accordance with the criteria established by the Internal			
	Revenue Service?			
119	Is an inventory maintained of all athletic uniforms, equipment and other team merchandise?		_	-
0	boes the school require that all items provided to athletes and coaches be returned at the			_
120	end of the season?			
	Are all persons working at the school (full time, part time, substitute, or otherwise)			
121	supervised by someone other than an immediate family member?			
	Is the Manual of Financial Records for Kanawha County Schools 7th Edition maintained at the			
122	school?			
123	Is the yearly audit report maintained at the school?			CALL C.
	Were all building permits received and approved from Facilities Planning for work done in		-	BE COM
124	your building?			

By signing below and initialing each page of this checklist, I indicate that I have provided answers for all of the questions on this checklist for my school. I understand that I am responsible for the fiscal management of my school, including all items addressed by questions on this checklist.

Signature of		
Principal	Date	

Manual of Financial Records for Kanawha County Schools

Appendix B

Forms

TEACHERS CASH RECEIPTS SUMMARY

School	Date	
activity		
ame of Club or Organization (If Applicable)		
Student's Name	Cash Check	Amount Collected
1.		\$
2.		48.41
3.		
1.		
5		
3	_	
7	_	(0-
В		W
9	_	-
0.		
1		The second second
2.	_	
3	- 4	
4	_	900
5		
6		
7		
8		
9		
0	_	
1		
2		
3.		
4		
5		
	Total Checks	\$
	Total Cash	
	Total Collected	\$
hereby certify that this is an accurate and complete record f all transactions for the activity noted above.		
Teachers Signature Date	Office Personnel Signature	Receipt

KANAWHA COUNTY SCHOOLS PETTY CASH REGISTER

SCHOOL NAME	
-------------	--

SCHOOL YEAR

Date	Payee	Receipts	Disbursements	Balance	Description

KANAWHA COUNTY SCHOOLS INVESTMENT CONTROL REGISTER

	Balance									
	Withdrawals									
	Deposits									
Bank Name School Year	Service Charges									
	Interest Earned									
	Approval									
	Description									
ccount Name	Date									

Kanawha County Schools Game Officials Payment Approval Form

School Name	Opposing Team Name	ame
Name of Sport	Date of Event	
Please issue a check to the following individ	Please issue a check to the following individuals who performed services as game officials for the event described above:	ils for the event described above:
Name of Game Official	Check Number Check Amount	Signature of Game Official
Coach (Signature Required)	ired)	Date
Principal (Signature Requ	Required)	Date

FUND RAISER INVENTORY RECONCILIATION FORM

- H - Anticipated Proceeds	(F x G)	
- G - Sales Price		
- F - Items Sold	(D-E)	
- E - Ending Inventory		
- D - Items Available	(B + C)	
- C - Items Purchased		Page Only applicable)
- B - Beginning Inventory		ns sold for This or All Pages (if and Raising Activity
- A -		Subtotal - Fund Raiser's items sold for This Page Only * Grand Total - Fund Raiser for All Pages (if applicable) * 1. Money Collected from Fund Raising Activity * 2. Grand Total for Fund Raising Activity * 3. Overage or (Shortage) Prepared By: Date

KANAWHA COUNTY SCHOOLS FUND RAISER PROFIT/(LOSS) STATEMENT

For The Period/_	/ Through		_
SCHOOL NAME:			-
CLUB OR ORGANIZATION NAME:			e e
PRODUCT TO BE SOLD:			
VENDOR PURCHASED FROM:			
COST PER ITEM: \$	SALES PRICE PE	ER ITEM \$	
Cash Receipts:			
Description Merchandise Sales:		Amount	
Donations:			
TOTAL Cash Receipts		-	
Cash Disbursements:			
Description Cost of Merchandise Sold: Cost of Prizes awarded:	Check Number(s)		
TOTAL Cash Disburseme	nts	-	
GROSS PROFIT/(LOSS)		_	
LESS: Sales Tax Collected (If Applicable)		-	
NET PROFIT/(LOSS)		-	
Preparer's Signature		Date	
Principal's Signature		Date	

KANAWHA COUNTY SCHOOLS INDIVIDUAL SCHOOL COMPREHENSIVE BUDGET SUMMARY

SCHOOL NAME

SCHOOL YEAR

SENDER SENATE BUGGET TITLE 1 GROUPS GROUPS GRANTS ALLOCATION ALLOCATION TITLE 1 GROUPS GROUPS GRANTS GRANTS GROUPS		IOOHO a	ATO/OTO	POOCTED		REVENUES	DANDA		OTHER (liet)	
ing Balance Ing Balance MY Ser Stimated Revenues Ing Balance MSES: Ing Balance Oom Supplies Ing Balance Oom Supplies Ing Balance Coop of Equipment Ing Balance Supplies Ing Balance Coop of Equipment Ing Balance Coffice Supplies Ing Balance Office Supp		GENERAL	SUPPORT GROUPS	SUPPORT GROUPS	GRANTS	SENATE ALLOCATION	BUDGET ALLOCATION	TITLE 1	OTHER (IISt)	TOTAL
Year Estimated Revenues Fee Estimated Revenues Sudgeted Revenues Fee Estimated Revenues Om Supplies Fee Equipment Supplies Fequipment Supplies Fee Equipment Office Equipment Fee Equipment If Transportation Field Supplies Office Equipment Fee Equipment Field Supplies Fee Express If Clubs/Classes Fee Expresse If Clubs/Classes Fee Expresse (mist = 0)	ing Balance									
Suggeted Revenues (See See See See See See See See See See	t Year Estimated Revenue									
SES: Own Supplies Own Supplies	3udgeted Revenues									
oon Supplies Equipment Supplies Equipment Supplies Red and a contract of a contr	ISES:									
Supplies Cubic depriment Supplies Confice Supplies Office Equipment Confice Equipment Office Equipment Confice Equipment In Transportation is all Supplies Confice Equipment In Transportation is Supplies Confice Equipment Ass Ass Ass <td< td=""><td>oom Supplies</td><td></td><td></td><td></td><td></td><td></td><td></td><td></td><td></td><td></td></td<>	oom Supplies									
Supplies Equipment Supplies Equipment Rental Office Supplies Office Equipment Equipment IT Transportation Its Supplies Oks oks Senate - Teachers Senate - Teachers Senate - School Senate - School Senate - School Ss Its Clubs/Classes 4 Clubs/Classes Its Clubs/Classes 4 Clubs/Classes Its Clubs/Classes 4 Clubs/Classes Its Clubs/Classes 4 Clubs/Classes Its Clubs/Classes	oom Equipment									
Equipment Supplies Supplies Coffice Equipment Office Equipment Coffice Equipment If Supplies Coffice Equipment Senate - Teachers Senate - School Senate - School Coffice Equipment Senate - School Coffice Equipment Senate - School Company Senate - School Company Senate - School Company Sudgeted Expenses Company	Supplies									
Supplies Supplies Rental Common and a comm	Equipment									
Rental Office Supplies Office Equipment of Transportation at Supplies soks Coffice Equipment Coffice Equipment Senate - Teachers Senate - School Senate - School state -	Supplies									
Office Supplies Coffice Equipment It Tansportation Is Supplies Is Supplies Is Supplies Is Supplies Is Supplies Senate - Teachers Senate - School Is Senate - School Is Senate - School Is Sudgeted Expenses Is Senate - School Is Sudgeted Expenses Is Sudgeted Expenses In Expenses (must = 0) In I	Rental									
Office Equipment In any ordation ial Supplies In any ordanic oks In any ordanic senate - Teachers In any ordanic Senate - School In any ordanic ss In any ordanic t Clubs/Classes In any ordanic st	Office Supplies									
Transportation Italian	Office Equipment									
Supplies	t Transportation									
oks oks senate - Teachers Senate - School s Clubs/Classes t Clubs/Classes Clubs/Classes Clubs/Classes t	al Supplies									
Senate - Teachers Senate - Teachers Senate - School Senate - School s Clubs/Classes clubs/Classes Clubs/Classes udgeted Expenses Clubs/Classes udgeted Expenses (must = 0) Clubs/Classes	oks									
Senate - Teachers Senate - School Senate - School Senate - School Clubs/Classes Senate - School Clubs/Classes Senate - School Indigeted Expenses (must = 0) Senate - School	velopment									
Senate - School	Senate - Teachers									
Clubs/Classes clubs/Classes udgeted Expenses e - Expenses (must = 0)	Senate - School									
Clubs/Classes udgeted Expenses e - Expenses (must = 0)										
Clubs/Classes Clubs/Classes udgeted Expenses Expenses (must = 0)										
udgeted Expenses Expenses (must = 0)	Clubs/Classes									
udgeted Expenses Expenses (must = 0)										
udgeted Expenses Expenses (must = 0)										
udgeted Expenses										
udgeted Expenses										
udgeted Expenses										
udgeted Expenses										
udgefed Expenses Le - Expenses (must = 0)										
udgeted Expenses le - Expenses (must = 0)										
ie - Expenses (must = 0)	udgeted Expenses									
	e - Expenses (must = 0)			4						

VENDING MACHINE INVENTORY RECONCILIATION FORM

		Ν	Month/Year			Page	Jo
- A - Item Description	- B - Beginning Inventory	- C - Items Purchased	- D - Items Available (B + C)	- E - Ending Inventory	- F - Items Sold (D - E)	- G - Sales Price	- H - Sales (F x G)
							↔
Subtotal - Vending Machine Sales for This Page Only * Grand Total - Vending Machine Sales for All Pages	le Sales for This	Page Only All Pages					
* 1. Money Collected from Vending Machine Sales	/ending Machine	e Sales					8
 2. Grand Total Vending Machine Sales 3. Overage or (Shortage) 	achine Sales						
Prepared By:		Date					
		Cale	•	If more than 1 sheet is needed enter an amount on	ahaan si taada	d enter an an	on furior
Approved by.	Principal	Date		last page only		, comp	

KANAWHA COUNTY SCHOOLS INDIVIDUAL SCHOOL FACULTY SENATE BUDGET SUMMARY

SCHOOL NAME

SCHOOL YEAR

	Variable Control of the Control of t	REVENUES	
	FACULTY SENATE	FACULTY SENATE	
	TEACHERS	SCHOOL	TOTAL
Beginning Balance			
Current Year Estimated Revenue			
Total Budgeted Revenue			
EXPENSES:			
Individual Teachers - Academic Materials			
Individual Teachers - Miscellaneous	***************************************		
Classroom Supplies			
Classroom Equipment			
Library Supplies			
Library Equipment			
Copier Supplies			
School Office Supplies			
School Office Equipment			
Other (list)	-8		
Other (list)	-0		
Other (list)			
Other (list)			
Other (list)	-		
Other (list)	-		
Other (list)	-		
Other (list)	_		
Total Budgeted Expenses			
Revenue - Expenses (must = 0)			

KANAWHA COUNTY SCHOOLS TICKET RECONCILIATION FORM

SCHOOL:		DAT	E:		
EVENT:					
Ticket Sales:	Number of Tickets Sold		Price Per <u>Ticket</u>		Sales
Reserved Tickets:					
Ending Ticket Number					
Less: Beginning Ticket Number					
Total Reserved Tickets Sold		_ x _		_= -	
Adult Tickets:					
Ending Ticket Number		_			
Less: Beginning Ticket Number					
Total Adult Tickets Sold		_ x _		_= _	
Student Tickets:					
Ending Ticket Number		2			
Less: Beginning Ticket Number					
Total Student Tickets Sold		_ × _		_= -	
Other Tickets:					
Ending Ticket Number					
Less: Beginning Ticket Number					
Total Other Tickets Sold		_ × .		_= -	
Total Sales					
		-		-	
Reconciliation of Ticket Sales to Mon	ey Collected	:			
Money Collected From Ticket Sales				_	
Grand Total Sales - All Tickets				_	
Overage or (Shortage)				-	
Total Money Submitted for Deposit:					
Beginning Cash Balance (Change)				_	
Money Collected From Ticket Sales				_	
Total Money Submitted for Deposit				-	
Ticket Seller			Pr	incipal	

Kanawha County Schools General Fund Cash Reconciliation Form

	(K) List of Depos	
(C) Monthly Disbursements Per General Journal (D) End of Month Balance Per General Journal (A+B-C) (E) End of Month Balance Per Checking Account Bank Statement (F) Deposits in Transit (Total from K) (G) Outstanding Checks (Total from J) (H) Reconciling Items (Total from L) (I) End of Month Balance Per Reconciled Checking Account (E+F-G+/-H) (J) List of Outstanding Checks: (J) Outstanding Checks Continued		
C) Monthly Disbursements Per General Journal D) End of Month Balance Per General Journal (A+B-C) E) End of Month Balance Per Checking Account Bank Statement F) Deposits in Transit (Total from K) G) Outstanding Checks (Total from J) H) Reconciling Items (Total from L) J) End of Month Balance Per Reconciled Checking Account (E+F-G+/-H) (J) List of Outstanding Checks: (J) Outstanding Checks Continued		
D) End of Month Balance Per General Journal (A+B-C) E) End of Month Balance Per Checking Account Bank Statement F) Deposits in Transit (Total from K) G) Outstanding Checks (Total from J) H) Reconciling Items (Total from L) J) End of Month Balance Per Reconciled Checking Account (E+F-G+/-H) (J) List of Outstanding Checks: (J) Outstanding Checks Continued		
E) End of Month Balance Per Checking Account Bank Statement F) Deposits in Transit (Total from K) G) Outstanding Checks (Total from J) H) Reconciling Items (Total from L) J) End of Month Balance Per Reconciled Checking Account (E+F-G+/-H) (J) List of Outstanding Checks: (J) Outstanding Checks Continued		
F) Deposits in Transit (Total from K) G) Outstanding Checks (Total from J) H) Reconciling Items (Total from L) J) End of Month Balance Per Reconciled Checking Account (E+F-G+/-H) (J) List of Outstanding Checks: (J) Outstanding Checks Continued		
G) Outstanding Checks (Total from J) H) Reconciling Items (Total from L) End of Month Balance Per Reconciled Checking Account (E+F-G+/-H) (J) List of Outstanding Checks: (J) Outstanding Checks Continued		
H) Reconciling Items (Total from L) End of Month Balance Per Reconciled Checking Account (E+F-G+/-H) (J) List of Outstanding Checks: (J) Outstanding Checks Continued		
(J) List of Outstanding Checks: (J) Outstanding Checks Continued		
(J) List of Outstanding Checks: (J) Outstanding Checks Continued		
(4) -14.4.		
		its in Transit
	#\\! / D	
	(L) List of Recor Description	Amount
		4

Manual of Financial Records for Kanawha County Schools

Appendix C

Instructions for Completing Forms and Reports

Kanawha County Schools Instructions for Preparing a General Fund Cash Reconciliation Form

- 1. Enter the Month and Year that you are reconciling on the corresponding lines.
- 2. Enter the Beginning of Month Balance Per General Journal (Item A). The beginning of month balance is the total of the Beginning Book Balance column on the Monthly Financial Statement (#7 report from General Fund program). This should equal the End of Month Balance Per General Journal (Item D) from the cash reconciliation from for the previous month.
- 3. Enter the Monthly Receipts Per General Journal (Item B). The monthly receipts total is the grand total of the Net Monthly Receipts column of the General Journal Summary (#6 report from General Fund program).
- 4. Enter the Monthly Disbursements Per General Journal (Item C). The monthly disbursements total is the grand total of the Net Monthly Disbursement column of the General Journal Summary (#6 report from General Fund Program).
- 5. Enter the End of Month Balance Per General Journal (Item D). The ending balance is the grand total of the Balance column of the General Journal Summary (# 6 report from the General Fund Program). Verify that this total is equal to Item A + Item B Item C.
- 6. Enter the End of Month Balance Per Checking Account Bank Statement (Item E). This is the ending balance on the ban statement for the month that you are reconciling.
- 7. Enter the Deposits in Transit (Item F). This is the total of Section K.

Section K should be completed as follows:

List the receipt ticket numbers comprising the deposits in the Receipt Ticket No. column and the deposit amounts in the Amount column.

The deposits in transit are determined by comparing deposit slips with deposits that have appeared on the bank statement. If a deposit does not appear on the bank statement, then it is a deposit in transit.

8. Enter the Outstanding Checks (Item G). This is the total of Section J.

Section J should be completed as follows:

List the check numbers in the Check Number column and the check amounts in the Amount column. If there are more than 36 outstanding checks, list the additional check numbers and amounts on a separate sheet and attach the list to the cash reconciliation. Enter "List Attached" in the Check Number column and enter the total amount of the list in the Amount column.

The outstanding checks are determined by comparing checks written with checks that have appeared on the bank statement. Checks that have been written but have not appeared on the bank statement are outstanding.

A convenient method to determine outstanding checks involves the following two steps:

- A. Compare the outstanding checks from the cash reconciliation form for the previous month to the bank statement for the month that you are reconciling. If the checks do not appear on the bank statements, then they are still outstanding and should be listed on the cash reconciliation form for the current month.
- B. Compare the list of General Journal Disbursements (# 6 report from General Fund Program) for the month that you are reconciling to the bank statement. If the checks listed do not appear on the bank statement, then they are outstanding and should be listed on the cash reconciliation form for the current month.
- 9. Enter any Reconciling Items (Item H). This is the total of Section L.

Section L should be completed as follows:

List a description of the item in the Description column and the amount of the item in the Amount column. Enter the amounts as they would apply to the bank statement balance as illustrated in the following examples:

- A. Interest appears on the bank statement which has not been posted to the General Journal. This interest must be deducted from the bank statement balance for reconciliation purposes. Therefore, it should be entered in the Reconciling Items as a negative number.
- B. A bank charge for check printing appears on the bank statement which has not been posted to the General Journal. This charge must be added to the bank statement balance for reconciliation purposes. Therefore, it should be entered in the Reconciling Items as a positive number.
- 10. Enter the End of Month Balance Per Reconciled Checking Account (Item 1). This is calculated as follows:

Item E + Item F - Item G +/- Item H

- 11. Enter the End of Month Reconciled Checking Balance (Item 1). This is the balance from the checkbook or check register. Verify that it equals the End of Month Balance per Reconciled Checking Account (Item 1). If you do not have any type of investment accounts, this will also equal the End of Month Balance Per General Journal (Item D).
- 12. Enter the End of Month Reconciled Investment Account Balances (Item 2). This is the balance from the investment control register(s). This balance should also reconcile to the bank statement(s) for the investment(s). If you do not have any type of investment accounts, you do not need to make an entry for this item.

13. Enter the End of Month Reconciled Cash Balance (Item 3). This is calculated as follows:

- 14. Compare the End of Month Reconciled Cash Balance (Item 3) with the End of Month Balance Per the General Journal (Item D). These items must equal. If the items do not equal, there is an error in the cash reconciliation.
- 15. Sign and date the form on the "Prepared by:" line.
- 16. Submit the General Fund Cash Reconciliation Form, the bank statement, and the Monthly Financial Report (# 7 from General Fund program) to the principal. The principal should review the forms and sign and date the General Fund Cash Reconciliation Form on the "Reviewed by:" line.
- 17. File the General Fund Cash Reconciliation Form with the corresponding bank statement in the records for the current school year.

Kanawha County Schools Instructions for Preparing a Ticket Reconciliation Form

Prior to Beginning Ticket Sales for the Event:

- 1. Enter the school name, date of the event, and description of the event on the corresponding lines.
- 2. Enter the beginning ticket number for each type of ticket sold in the column labeled *Number of Tickets Sold* on the line(s) labeled *Less: Beginning Ticket Number*.
- 3. Enter the price of each type of ticket sold in the column labeled *Price per Ticket* on the corresponding line(s) for each type of ticket.
- 4. Enter the amount of start-up cash (if any) used to make change for the event on the line labeled *Beginning Cash Balance (Change)*.

After Ticket Sales are Completed for the Event:

- 5. Enter the ending ticket number for each type of ticket sold in the column labeled *Number of Tickets Sold* on the line(s) labeled *Ending Ticket Number*.
- 6. Subtract the beginning ticket number from the ending ticket number for each type of ticket sold and enter the result in the column labeled *Number of Tickets Sold* on the line(s) labeled *Total (type of ticket) Tickets Sold*.
- 7. Multiply the total ticket sold (step 6) by the price per ticket (step 3) for each type of ticket sold and enter the result in the column labeled *Sales* on the corresponding line(s) for each type of ticket.
- 8. Add the total tickets sold (step 6) for each type of ticket sold and enter the result in the column labeled *Number of Tickets Sold* on the line labeled *Total Sales*.
- Add the sales (step 7) for each type of ticket sold and enter the result in the column labeled Sales on the line labeled Total Sales and also on the line labeled Grand Total Sales – All Tickets.
- 10. Count the total cash on hand and enter the result on the line labeled *Total Money Submitted* for Deposit.
- 11. Subtract the beginning cash balance (step 4) from the total money submitted for deposit (step 10) and enter the result on both of the lines labeled *Money Collected from Ticket Sales*.
- 12. Subtract the grand total sales all tickets (step 9) from the money collected from ticket sales (step 11) and enter the result on the line labeled *Overage or (Shortage)*.
- 13. Sign the ticket reconciliation form on the line labeled Ticket Seller, and submit the form along with the total cash on hand to the school principal for his/her review and signature.

Kanawha County Schools Instructions for Preparing the Individual School Faculty Senate Budget Summary Form

- 1. Enter the school name and the school year for which the budget is being prepared on the corresponding lines.
- 2. Enter the previous year ending balance on the line labeled *Beginning Balance* in both the *Faculty Senate Teachers* and the *Faculty Senate School* columns. Beginning Balance amounts for the faculty senate teachers account and the faculty senate school account are obtained from the School's Annual Financial Report for the previous school year.
- 3. Enter the estimated revenue on the line labeled *Current Year Estimated Revenue* in both the *Faculty Senate Teachers* and the *Faculty Senate School* columns. Revenue amounts are calculated by multiplying the number of eligible teachers by \$100 (teacher) and \$100 (school).
- 4. Enter the total of the beginning balance amount plus the current year estimated revenue amount on the line labeled Total Budgeted Revenue in both the *Faculty Senate Teachers* and the *Faculty Senate School* columns.
- 5. Enter the total of the beginning balance, current year estimated revenue, and the total budgeted revenue lines in the *Total* column. Verify that the total of the beginning balance line plus the total of the current year estimated revenue line equals the total of the total budgeted revenue line.
- 6. Enter the amount of either Faculty Senate Teacher money (1st column) or Faculty Senate School money (2nd column) that has been allocated to individual teachers to spend for academic materials, supplies, or equipment on the line labeled Individual *Teachers Academic Materials*.
- 7. Enter the amount of Faculty Senate Teacher money (1st column) allocated to individual teachers that will be spent on non-academic items which will enhance student behavior, increase academic achievement, improve self-esteem, or address problems of students at risk on the line labeled *Individual Teachers Miscellaneous*. Because Faculty Senate School money can only be used to purchase academic materials, that column is blocked out for this expense line item.
- 8. The net 7 estimated expense line items represent the respective total amounts of Faculty Senate School money to be spent by the Faculty Senate as a group for each of the expense categories. Enter the amounts budgeted for each category on the corresponding expense line. Because Faculty Senate Teacher money is allocated to individual teachers to be spent at their discretion, that column is blocked out for these expense line items.
- 9. The remaining estimated expense line items represent other expense items which might be unique to each school's Faculty Senate. A description of the expense should be entered on the appropriate line as well as an amount in the appropriate column(s).
- 10. Enter the total of all the expense lines on the line labeled *Total Budgeted Expenses* for both the *Faculty Senate Teachers* and the *Faculty Senate School* columns.
- 11. Enter the total of each expense line in the Total column. Verify that the total of the expense lines equal the total of the budgeted expenses line.
- 12. Verify that *Total Budgeted Expenses* line equals the *Total Budgeted Revenue* line in all three columns.
- 13. Subtract the total budged expenses from the total budgeted revenue and enter the result on the line labeled *Revenue Expenses* for all three columns. This lien must equal zero in all columns to indicate a "balanced" budget.

Kanawha County Schools Instructions for Preparing a Vending Machine Inventory Reconciliation Form

Column A ITEM DESCRIPTION

Enter a detailed description of each snack item sold through a vending machine.

Column B BEGINNING INVENTORY

Enter the total number of each vending machine snack item on hand at the school at the beginning of the month.

Column C ITEMS PURCHASED

Enter the total number of each vending machine snack item purchased during the month.

Column D ITEMS AVAILABLE

Enter the total number of each vending machine snack item available for sale during the month. (Add the amount listed in Column B to the amount listed in Column C for each vending machine snack item. Enter the result in column D.)

Column E ENDING INVENTORY

Enter the total number of each vending machine snack item on hand at the school at the end of the month.

Column F ITEMS SOLD

Enter the total number of each vending machine snack item sold during the month. (Subtract the amount listed in Column E from the amount listed in Column D for each vending machine snack item. Enter the result in Column F.)

Column G SALES PRICE

Enter the total monthly sales for each vending machine snack item. (Multiply the number listed in Column F by the amount listed in Column G for each vending machine snack item. Enter the result in Column H.) All amounts entered in Column H must be added downward to produce total monthly sales from all vending machine snack items.

Line 1 – Enter the total amount of money collected during the month from the sale of all vending machine snack items. This amount must be fully supported by identifiable receipt tickets.

Line 2 – Enter the grand total vending machine sales for the month.

Line 3 – Enter the cash overage or the cash shortage from the sale of snack items through vending machines. (Subtract the amount listed on line 2 from the amount listed on line 1. Enter the result on line 3.)

NOTE: All money (except money used for change) must be emptied from each vending machine on the last day of each month in order for the Vending Machine Inventory Reconciliation Form to reconcile. In addition, all vending machine snack items must be counted at that time.

Kanawha County Schools Instructions for Preparing the Individual School Comprehensive Budget Summary Form

Step 1 - Beginning Balance

List the beginning balances (if any) for all funding sources on the *Beginning Balance* line. Beginning balances for the current year would be equal to ending balances for the prior year. Beginning balances reflect the "carryover" or excess of revenue over expenses from the previous year.

Step 2 – Current Year Estimated Revenue

Enter the expected revenue for the current year for each funding source on the *Current Year Estimated Revenue* line. Expected revenues can be based on estimates from previous years, from projections developed for the current year, or from actual current year budget or grant documents.

Step 3 – Total Budgeted Revenues

Add the *Beginning Balance* amount to the *Current Year Estimated Revenue* amount for each funding source and record the total on the *Total Budgeted Revenues* line.

Step 4 – Total Revenues

Record the total for each revenue line in the *Total* column. Verify that the *Total Beginning Balance* plus the *Total Current Year Estimated Revenue* equals the *Total Budgeted Revenues*.

Step 5 - Expenses

Determine the types and amounts of estimated expenses for each funding source column and record the amounts on the appropriate line(s). List additional types of expenses on the "Other" lines as needed. Estimated expenses can be determined by reviewing current year budget documents or expenditures for the past year.

Step 6 – Total Budgeted Expenses

Add the expense line item amounts for each revenue source column and record the result on the *Total Budgeted Expenses* line.

Step 7 – Total Expenses

Record the total for each expense line in the *Total* column. Verify that the *Total Budgeted Expenses* line total equals the sum of the other expense line totals.

Step 8 – Revenue – Expenses

Subtract the *Total Budgeted Expenses* line form the *Total Budgeted Revenues* line for each revenue source column and record the result on the *Revenue – Expenses* line. The result should always be zero to indicate a "balanced budget".