
Lab Safety Project

TEAM PROJECT:


Make a lab <u>safety video</u> with a total of up to 4 students. Demonstrate each of the lab rules. It can be funny or serious.


INDIVIDUAL PROJECTS:

1. Make a game board with all the lab safety rules.



2. Make a comic strip story with all the lab safety rules.





unless given permission.



- 3. Make an art project that shows all the lab rules.
 - a. Paint
 - b. Cut out magazine pictures.
 - c. Drawings
 - d. Etc. <u>use what you're great at and show it off.</u>
- 4. Digital Make a slideshow with memes for each safety rule



Laboratory Safety Rules

- 1. Read all directions before beginning a lab assignment.
- 2. Do not touch or handle equipment or chemicals until you are instructed.
- 3. Do not perform experiments without permission.
- 4. Wear safety goggles and aprons when required.
- 5. Clean work area when lab assignment is completed.
- 6. Know the location of safety equipment.
- 7. Wash your hands after performing all experiments.
- 8. Do not distract others during laboratory assignments. No horseplay!
- 9. Properly unplug electrical equipment. Don't pull on the cord!
- 10. Report all accidents to teacher immediately.
- 11. Tie back long hair and don't wear dangling jewelry or loose clothes.
- 12. Do not touch, taste, or smell chemicals unless given permission.
- 13. Do not use chipped or cracked glassware.
- 14. Never leave an experiment unattended.
- 15. Do not point anything being heated at yourself or anyone.
- 16. Use tongs or gloves to move heated objects, not bare hands.