


rekenrek dot paper



Lesson 1:

Describe the systematic construction of flat shapes using ordinal numbers.

© 2014 Common Core, Inc. All rights reserved. commoncore.org



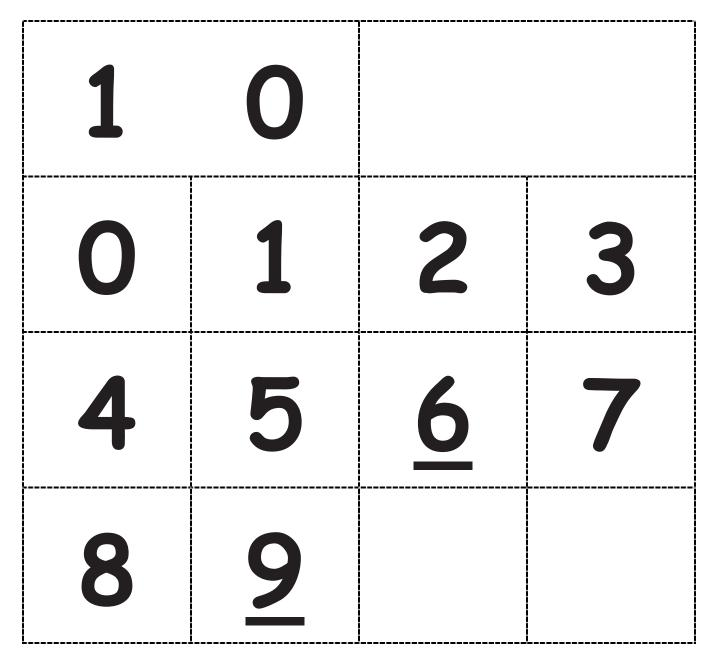
shapes of triangles, rectangles, squares, hexagons, and circles



Lesson 1:

Describe the systematic construction of flat shapes using ordinal numbers.

Numerals



hide zero cards (numeral side) (Copy double-sided on cardstock with 5-groups page, and cut.)



5-Groups

•••		•	
	••••		
		••••	••••

hide zero cards (5-groups side) (Copy double-sided on cardstock with numerals page, and cut.)



Build flat shapes with varying side lengths and record with drawings.

Name \_\_\_\_\_

Date \_\_\_\_\_

Add. Color the blocks using the code for the total.

1-RED	2-ORANGE	3-YELLOW
4–GREEN	5-BLUE	

0 + 1	1 + 1	2 + 1	3 + 1	4 + 1
0 + 2	1 + 2	2 + 2	3+ 2	
0 + 3	1 + 3	2 + 3		
0 + 4	1 + 4			
0 + 5				

color by answer addition



Lesson 3:

Name

Date \_\_\_\_\_


Subtract. Color the blocks using the code for the difference.


0-PURPLE	1-RED	2-ORANGE	3—YELLOW
4–GREEN	5-BLUE		

1 - 0	2 - 0	3 - 0	4 - 0	5 - 0
1 - 1	2 - 1	3 - 1	4 - 1	5 - 1
	2 - 2	3 - 2	4 - 2	5 - 2
		3 - 3	4 - 3	5 - 3
			4 - 4	5 - 4
				5 - 5

color by answer subtraction







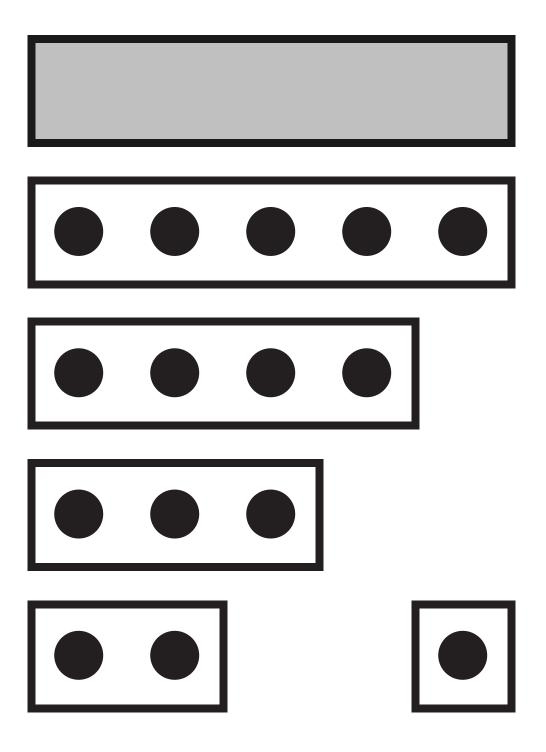
4-dot puzzle cards



Lesson 4:

Describe the relative position of shapes using ordinal numbers.

© 2014 Common Core, Inc. All rights reserved. commoncore.org




5-dot puzzle cards



Lesson 4:

Describe the relative position of shapes using ordinal numbers.



shapes



Lesson 4:

## I Can Make New Shapes!

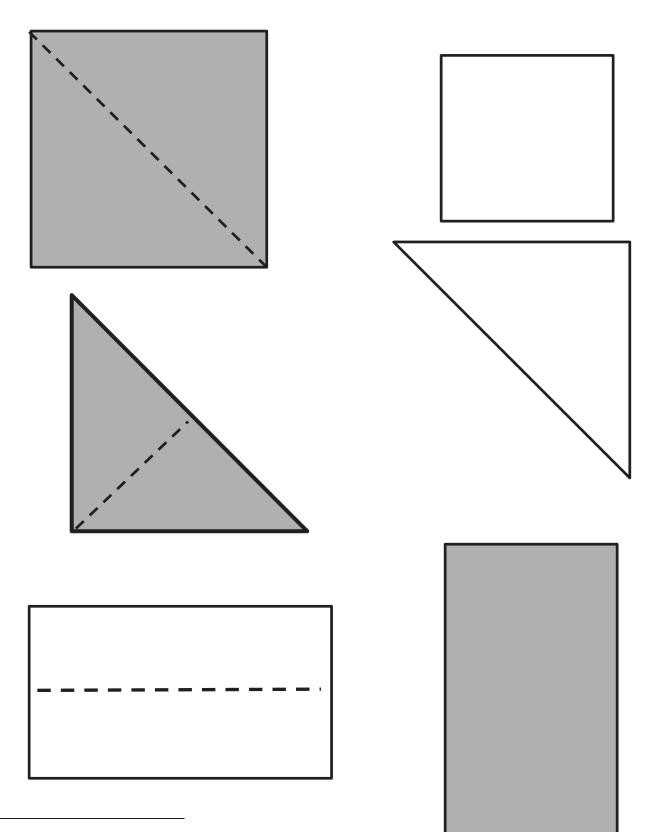
I can make new shapes recording sheet



Lesson 5:

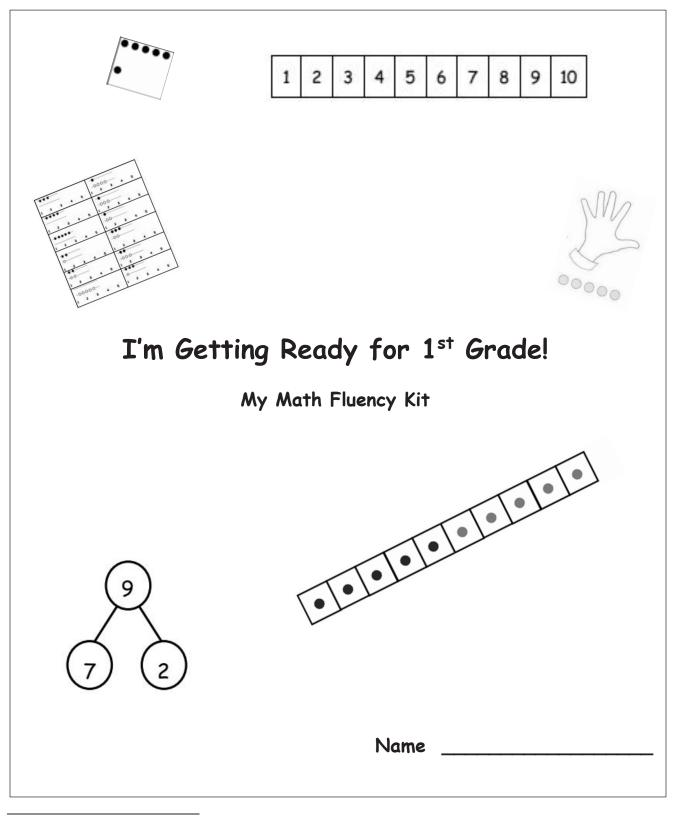
5: Compose flat shapes using pattern blocks and drawings.

© 2014 Common Core, Inc. All rights reserved. commoncore.org



shape sheet






fluency kit




Name	Date

My Plan to Get Ready for 1<sup>st</sup> Grade Math

This is a picture of someone who can help me practice. This is a picture of where I will practice.





This is ME getting ready for 1<sup>st</sup> grade!

fluency kit





Compose simple shapes to form a larger shape described by an outline.

Name



My Sprint Progress Log

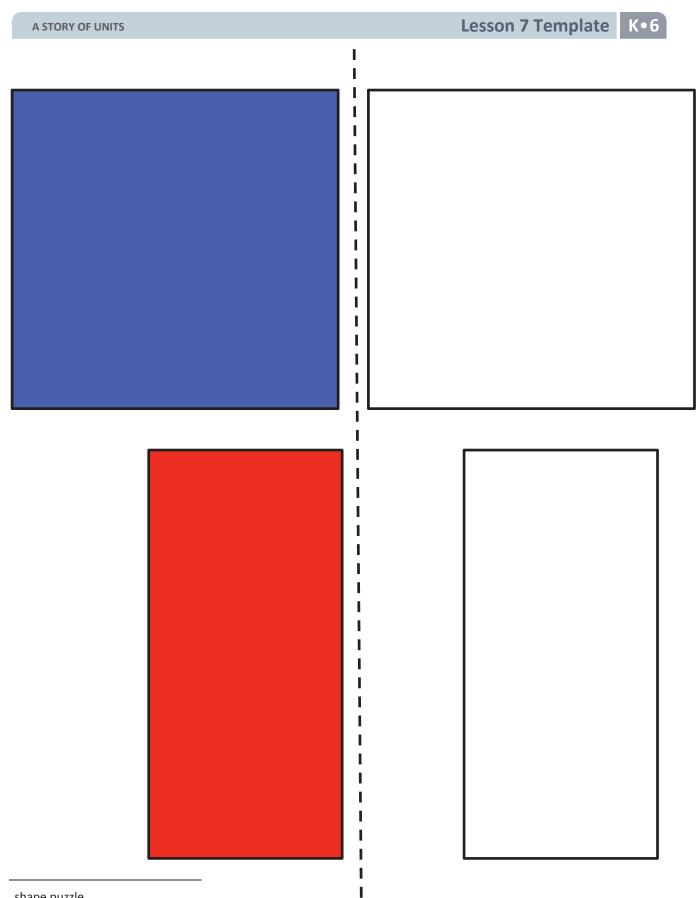
Practice your number sentences and Sprints on your personal white board. Ask an adult to time you. Keep track of how you improve over the summer.

Date	Time

## Are you getting better at your number sentences?

fluency kit



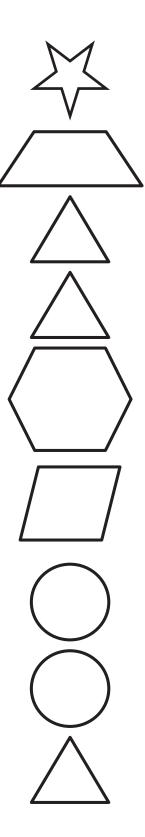


shape puzzle



Lesson 7:

Compose simple shapes to form a larger shape described by an outline.

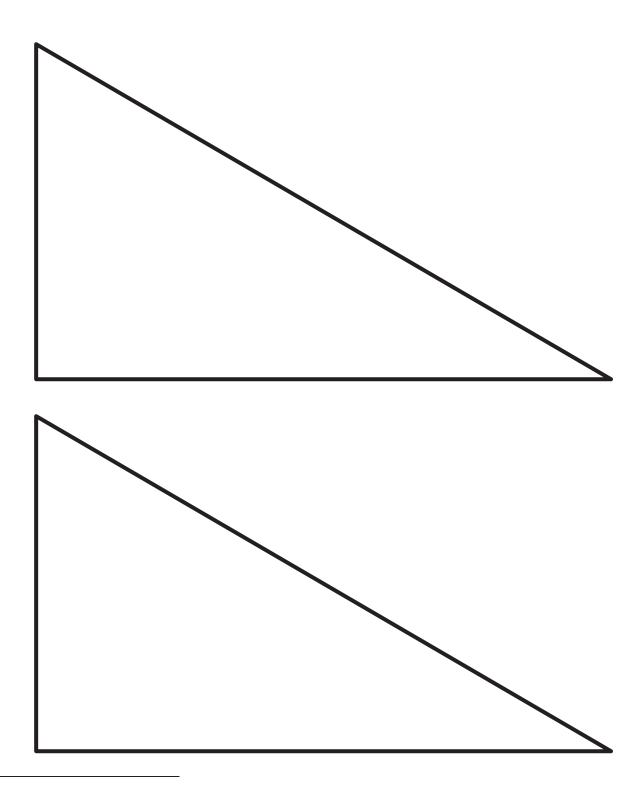


pattern block shapes



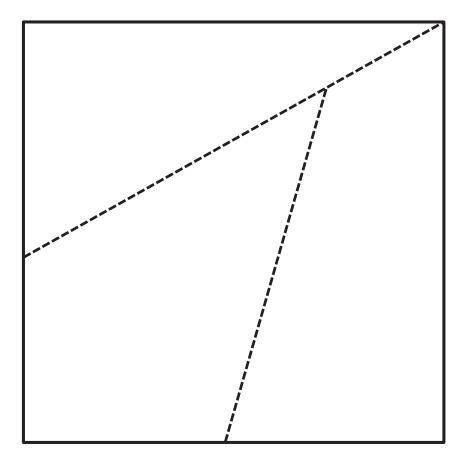
Module 6:

Analyzing, Comparing, and Composing Shapes



2 right triangles

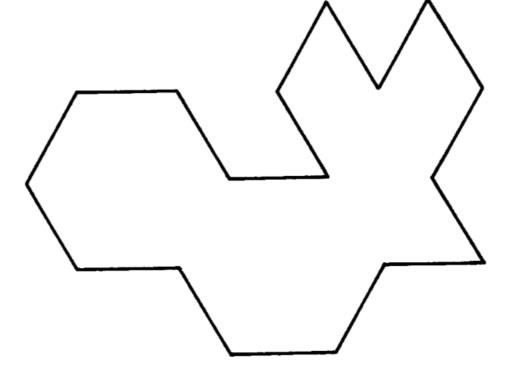




3-piece square puzzle



Module 6:



puzzle template

