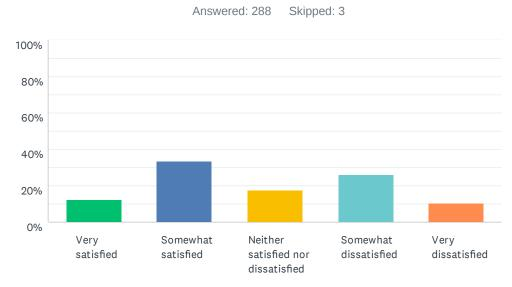
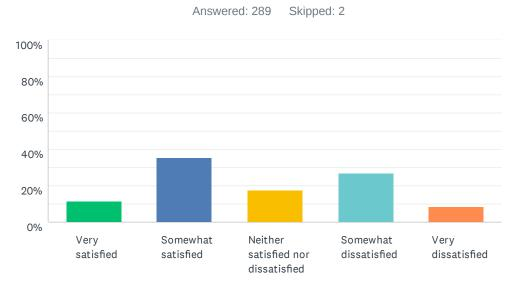
Q1 Overall, how satisfied are you with your child's progress during the COVID-19 school closure?



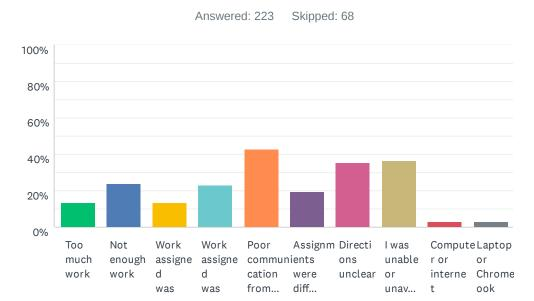
ANSWER CHOICES	RESPONSES	
Very satisfied	12.50%	36
Somewhat satisfied	33.33%	96
Neither satisfied nor dissatisfied	17.71%	51
Somewhat dissatisfied	26.04%	75
Very dissatisfied	10.42%	30
TOTAL	2	88

Q2 Overall, how satisfied are you with the work provided to your child during the school closure?



ANSWER CHOICES	RESPONSES
Very satisfied	11.42% 33
Somewhat satisfied	35.64% 103
Neither satisfied nor dissatisfied	17.65% 51
Somewhat dissatisfied	26.99% 78
Very dissatisfied	8.30% 24
TOTAL	289

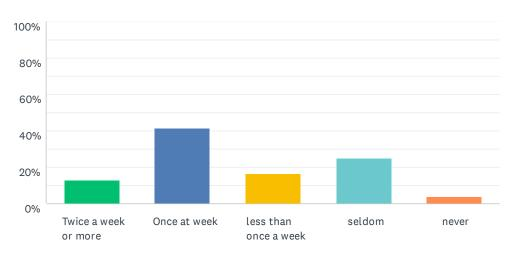
Q3 If you were dissatisfied with distance learning, please indicate the reasons why. Check all that apply.



ANSWER CHOICES	RESPONSES	
Too much work	13.45%	30
Not enough work	23.77%	53
Work assigned was too difficult	13.45%	30
Work assigned was too easy	22.87%	51
Poor communication from teacher(s)	43.05%	96
Assignments were difficult to find	19.28%	43
Directions unclear	35.43%	79
I was unable or unavailable to help my child with their work	36.32%	81
Computer or internet was not available	3.14%	7
Laptop or Chromebook did not work properly	3.14%	7
Total Respondents: 223		

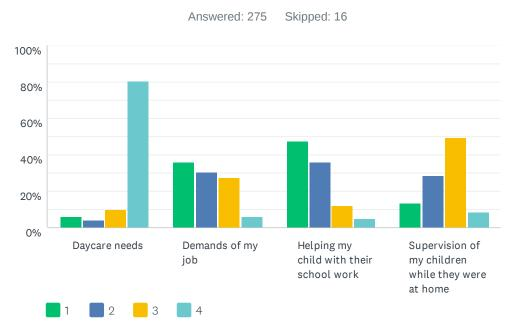
Q4 My child's teacher(s) communicated with me:

Answered: 283 Skipped: 8



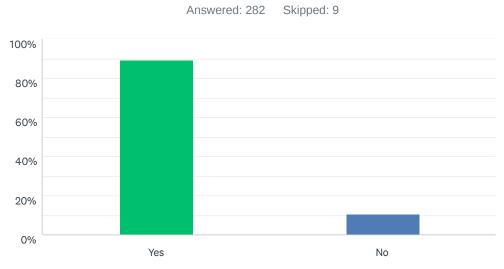
ANSWER CHOICES	RESPONSES
Twice a week or more	13.07% 37
Once at week	41.34% 117
less than once a week	16.61% 47
seldom	25.09% 71
never	3.89% 11
TOTAL	283

Q5 While schools were closed and your child participated in Distance Learning, which were the most important to you as a parent? Please rank them in order from the most important to the least important.



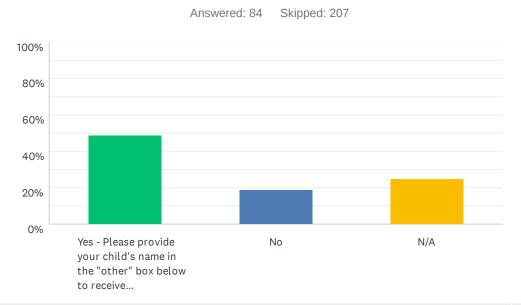
	1	2	3	4	TOTAL	SCORE
Daycare needs	5.91% 15	3.94% 10	9.84% 25	80.31% 204	254	1.35
Demands of my job	36.12% 95	30.42% 80	27.38% 72	6.08% 16	263	2.97
Helping my child with their school work	47.43% 129	36.03% 98	11.76% 32	4.78% 13	272	3.26
Supervision of my children while they were at home	13.26% 35	28.41% 75	49.62% 131	8.71% 23	264	2.46

Q6 When we reopen schools this fall, will you be sending your child back to school? If you answer "Yes", please skip to question #8.



ANSWER CHOICES	RESPONSES	
Yes	89.36%	252
No	10.64%	30
TOTAL		282

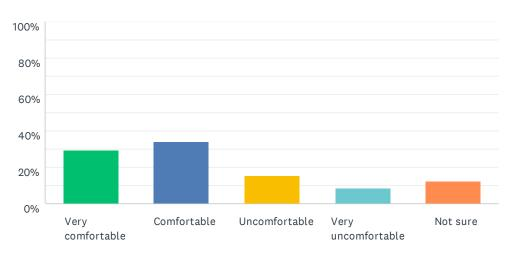
Q7 If you answered "No" to the previous question, would you be interested in learning more about the new Pendleton Online Academy? This is a new K-12 online program and not what you experienced during the COVID-19 school closure (distance learning for all).



ANSWER CHOICES	RESPONSES	
Yes - Please provide your child's name in the "other" box below to receive information.	48.81%	41
No	19.05%	16
N/A	25.00%	21
TOTAL		84

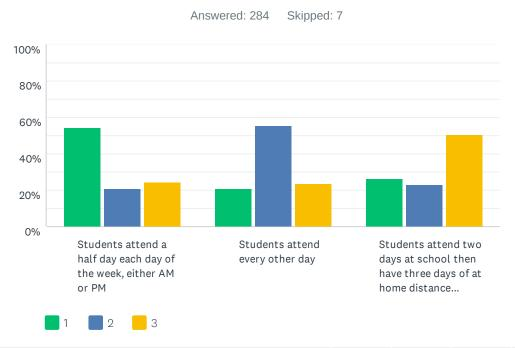
Q8 How comfortable are you in sending your student to school this fall?





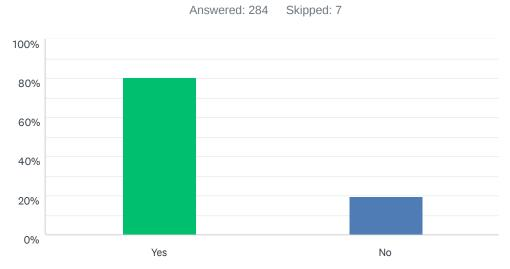
ANSWER CHOICES	RESPONSES	
Very comfortable	29.66%	86
Comfortable	34.14%	99
Uncomfortable	15.52%	45
Very uncomfortable	8.28%	24
Not sure	12.41%	36
TOTAL		290

Q9 If we are required to limit the number of students in a school building at one time, which option would you prefer? Please rank in order of your preference, #1 being your first choice.



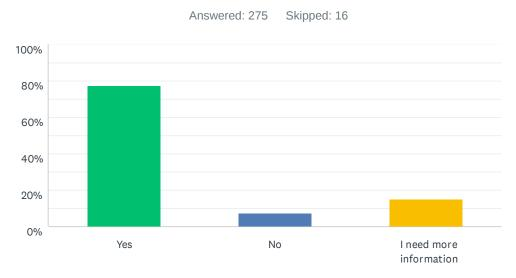
	1	2	3	TOTAL	SCORE
Students attend a half day each day of the week, either AM or PM	54.35% 150	21.01% 58	24.64% 68	276	2.30
Students attend every other day	20.86% 58	55.40% 154	23.74% 66	278	1.97
Students attend two days at school then have three days of at home distance learning	26.26% 73	23.02% 64	50.72% 141	278	1.76

Q10 If bus transportation in the fall is limited, are you able to transport your child to school?



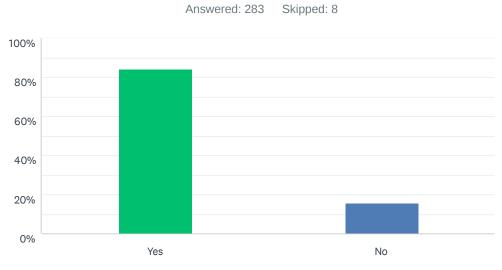
ANSWER CHOICES	RESPONSES	
Yes	80.28%	228
No	19.72%	56
TOTAL		284

Q11 If bus transportation limits the number of students on a bus, would you support a staggered start for schools? For example, elementary starts at 8:00 am and secondary at 9:00 am.



ANSWER CHOICES	RESPONSES	
Yes	77.45%	213
No	7.64%	21
I need more information	14.91%	41
TOTAL		275

Q12 If the Pendleton Round-Up is cancelled, would you be in favor of having school that week (Sept. 14-18)?



ANSWER CHOICES	RESPONSES	
Yes	84.10%	238
No	15.90%	45
TOTAL	2	283