GRABIT

INTRODUCTION

Grab it is a classic game that combines the simple fun of a matching game with the frantic thrill of musical chairs. Although it might seem confusing and complicated at first, it's incredibly easy to learn and an absolute blast to play!

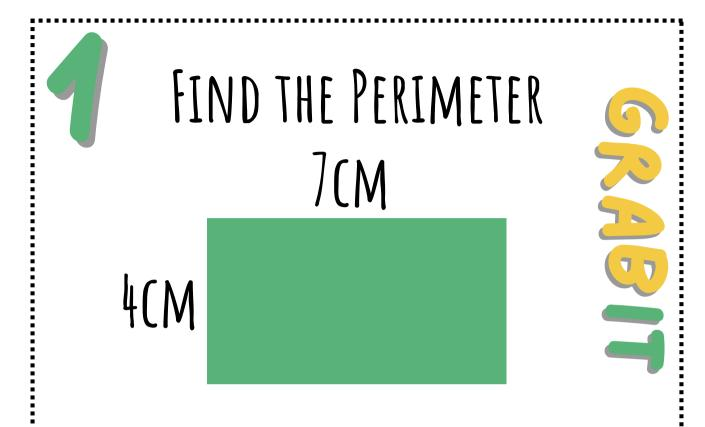
HOW TO PLAY

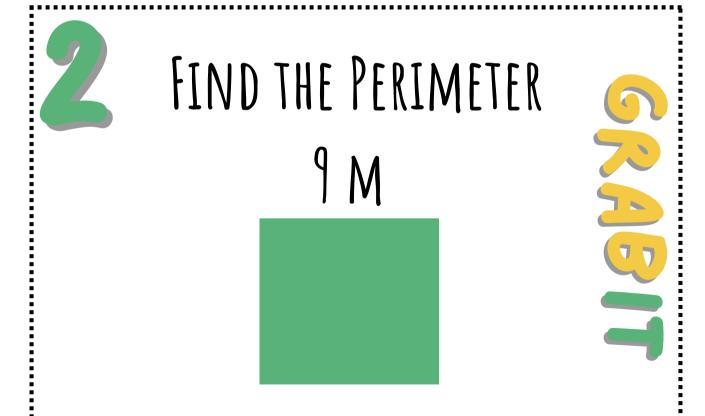
- 1. Place the answer cards in the middle of the table face up (answers showing) in a rectangular grid.
- 2. The dealer flips over a 5.4H card and shows everyone the card and reads it out loud to the group.
- 3. Everyone races to solve the problem and grab the correct answer off the table. The first one to get the correct answer gets to keep the card. The player with the most cards at the end of the game wins.

MATERIALS

- Whiteboard or paper
- Dry Erase Marker or pencil
 - Eraser

TASK



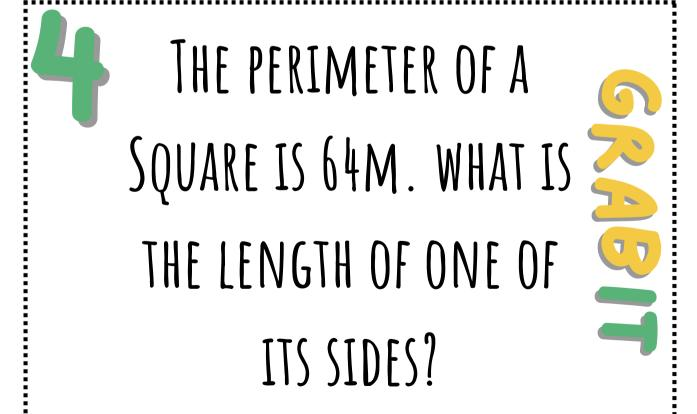


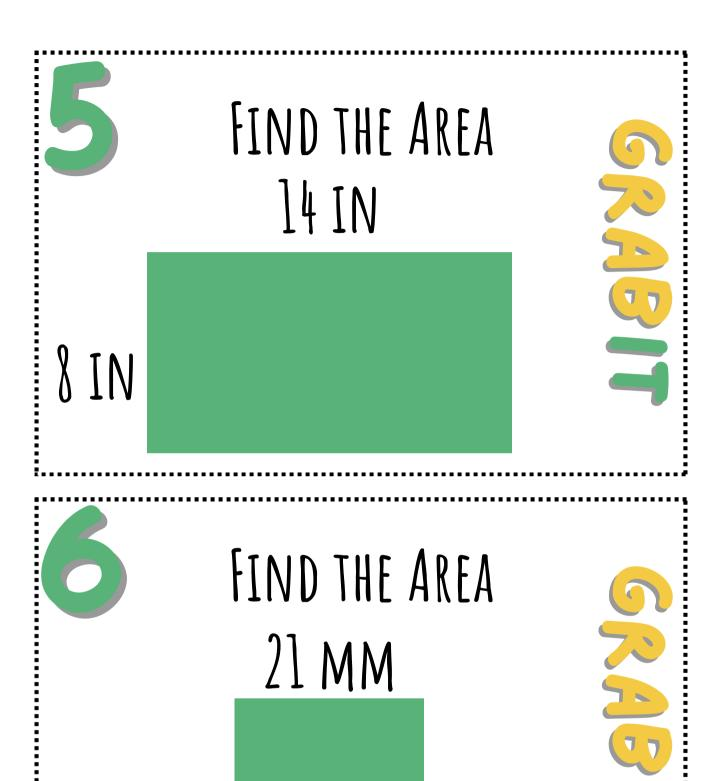
THE PERIMETER OF A

RECTANGLE IS 20 CM.

THE LENGTH IS 8CM WHAT

IS THE WIDTH?





7

THE PERIMETER OF A SQUARE IS 36 INCHES. WHAT IS THE AREA?

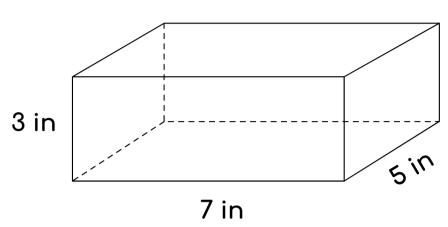


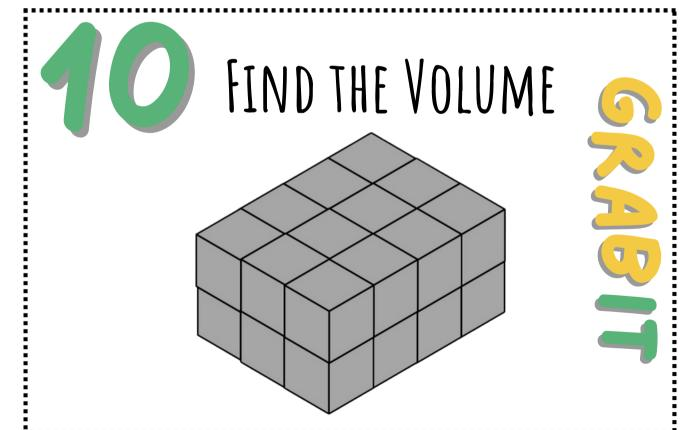
A RECTANGLE HAS A
LENGTH OF 25 CM AND A
WIDTH OF 15 CM. WHAT IS
THE AREA?



FIND THE VOLUME









FIND THE VOLUME OF A CUBE WITH A SIDE LENGTH OF 7 MM.

FIND THE VOLUME OF A RECTANGULAR PRISM WITH A LENGTH OF 7 M, A HEIGHT OF 4 M AND WIDTH OF 3 M.

ANSWER CARDS





ANSWER CARDS

NAME: RECORDING SHEET

ANSWER KEY

36 M 2 (M 22 (M 112 IN 16 M 441 MM 375 (M 81 IN 105 IN 98 CM 24 UNITS 84M

OPTIONAL CARD BACKING

GRABIT

GRABIT

GRABIT

GRASIT