





**Sprints** 

GRADE K
MODULE 5

		_
174	$\overline{}$	115
I V WI	L J	-

## Circle 10.

•••• 00000	
$\begin{array}{c ccccccccccccccccccccccccccccccccccc$	
© © © © © © ©	
	$\begin{array}{cccccccccccccccccccccccccccccccccccc$
99999999999	

circle 10



Lesson 4:

Count straws the Say Ten way to 19; make a pile for each ten.

Name Date
-----------

Circle sets of 10, and tell how many.

$\Delta$ $\Delta^{\Delta^{\Delta}_{\Delta}}_{\Delta}$ $\Delta^{\Delta}_{\Delta}$	
$\begin{array}{cccc} \Diamond \Diamond \Diamond \Diamond & \Diamond \Diamond \Diamond \\ \Diamond \Diamond \Diamond \Diamond & \Diamond \Diamond \Diamond \\ \end{array}$	
0 0 0 0 0	
* * * * * * * * * * * * * * * * * * * *	000000000
AAAA AAAA	$\begin{array}{cccccccccccccccccccccccccccccccccccc$
000000000	

circle 10 ones



Lesson 5:


Count straws the Say Ten way to 20; make a pile for each ten.

Name	Date	
Count the objects in each group o	and write the number.	
XXXXXXXXXXXXXXXXXXXXXXXXXXXXXXXXXXXXXX		
teen counting array		

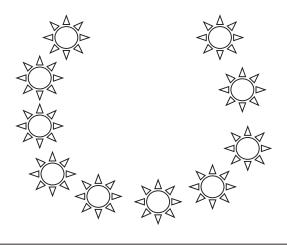



Name	Nata
Name	Date


Whisper count and draw in more shapes to match the number.







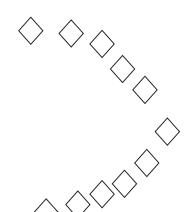




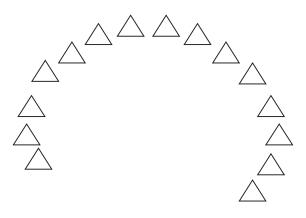
teen circular-counting

Whisper count and draw in more shapes to match the number.

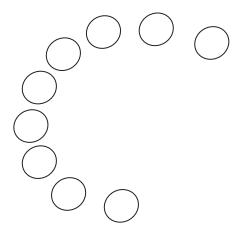
16




19



13





teen circular-counting

	_
Name	Date
Nume	Dute







Write the number you see. Now, draw one more, then write the new number.

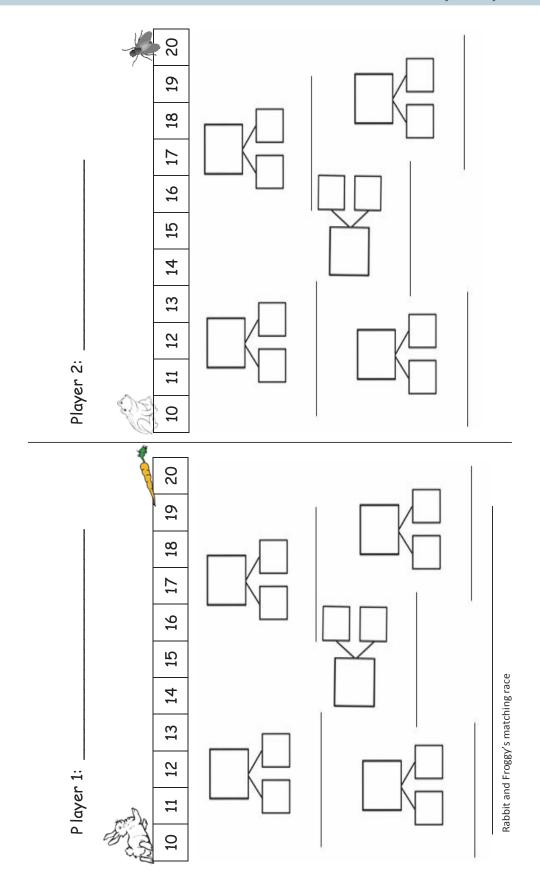
702000, 1000, 200	 •
$\begin{array}{cccc} & & & & & & & & & & & & & & & & & $	

0000		











Lesson 24:

Culminating Task–Represent teen number decompositions in various ways.