

# MATH NEWS



Grade 1, Module 6, Topic B

Spring 2015

### 1st Grade Math

Module 6: Place Value, Comparison, Addition and Subtraction to 100

#### Math Parent Letter

This document is created to give parents and students a better understanding of the math concepts found in Eureka Math (© 2013 Common Core, Inc.) that is also posted as the Engage New York material which is taught in the classroom. Module 6 of Eureka Math (Engage New York) covers Place Value, Comparison, Addition and Subtraction to 100. This newsletter will discuss Module 6, Topic B.

Topic B. Numbers to 120

#### Words to know

- Place Value
- 5-Group Cards
- More Than
- Less Than

Greater than >

Equal to =

Less Than <



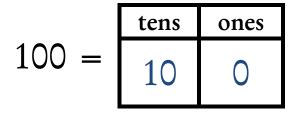
## OBJECTIVE OF TOPIC B

- 1 Use the place value chart to record and name tens and ones with two-digit numbers up to 100.
- Write and interpret two-digit numbers to 100 as addition sentences that combine tens and ones.
- 3 Identify 10 more, 10 less, 1, more or 1 less than a two-digit number within 100.
- 4 Use the symbols <, =, and > to compare quantities and numerals to 100.
- 5 Count and write numbers to 120. Use Hide-Zero cards to relate numbers 0 to 20 to 100 to 120.
  - Count 120 in unit form using only tens and ones.
- 6 Represent numbers to 120 as tens and ones on the place value chart.
- 7 Represent up to 120 objects with a written numeral.

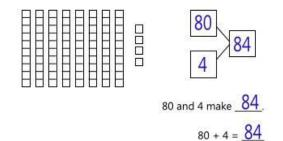
## Focus Area-Topic B

Numbers to 120

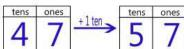
Students will use a place value chart to record quantities as tens and ones. They will also recognize that 10 tens = 100.



Count the objects and fill in the number bond. Complete the sentences to add tens and ones.



The arrow way



Compare numbers to 120.

