

# LEARNING MENU CHOICES

**GRADE 5** 






















# LEARNING MENU VOCAB

**GRADE 5** 

New vocabulary will be added as needed.



### LEARNING MENU MATH& STEM

**GRADE 5** 



### = EVERYDAY ITEMS

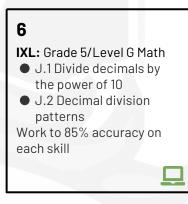









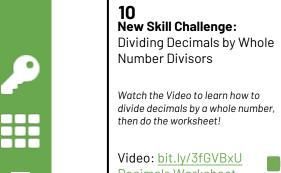
Real Life: You have aken a trip to Kings Dominion Amusement Park in Virginia. You have \$15 to spend on the Rides. What rides would you ride? Spend as close to \$15 as you can. Show at least 3 different ride combinations you would like to do. Amusement Park Math



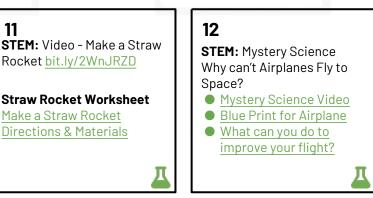












## LEARNING MENU LITERACY

**GRADE 5** 



#### = EVERYDAY ITEMS

1

#### **★** This is a MUST do!

Read to yourself (or someone else) for 20-30 minutes or more daily.

Raz Kids, NewsELA, DK Kids, Scholastic, Epic! or Reading

Plus- Choose a book/story and answer the questions after you read. Choose this at least once a week.



Listen to a story/book read by your teacher, librarian, or your grown-up.

Your teacher will discuss this box with you!



4

#### Beauty and the Beak

Listen to this read aloud to help you with an engineering project choice for this week! OR read the article: Toucan Beak



#### Read Weird Beaks

Then complete the compare and contrast diagram, comparing the beaks of two birds.

Weird Beak Compare and Contrast



#### Bird Beaks

Use the information on this website to learn more about different types of bird beaks. Complete the bird beak matrix.

Bird Beak Matrix



Keep a journal of your social distancing. Write in it what you do everyday. Detail how your day is different with remote learning and social distancing at home than before. Describe the events sequencing your day. (School time, family time, free time, etc.)



#### IXL

Work to 90% Context Clues

EE.1 EE.2

EE.3

#### Writing Prompt https://bit.ly/2Wvn5Pl

Use the engineering design process to create a prosthetic beak for a bird. Use the bird resource in box 6 to select the type of beak you will make.



10

#### The Bald Eagle

Use the link to read about the Bald Eagle. Use the text to help answer the questions.



#### Story Starter Spin Wheel

Pick a genre and then use the story starter to create a crazy writing prompt for you. Have fun and be creative!



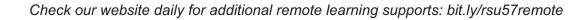


come to life!

12 Writing Prompt: Write a







# LEARNING MENU SPECIALS

**GRADE 5** 



PE Health-related Components of Fitness Exercise Cube: https://bit.ly/3dNHjdo



2

PE W.O.W (Workout of the Week): Wednesdays with Mrs. Person, Ms. Fearon, and Mr. Penley at 11:00: rsu57.zoom.us/j/298414629



3

Number Line Drill, click this link to try:

PE

https://bit.ly/2WzTZih



**(2)** 

4

Art **Perspective Letters** 

Art directions May 18-22



Art **Collagraph Prints** 

Art directions May 18-22



Art **Positive & Negative Space Paper Cut** 

Art directions May 18-22



Music **Music Interview Project** 

Talk with an older family member about their experiences with music. See your music teacher for further instructions.



8

Select a song from the link below, then complete the listening log found either in your music teacher's Google Classroom or SeeSaw.

Music

tinyurl.com/y7s648kk

Music Boom, Snap, Clap

Watch the video linked below to learn the body percussion routine to Boom Snap Clap. Can you do it correctly? How fast can you go without making a mistake? See if you can do it as fast as Ms. Eddy and Ms. Smith! tinyurl.com/ybatqa



**10** Learn/review about how library books are organized on the shelves by watching these videos about Fiction and Nonfiction shelves. Practice by playing this game (https://bit.ly/2yHulyV

). Finally, organize your own bookshelf like the fiction section in the library and share a picture!

11

**SEL** 

Are You Middle School Ready? Directions

Are You Middle School Ready?

12

**SEL** 

Brave Yoga





