2017-18 School Report Card



Creston School

4495 Montana 35 Kalispell, MT 59901

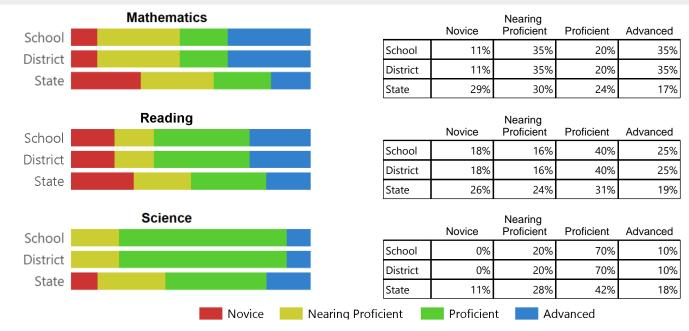
Grades Served: PK-6 Student Enrollment: 87

Montana Accountability System	School Identification
As required under the Every Student Succeeds Act (ESSA), Montana developed an accountability system to meaningfully differentiate schools by the support needed.	Universal Support
Schools are identified as one of the following:	Report Card Definitions & Methodology
<u>Comprehensive Support &</u> Improvement (CSI) Schools	Due to rounding, percentages on each page may not add up to 100%. An asterisk (*) indicates this number has been suppressed for student privacy and security reasons (<u>Privacy & Security Details</u>).
<u>Targeted Support & Improvement</u> <u>(TSI) Schools</u>	
Universal Support Schools	

I

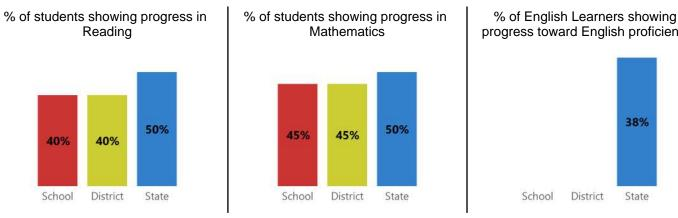
Click here for more detail about Accountability

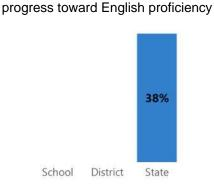
Student Achievement Scores



Click here for more detail about Student Achievement

Student Achievement Progress Scores





English Learners		School Attendance				
# English Learners	*	% of students with at least 95% attendance for the entire school year				
% Achieved Proficiency	*		55%	55%	47%	
% Students Showing Progress on the EL Assessment	*					
Assessment			School	District	State	

Educator Qualifications

Click here for details on Educator Qualifications (inexperienced educators, emergency provisional licenses, educators working out of field)

School Quality, Climate, and Safety

Source: Civil Rights Data Collection as published by the US Department of Education Office of Civil Rights. An asterisk (*) indicates this number has been suppressed for student privacy and security reasons (Privacy & Security Details).

Click here for details on Montana Civil Rights Data Collection

School Finance

Data on school level expenditures will be available later in 2019