


Employability Skills Choice Boards



Pre-Test

This will NOT count for points. It is just to give me an idea of how much you know right now about Employability Skills.

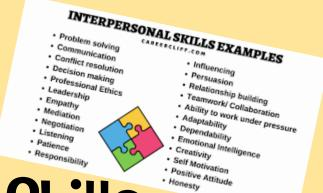
PRE-TEST - 6 questions



Why am I doing this Mrs. Sanchez?????

The GOAL of this assignment is to help you develop 21st century workplace skills. After this lesson, you should be able to comprehend & develop vital, real world employability skills so you can pursue a cutting edge career. You can take these skills from our classroom to your workplace.

RUBRIC



Interpersonal Skills

Choice Board #1


Learning Goal Demonstrate appropriate interpersonal skills for working with & for others.

Directions: Below you will find activities to help you understand the Learning Goal. Once you have completed STEP ONE, choose an activity under STEP TWO. Complete the associated slide number. All directions for the task will be explained on the slide.

Step CHOOSE ONE- Work independently **READ &** Respond **WATCH &** Respond

CHOOSE ONE Step Can work in groups of 2-3 GO TO SLIDE 13 **GO TO SLIDE 14** GO TO SLIDE 12 Create a Write a Skit Create a Comic Strip Video Canva Comic Strips Maker

Self-esteem and Positive Attitude Choice Board #2



Learning Goals Identify techniques for maintaining healthy self-esteem & for maintaining & projecting a positive attitude

Directions: Below you will find an article & video to help you understand the Learning Goal. Once you have completed

STEP ONE, choose an activity under STEP TWO. Complete the associated slide number. All directions for the task will be explained on the slide.







Critical Thinking & Problem Solving Choice Board #3

Learning Goal Use critical thinking & problem solving skills to help you achieve success in the

Directions: Below you will find an article & a video to help you understand the Learth Mg to a completed STEP ONE, choose an activity under STEP TWO. Complete the associated slide number. All directions for the task will be

explained on the slide.

Step

Step CHOOSE ONE- Work independently READ & Respond WATCH & Respond

CHOOSE ONE Can work in groups of 2-3 GO TO SLIDE 13 **GO TO SLIDE 12 GO TO SLIDE 14** Write a Skit Create a Create a Video Comic Strip Canva Comic Strips Maker

Maintaining Professionalism



Choice Board #4

Learning Goal Explain importance of maintaining professional conduct & a strong work

Directions: Below you will find an article & a video to help you understand the Lear hieth Goal. Once you have completed STEP ONE, choose an activity under STEP TWO. Complete the associated slide number. All directions for the task will be

explained on the slide.

Step CHOOSE ONE-Work independently READ & Respond **WATCH &** Respond

Step 2

CHOOSE ONE Can work in groups of 2-3 GO TO SLIDE 13 **GO TO SLIDE 14** GO TO SLIDE 12 Write a Skit Create a Create a Comic Strip Video Canva Comic Strips Maker

CREATE A VIDEO



My Partner is:

Add your VIDEO(S) HERE. Please label them correctly as to which Choice Board they are for.

Requirements:

- Create a short video of your topic like you were at a real workplace
 - Make sure that you present the learning goal in your video
- 3. Okay to be silly in first video, but need a serious video
- 4. Use your cell phone to record video NOT your Chromebook

What makes a good VIDEO?

- We can hear you speaking
- It is NOT offensive
- You are clear and concise
- No longer than 2-3 minutes
- No background noise or people walking by
- Reviewed by you and your partner

CREATE A COMIC STRIP



My Partner is:	
Use CANVA -	Free comic strip maker.

Add Your Completed COMIC STRIP(S) here. OK to submit HOT LINK if you have more than 1 comic strip.

Requirements:

- Create a comic strip of
 your topic recreating a
 workplace scenario

 Make sure that you present
- the learning goal in your video
 3. Label the Comic Strip as to

which activity it goes with

- What makes a good COMIC STRIP?
- The words are large enough to read
- It is NOT offensive
- You are clear and conciseIt is not BLURRY
- It will fit on this page
 - You and your partner have reviewed your comic strip for clarity

WRITE A SKIT



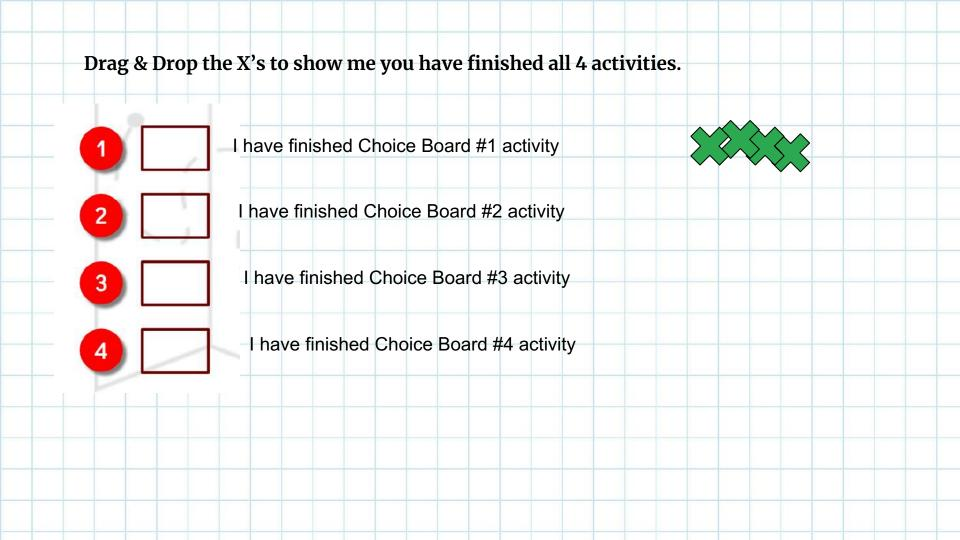
My Partner is:					
Insert your HOT LINK(S) here.	Please SHARE this	s GOOGLE	DOC with me	e so I can re	ad it!

Requirements:

- 1. Create a skit of your topic
- 2. Make sure that you present the learning goal
- in your video
- 3. Can use Google Docs and attach a HOT LINK

What makes a good SKIT?No handwriting, please type

- It is NOT offensive
- You are clear and concise
- No longer than one page
- Name characters



Week 2: Peer Assessment



Please <u>use this form</u> to review/assess 4 of your classmates' videos, comic strips OR skits.

Once you get your feedback from your peer assessors, please **REVISE** your video, comic strip or skit!

Research proves that REVISION helps you learn more thoroughly.

1	I have REVISED my Choice Board #1 activity	
2	I have REVISED my Choice Board #2 activity	
3	I have REVISED my Choice Board #3 activity	
4	I have REVISED my Choice Board #4 activity	
	' , 	