What if I don't have art supplies?

FIRST! Ask your family if you can go to a dollar store. You'll find lots of art supplies there for only one dollar each!



If you can't go to the store, don't worry. Click ahead for more ideas you can try at home for free! Being a real artist doesn't mean you have fancy art supplies. Real artists search for materials everywhere!




If you run out of art supplies, you can still make art by being creative and recycling!



CLICK AHEAD FOR IDEAS!

Use the computer!

Click the links to go to online art programs







Ask for some paper bags from the grocery store, or cardboard boxes. Crayons look GREAT on brown paper bags and cardboard!















Paint with coffee or tea.

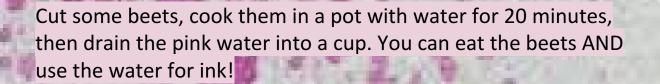
6

TIP: Use thick paper or cardboar

d

TIP: Use multiple tea bags for darker color

You can also use beets to make pink ink!



Use "trash!" This art was made from empty toilet paper rolls:







TIP: Your gluestick will not be strong enough, but ask your family to get white glue or a hot glue gun from the dollar store: You can also use empty cardboard boxes. What kind of cardboard recycling does your house have?

No glue needed for this one!







Ask your family for help!


Use nature! Rocks, leaves, flowers, and sticks can all be used to make art.

Make temporary drawings and messages on the sidewalk with water!





If you don't have a paintbrush, you can use your hands, an old toothbrush, or a rag.



Remember! With just one pencil and practice, you can draw anything!

