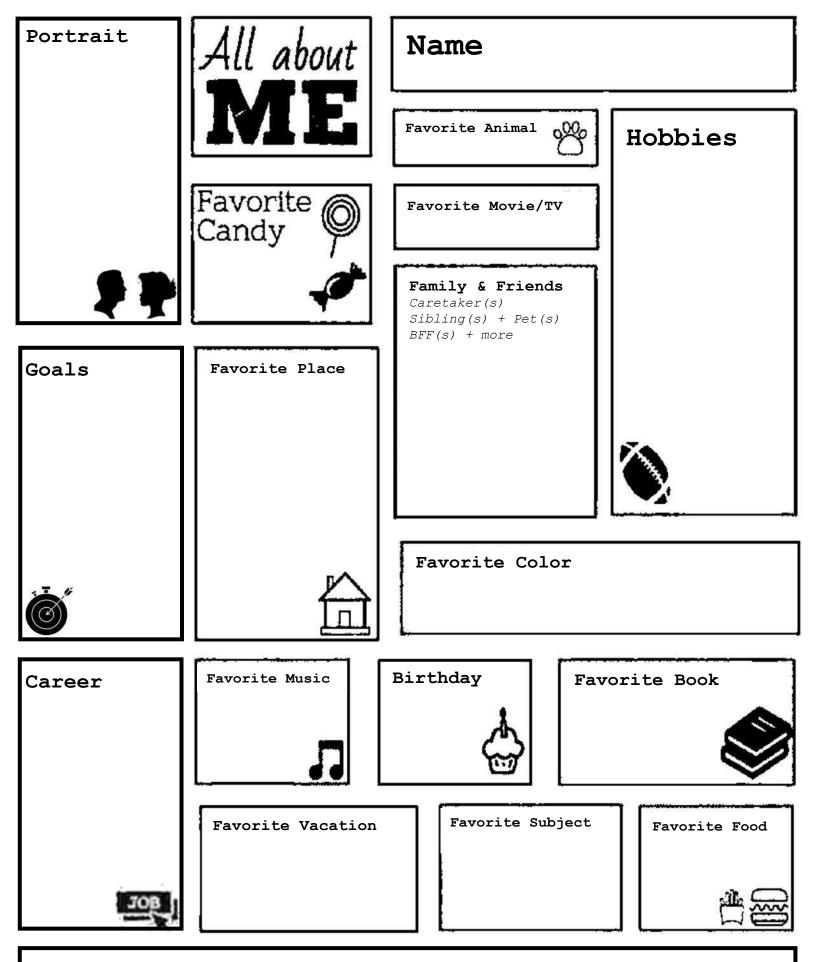
Week 2 Choice Board "ALL About You"


Rubric	Criteria	1	2	3	4	5
	Conceptual Elements	<u>Poor</u> Identity Information 0-1 Topic (None)	<u>Minimal</u> Identity Information 2 Topics (Minor)	<u>Sufficient</u> Identity Information 3-4 Topics (Some)	<u>Required</u> Identity Information 5 Topics (All)	Superior Identity Information 6+ Topics (More)
	Formal Elements	<u>Sloppy/ Rushed</u> Craftsmanship	<u>Inconsistent</u> Craftsmanship	<u>Acceptable</u> Craftsmanship	<u>Clean + Controlled</u> Craftsmanship	<u>High Quality</u> Craftsmanship

Choose ONE option from the columns below that best fits your Artistic Ability, Personal Interests, & Time Commitment

Developing "Fill in the Blank" projects Low time commitment	Competent Art with simple direct Expected time commit	ions meets your grade	Exemplary Open Ended Prompts High time commitment
Choose what you like. <u>Fill in all info within.</u> Print out to write, draw, and/or color <u>by hand</u> OR Screen-shot on I-pad, import to app. (Sketchbook, "Mark-Up", etc.) to do <u>electronically.</u>	Include <u>MOST of in</u> words and/or pics wi	 work you prefer. <u>nfo below</u> through ith color (pick 5+ topics). in digitally on I-pad. 1 NUMBER FAMILY/ FRIENDS DREAM CAREER BEST MEMORY 	Choose the option you want. Look at samples & use steps on page for help. Challenge yourself through skill & color. <u>Complete by hand or</u> <u>use technology.</u>
<section-header></section-header>	My Hands	Personality Puzzle	Abstract Portrait
Mandala of MoiImage: Decorate and design. Leave minimal white space.	Unpack Me	Tee-Self	Identity Mindmap



What I want to learn in Art Class is

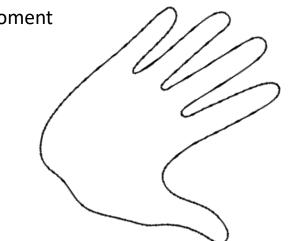



DIRECTIONS – MY HAND

TRACE YOUR HAND ON A PIECE OF PAPER then ADD the INFORMATION WITHIN.

Ensure <u>MOST requested info</u> included through words or pics with color. Pick 5+ topics.

- YOUR NAME
- 3 ADJECTIVES (descriptor words for your personality traits)
- 4+ FAVORITES (animal, food, movie, team, color, music, activity, book, subject etc.)
- 3+ HOBBIES (sports, gaming, art, tech, etc.)
- 1 NUMBER (your grade, age, birthday, year, or team number)
- FAMILY/ FRIENDS (their names or pictures, your pets, etc.)
- DREAM CAREER (what do you want to be when you grow up?)
- BEST MEMORY (Vacation, sleepover, winning game, passing a test, etc.)
- OTHER OPTIONS...
 - Proudest Moment
 - Short Bio
 - Astrology
 - Goals
 - Clubs
 - My Hero
 - + MORE!







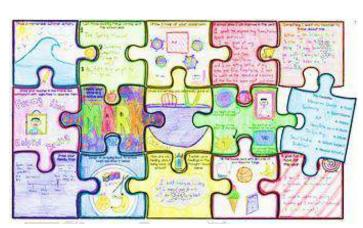


DIRECTIONS – PERSONALITY PUZZLE


DRAW A PUZZLE PIECE SHAPE FROM EXAMPLES BELOW, then ADD the INFO WITHIN.

Ensure MOST requested info included through words or pics with color. Pick 5+ topics

- YOUR NAME
- 3 ADJECTIVES (descriptor words for your personality traits)
- 4+ FAVORITES (animal, food, movie, team, color, music, activity, book, subject etc.)
- 3+ HOBBIES (sports, gaming, art, tech, etc.)
- 1 NUMBER (your grade, age, birthday, year, or team number)
- FAMILY/ FRIENDS (their names or pictures, your pets, etc.)
- DREAM CAREER (what do you want to be when you grow up?)
- BEST MEMORY (Vacation, sleepover, winning game, passing a test, etc.)
- OTHER OPTIONS...
 - Proudest Moment
 - Short Bio
 - Astrology
 - Goals
 - Clubs
 - My Hero
 - + MORE!








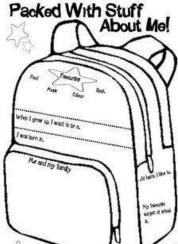
DIRECTIONS – UNPACK ME

DRAW A BACKPACK FROM LOOKING AT SAMPLES BELOW FOR INSPIRATION (or from observing & copying your actual backpack at home), then ADD the INFO WITHIN. Ensure MOST requested info included through words or pics with color. Pick 5+ topics

- YOUR NAME
- 3 ADJECTIVES (descriptor words for your personality traits)
- 4+ FAVORITES (animal, food, movie, team, color, music, activity, book, subject etc.)
- 3+ HOBBIES (sports, gaming, art, tech, etc.)
- 1 NUMBER (your grade, age, birthday, year, or team number)
- FAMILY/ FRIENDS (their names or pictures, your pets, etc.)
- DREAM CAREER (what do you want to be when you grow up?)
- BEST MEMORY (Vacation, sleepover, winning game, passing a test, etc.)
- OTHER OPTIONS...
 - Proudest Moment
 - Short Bio
 - Astrology
 - Goals
 - Clubs
 - My Hero
 - + MORE!



have



ed with stuff about Me

Toy Story

hamburge







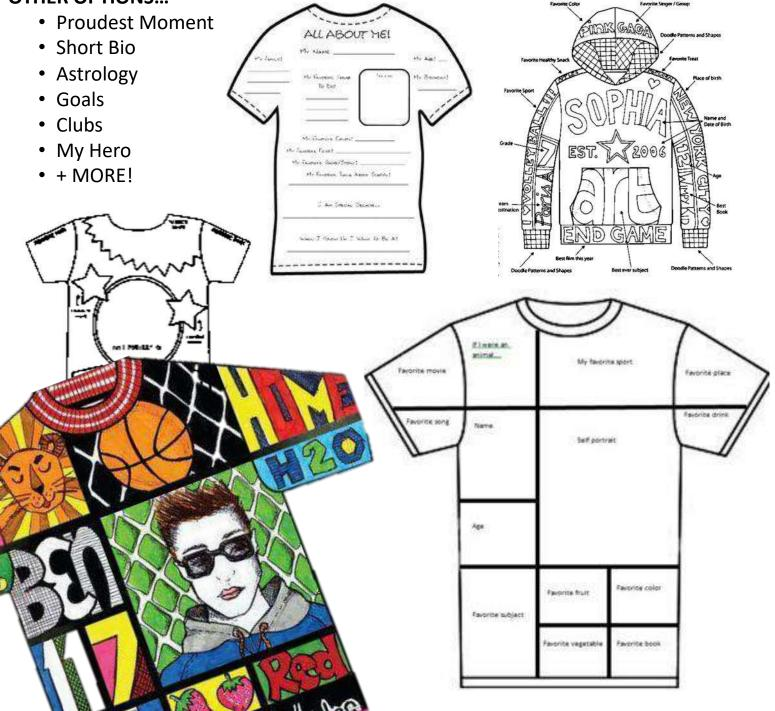


DIRECTIONS: TEE-SELF

DRAW A T-SHIRT FROM COPYING ONE EXEMPLAR BELOW, then ADD the INFO WITHIN.

Ensure MOST requested info included through words or pics with color. Pick 5+ topics

- YOUR NAME
- 3 ADJECTIVES (descriptor words for your personality traits)
- 4+ FAVORITES (animal, food, movie, team, color, music, activity, book, subject etc.)
- 3+ HOBBIES (sports, gaming, art, tech, etc.)
- 1 NUMBER (your grade, age, birthday, year, or team number)
- FAMILY/ FRIENDS (their names or pictures, your pets, etc.)
- DREAM CAREER (what do you want to be when you grow up?)
- BEST MEMORY (Vacation, sleepover, winning game, passing a test, etc.)
- OTHER OPTIONS...



DIRECTIONS: ABSTRACT PORTRAIT


Using what materials you have on hand (2D or Digital), create an abstract portrait of yourself in a surrealist style (combination of fantasy + reality). You may have your face from any point of view (front, 3/4s, profile, etc.) Include pictures, words, or both to represent aspects of your identity. There are numerous examples below for inspiration.

Ensure <u>MOST requested info</u>included. Pick 5+.

- SELF-PORTRAIT
 CAREER
- HOBBIES
- DREAMSLOVED ONES
- FAVORITESMEMORIES
- + MORE!!

Steps:

- 1. Brainstorm & list Visual Symbols
- 2. Draw Portrait
- 3. Add symbols & words within
- 4. Add color and/or value
- 5. Decorate, detail, + REFINE!



DIRECTIONS: IDENTITY MINDMAP

Using what materials you have on hand (2D or Digital), create an artistic mind-map representing who you are. Include pictures AND text to represent <u>YOU</u>. Please have 5+ main categories w/ 3+ branching subtopics. There are numerous examples below for inspiration.

Categories could include...

• BIO W/ NAME & PORTRAIT

• ADJECTIVES

- FAVORITES
- HOBBIES
- FAMILY/ FRIENDS
- CAREERS
- MEMORIES
- ASTROLOGY
- + MORE

Steps:

1.

- Decide Center Topic (Name, portrait, visual, words, etc.)
- 2. Brainstorm & list 5+ main categories from choices
- 3. Brainstorm & list 3+ subtopics within each category
- organize written info. from center then "branch" out
 Arrange visual symbols & words around information
 - Arrange visual symbols & words around information
 Add color and/or value
- Add color and/or value
 Decorate, detail, + REFINE!
- Hint: Color code categories



