Forecasting for 10th Grade

Class of 2028



Monday: Review Materials

Tuesday: Complete Forecasting worksheet

Forecasting Week!

Thursday/Friday: Enter Official Forecasting into StudentVue

Counselors will be in the Media Center at lunch each day to answer questions!



Day 1 Monday 3/3 Wolfpack News

Day 1 Monday 3/3

Today you will:

REVIEW: available course planning information

- o Tentative Sophomore plan (Sophomore Conference)
- o Curriculum Guide (Caldera Website)
- o Transcript under Course History (StudentVue)

ACTION: Work on Forecasting Worksheet

TONIGHT: Review course options with parent/guardian

VISIT: Counselors in the **Media Center during lunch** if you have questions!

We are NOT available during advisory, use your resources please!



Day 1 Monday 3/3

Ask yourselves

What classes do you need for core classes (Math, Language Arts, Science, Social Studies)?

What electives do you want/need to take? DI?

Any other credits you need to retake?

Have you talked to your current core class teacher?

Counselors in the **Media Center during lunch** if you have questions!



Day 2 Tuesday 3/4

Today you will:

REVIEW: available course planning information

- Tentative four year plan (Sophomore Conference)
- o Curriculum Guide (Caldera Website)
- Transcript under Course History (StudentVue)

ACTION: Complete the Forecasting Worksheet

You will be turning your Forecasting Worksheet into your Advisory teacher at the end of the period!



Day 3 & 4 Thursday 3/6 AND Friday 3/7

Today you will:

- o Input your course requests in StudentVue
 - o Double check that you have enough credits entered
 - o 7 primary credits
 - o 5 alternate courses
 - Must be complete by March 7 (Friday!)

These are your official requests.

You will not be able to change course next year. Schedule changes are LIMITED to placement issues.



Day 3 & 4 Thursday 3/6 AND Friday 3/7

That is it!

Forecasting in StudentVue

The following slides are step by step walkthrough for Synergy Forecasting.

These are your official requests.

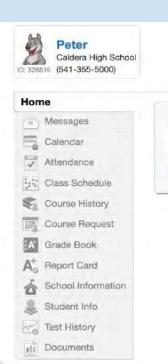
You will not be able to change course next year. Schedule changes are LIMITED to placement issues.



Forecasting in Student Vue



Step 1: Open up your StudentVue App



Peter

Caldera High School

ID: 326519



My Account Help Close

Bend - La Pine Schools

Good morning, Peter Wolf, 2/8/2022

Recent History

No Data



Home



Messages



Calendar



Attendance



Class Schedule



Course History



Course Request



Grade Book



Report Card



School Information



Student Info



Test History

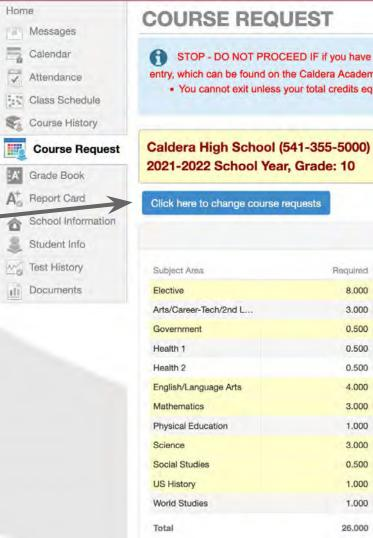


Documents

Step 2: Click on Course Request

*Found on the left hand side of your screen

Step 3: Change Course Requests



COURSE REQUEST

STOP - DO NOT PROCEED IF if you have not fully completed you

entry, which can be found on the Caldera Academic web page. You cannot exit unless your total credits equal 7 and alternate cou











Click here to change course requests

Required

8.000

3.000 0.500

0.500

0.500

4.000 3.000

1.000

3.000

0.500

1.000

1.000

26,000

Graduation S

Completed

3.000

3.000

0.000

0.500

0.500

2.000 2.000

1.000

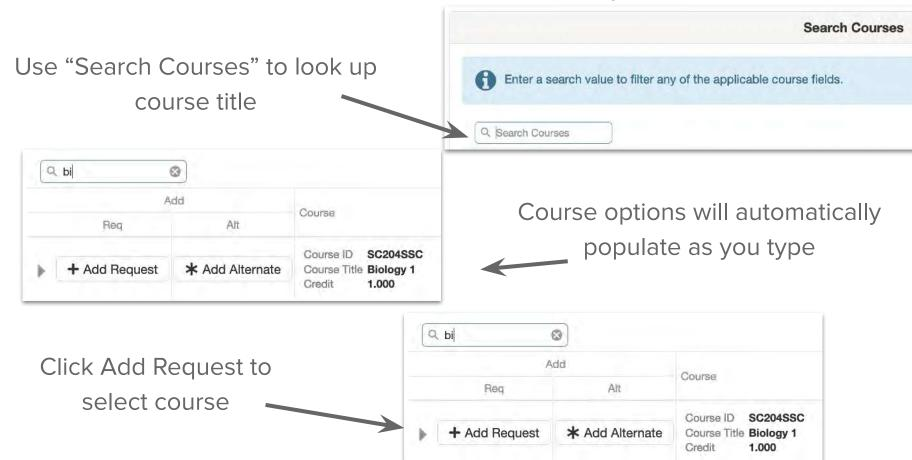
2.000

0.000

0.000 1.000

15.000

How to Make Course Requests



Caldera High School (541-355-5000) 2021-2022 School Year, Grade: 10

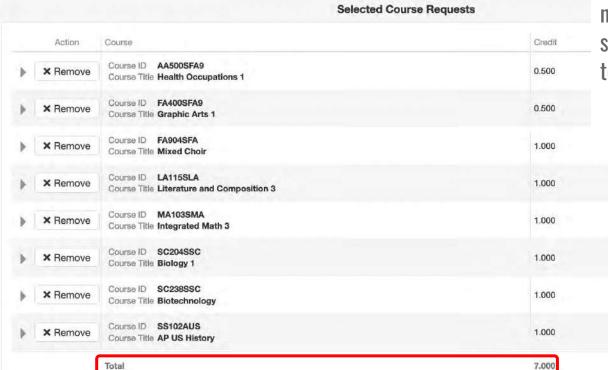
Selection Time Period: 2/1/2022 - 4/1/2 Counselor: Jess Calbreath

✓

The system will keep track of how many credits you have chosen.

If you make a mistake, click "Remove" next to the unwanted course and search for the correct course to add it to your list.

Click here to return to course request summary



Step 4: Select Alternate Electives

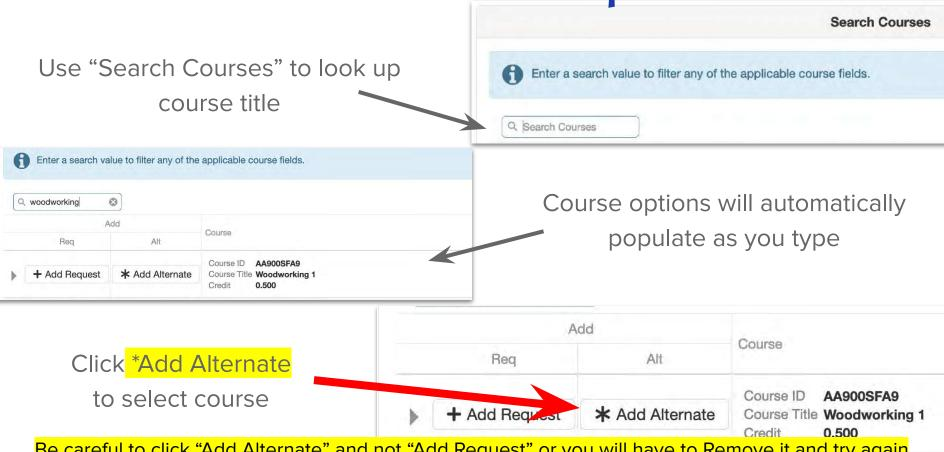
We try to ensure that every student is given the opportunity to take all the classes they are interested in taking, but sometimes that is not possible.

In these cases the system will choose from your Alternate List of electives.

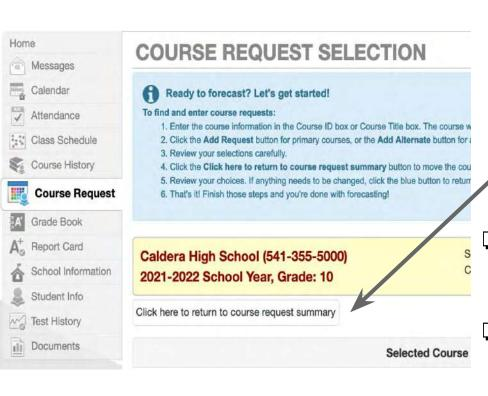
Things to keep in mind when requesting your alternates:

- ★ Courses will be chosen in the order they appear on your list. Make sure your favorite is listed first, your 2nd favorite second, etc. You can change the priority by clicking in next to the course name and dragging your requests up/down the list
- **★** Request at least 5 other courses that you are interested in taking.
- ★ If you do not request alternate electives, or if you list the same course more than once, your counselor will choose for you based on availability

Alternate Course Requests



Be careful to click "Add Alternate" and not "Add Request" or you will have to Remove it and try again



Step 5: Return to Course Request Summary

Double Check:

- Have you forecasted for all your core subjects?
- Have you selected enough electives for your total credits to equal <u>exactly</u> 7.0?
- → Have you listed <u>at least</u> 5 alternate electives?

Final Step: Lock in your Requests

Caldera High School (541-355-5000)
2021-2022 School Year, Grade: 10

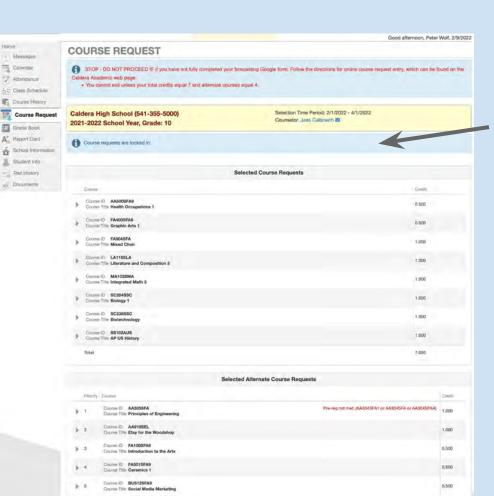
Click here to change course requests

Selected Course Requests

Selection Time Period: 2/1/2022 - 4/1/2022
Counselor: Jess Calbreath

Lock Course Requests

Your selections will not be saved in the system until you complete this step!



Home

Calman

You know you're done if it says

"Course requests are locked in"

Congratulations!