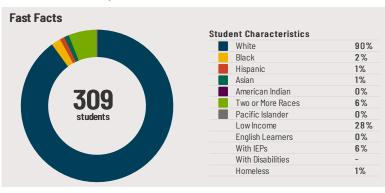
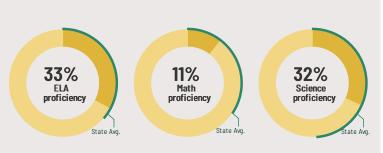
Warrensburg-Latham High School

• 427 W North St Warrensburg, IL 62573 (217) 672-3531



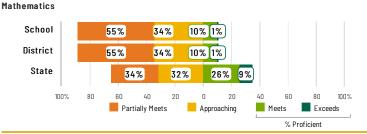
Grades: 9 - 12 District: Warrensburg-Latham CUSD 11 Principal: Mr.Jonathan Downing Superintendent: Dr.Kristen Kendrick-Weikle



Academic Success

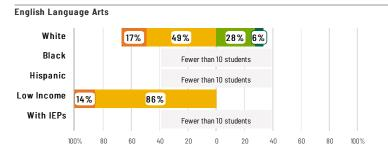
High school students take the SAT in English Language Arts and Math. The display shows SAT ELA & Math results in four performance levels.

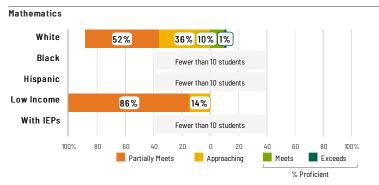
English Language Arts School 18% 51% 26% District 18% 51% 26% State 28% 36% 26% 11% 100% 20 20 80




Success by Student Group

This display shows SAT ELA & Math performance levels for each student group. No data is shown for groups with fewer than 10 students.





School Environment



Average Effective Leaders

Do principals and teachers implement a shared vision for success?

Average Collaborative Teachers

Do teachers collaborate to promote professional growth?

Less Ambitious Instruction

Are classes challenging and engaging?

Average Supportive Environment

Is the school safe, demanding, and supportive?

Average Involved Families

Does the entire staff build strong external relationships?

College Readiness

Early College Coursework

Students taking early college coursework in grades 10, 11, and 12

Postsecondary Enrollment

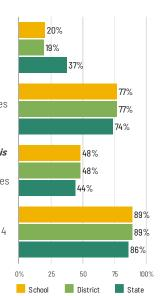
Students who enroll at colleges and universities

Community College Remediation *(lower is better)*

Students enrolled in Illinois community colleges who require remedial coursework

Graduation Rate

Percentage of students who graduated within 4 years



Warrensburg-Latham High School

School Highlights

Academic Courses

WLHS provides a rich educational experience for all students. AP and dual credit allows students to stretch outside the wall of WLHS. Double blocked courses provide struggling students with a chance to reach their potential. All classrooms have Promethean Interactive Boards. Students have access to computer labs and mobile Chromebook labs.

Physical Education, Heath and Wellness

Students are required to pass four years of Physical Education. Students can choose from general Physical Education, Fitness or Zero Hour Weight Training to fulfill the requirements. Health is taught as a semester class to coincide with driver's ed and careers.

Other Programs and Activities

Art Club, Auditorium Tech Crew, Career Education Events, Drama/Theatre, Language Clubs, Marching Band, Math Club, National Honor Society, Parent Associations, Poetry Workshops, Poetry Workshops, Scholastic Bowl, Science Club, Student Council/Government, Tutoring Program, WL Booster Club, W-L Education Foundation, WL Lions Club, Yearbook Club

School Awards

Boys Basketball Sectional Finals 2014, Double State Champion in Girl's Track, Highly successful Scholastic Bowl Program. Several State Finals.

Career Development Courses and Programs

Accounting I, Business and Technology Concepts, Computer Concepts and Software Applications, Drafting, Family and Career Relationships, Family Resource Management and Planning, Heartland Technical Academy, Information Processing I, Information Processing II, Introduction to Family and Consumer Sciences Careers, Nutrition and Culinary Arts I, Parenting, Web Page and Interactive Media Development I

Athletics

Boy's Baseball, Boy's Basketball, Boy's Cross Country, Boy's Football, Boy's Golf, Boy's Soccer, Boy's Track & Field, Boy's Wrestling, Conditioning and Fitness Classes, Girl's Basketball, Girl's Cross Country, Girl's Golf, Girl's Soccer, Girl's Softball, Girl's Track & Field, Girl's Volleyball, Three-Point Showdown

School Personnel Resources

Librarian/Media Specialist, School Guidance Counselor, School Social Worker, Special Education Teacher, Speech Language Pathologist-non teaching

Facilities

School-Level Finance

The Every Student Succeeds Act requires LEAs to report school-level expenditure data, beginning with School Year 18-19 data. LEAs are required to report actual personnel and non-personnel expenditures of both site-specific and district centralized expenditures. Expenditures are shown at the site level and must be disaggregated by source of funds (federal vs. state/local). These data are self-reported and may differ from AFR data.



Educator Measures

This school has had 1 principal(s) over the past 6 years. In the last three years, an average of 81% of teachers return to this school each year.

Student Attendance and Mobility Attendance Rate 94% Rate at which students are present at school, 95% not including excused or unexcused absences 94% Chronic Absenteeism 19% Percentage of students who miss 10% or more 12% of school days per year either with or without a 18% valid excuse 8% Student Mobility 6% Percentage of students who transfer in or out of the school during the school year, not including graduates 81% **Teacher Retention** 86% Percentage of full time teachers who return to the same school year to year

FOR MORE INFORMATION

Visit MillinoisReportCard.com to see additional details about each item of information for this school. There you will find charts spanning multiple years, detailed explanations, resources, more of the school's programs and activities, and powerful tools that let you dig deeper into data.

Most of this data has been collected by ISBE from school districts through data systems. Some information, such as the School Highlights, is entered directly by principals and can be updated throughout the year.

School

District

100%

State