Clayton County Public Schools

2018 - 2019 STATE OF SCHOOLS

THURSDAY, FEBRUARY 7, 2019

Implementing, Sustaining & Now Accelerating Our Growth

COMMITTED TO HIGH PERFORMANCE



WELCOME TO 2nd ANNUAL STATE OF THE SCHOOLS ADDRESS














CLAYTON COUNTY BOARD OF EDUCATION MEMBERS

Jessie Goree, Chair Dr. Alieka Anderson, Vice-Chair Mary Baker Jasmine Bowles Ophelia Burroughs Mark Christmas Judy Johnson Benjamin Straker Victoria Williams

Dr. Morcease J. Beasley, Superintendent of Schools



Clayton County Public Schools

Implementing, Sustaining, & Now Accelerating Our Growth

"COMMITTED TO HIGH PERFORMANCE"



TREE REPRESENTS STRUCTURE OF CCPS • Roots - Our Foundation

- Trunk/Branches Our Community
- **Circle of Support Our Students**
- Leaves Our Accomplishments



OUR TREE GROWS THE ROOTS, BRANCHES, & LEAVES

- Deepened Our Roots (Strategic Plan, Areas of Focus, High Performing Schools, Instructional Priorities)
- Developed Our Trunk and Branches (Our Parents, Community, Teachers, Support Staff, Leadership, Partnerships,
- Government) Increased Our Circle of Support/ Hands (Supporting Our Students Academically, Socially, and Emotionally)
 Established More Leaves
- Established More Leaves (Achievements and Accomplishments)

OUR GOAL AREAS

- 1. Academic Achievement
- 2. Safe Learning & Working Environment
- 3. Communications, Engagement & Partnerships
- 4. High Quality Support Services
- 5. Recruit, Develop and Retain High Quality Staff

IMPLEMENTING FOR GROWTH

- 1. A New Strategic Plan vision, mission, goals, objectives and initiatives
- 2. Grounding Superintendent actions in accountability and transparency
- 3. Enhancing professional development aligned to instructional initiatives
- 4. Prioritizing the importance of district and school leadership establishing coherence and collective efficacy
- 5. Engaging all stakeholders and ensuring student voice relative to matters that impact students as stakeholders and future leaders

SUSTAINING OUR GROWTH

- 1. Increasing the number of partnerships & relationships while reestablishing our Foundation
- 2. Using zero-based budgeting to ensure a balanced budget, increase our fund balance, and to strengthen the financial stability and processes including establishment of semi-monthly pay for employees
- 3. Implementing practices to achieve the performance objective of 80% or more of students proficient or distinguished on the GMAS in all content areas

Accomplishments CCPS Improves ELA & Math

Englis	h Language Arts Le	Metro-RESA	Georgia			
	SY 2014-2015	SY 2017-2018	SY 2017-2018	SY 2017-2018		
Grade 3	23	20	21	22 👚	41	37
Grade 4	24	21	27	30 🔶	46	41
Grade 5	25	25	23	26 🛖	46	41
Grade 6	27	24	27	25 👢	44	39
Grade 7	24	26	25	24 🦊	43	38
C-d-C	26	33	28	28	48	43
Grade 8	26	33	20			
	1	de (EOG) Trend fo Above (PL + D	r Percent Proficie	L	Metro-RESA	Georgia
	1	de (EOG) Trend fo	r Percent Proficie	ent Learner and		
Mathen	natics End of Gra	de (EOG) Trend fo Above (PL + D	r Percent Proficie SL)	ent Learner and	Metro-RESA	
Mathen	SY 2014-2015	de (EOG) Trend for Above (PL + D SY 2015-2016	SY 2016-2017	SY 2017-2018	Metro-RESA SY 2017-2018	SY 2017-2018
Mathen Grade 3 Grade 4	SY 2014-2015	de (EOG) Trend for Above (PL + D SY 2015-2016 23	SY 2016-2017	SY 2017-2018	Metro-RESA SY 2017-2018 48	SY 2017-2018 46
	SY 2014-2015 19 20	de (EOG) Trend for Above (PL + D: SY 2015-2016 23 18	r Percent Proficie SL) SY 2016-2017 29 29	SY 2017-2018	Metro-RESA SY 2017-2018 48 50	SY 2017-2018 46 47
Mathen Grade 3 Grade 4 Grade 5	SY 2014-2015 19 20 19	de (EOG) Trend for Above (PL + D) SY 2015-2016 23 18 21	SY 2016-2017 29 29 21	SY 2017-2018 32 32 21	Metro-RESA SY 2017-2018 48 50 42	SY 2017-2018 46 47 39

For EOG, English/Language Arts, students showed growth in proficiency rates in Grades 3, 4, and 5. In Mathematics, students showed growth in proficiency rates in Grades 3, 4, and 7.



Accomplishment CCPS Improves Science & Social Studies

Science	End of Grade (EO	Metro-RESA	Georgia			
	SY 2014-2015	SY 2015-2016	SY 2016-2017	SY 2017-2018	SY 2017-2018	SY 2017-2018
Grade 5	20	24	24	23 🖊	42	39
Grade 8	15	8	12	13 🔶	29	30
Soc. St	udies End of Grad	nt Learner and	Metro-RESA	Georgia		
	SY 2014-2015	SY 2015-2016	SY 2016-2017	SY 2017-2018	SY 2017-2018	SY 2017-2018
Grade 5	14	17	16	17 👚	33	30
Grade 8	20	24	25	27 👚	46	41

Accomplishment CCPS Improves on End-of-Course Tests

CCPS End of Course (EOC) Trend for Percent Proficient Learner and Above (PL + DSL)									
Conten Area	SY 2014- 2015	SY 2015- 2016	SY 2016- 2017	SY 2017- 2018	GA Metro RESA 17-18	State of Georgia 17-18			
9th Grade Literature	30	28	34	36 1	56	52			
American Literature	26	29	29	28 🦊	52	47			
Algebra 1	NT	17	17	16 🖊	45	38			
Geometry	NT	NT	20	22 🕎	42	39			
Biology	19	28	29	29 📫	53	<u>4</u> 9			
Physical Science	17	18	26	27 👚	49	43			
US History	27	30	29	29 📥	53	47			
Economics	33	40	37	38 👚	55	49			

Accomplishment CCPS Increases Advanced Placement Data

	2015	2016	2017	2018
High School		% of AP Students wi	ith Scores 3 or Above	÷
Drew	9.80%	11.40%	22.30%	6.80%
Elite Scholars	13.20%	32.30%	26.40%	35.00%
Forest Park	13.20%	10.80%	5.50%	21.80%
Jonesboro	13.40%	21.10%	12.80%	8.80%
Lovejoy	18.80%	15.50%	13.10%	8.60%
M.A. Stilwell	45.50%	35.40%	51.30%	45.30%
Morrow	19.40%	34.70%	22.70%	43.80%
Mount Zion	10.20%	9.60%	10.40%	6.90%
Mundy's Mill	10.40%	15.80%	10.20%	10.90%
North Clayton	8.80%	13.10%	15.20%	11.00%
Riverdale	7.70%	10.00%	8.60%	14.50%
System	15.40%	18.80%	16.40%	19.40%
Georgia	57.20%	58.10%	58.90%	61.20%
Global	60.70%	60.30%	60.30%	61.30%

From 2017 to 2018, the percentage of AP students scoring a 3, 4, or 5 increased by 3 percentage points from 16.4 percent in 2016 to 19.4 percent in 2018 (Table 5). Five high schools saw an increase in the percent of students who scored 3 or higher on the AP exams.

Accomplishment

Seven district schools named by State Schools Superintendent as Advanced Placement Honor Schools for 2018

- Top schools as recognized by the GaDOE for 2018
 - 2018 AP Challenge Schools (Elite Scholars Academy, Stilwell School of the Arts, North Clayton High School)
 - 2018 AP Access and Support Schools (Stilwell School of the Arts)
 - 2018 AP Humanities Schools (Elite Scholars Academy, Stilwell School of the Arts)
 - 2018 AP STEM Schools (Elite Scholars Academy, Lovejoy High School, Morrow High School, Mt. Zion High School)

SUSTAINING OUR GROWTH continued

- 4. Enhancing Instruction Using Digital Tools
 - a. Extending Learning Beyond the Classroom
 - b. Classroom Technology Refresh
 - c. Google Drive Emersion
- 5. Increasing Participation in Advanced Learning
 - a. High Performance Hub
 - b. STEM and STEAM School System All Schools
 - c. Rigor & Relevance
 - d. Cambridge Updates (Arnold Elementary, Suder Elementary, Elite Scholars Academy)
 - e. International Baccalaureate (IB) Diploma (Lee Street Elementary, Jonesboro Middle, Jonesboro High)
 - f. School Choice Options Expanding
 - g. Advanced Placement Enrollment Increases
 - h. Dual Enrollment Increases
 - **CTAE Pathway and Work-Based Learning Enhancements**

SUSTAINING OUR GROWTH continued

6. Improving School Safety

- a. Social/Emotional training with SRO officers
- b. Active shooter drills with students and staff
- c. Unannounced safety searches at schools
- d. Bullying videos & tip line awareness
- e. Gang awareness seminars and PSA's
- f. Teen suicide awareness PSA's, community involvement events and training
- g. School District Mobile App See Something, Say Something

Accomplishment CCPS Improves Discipline Incidents


	2015 - 2016		2016 - 2017			2017 - 2018			
Top 10 (2018) Behavior Referrals -									
Offenses	TOTAL	INC/DEC	RANK	TOTAL	INC/DEC	RANK	TOTAL	INC/DEC	RANK
Attendance - Cutting Class	1873		4	2229	19.01%	3	1580	-29.12%	3
Disrespect - Disrespect of Sch Personal / Officer									
/ /Other Person	1477		7	1570	6.30 %	6	949	-39.55%	6
Disrespect - Failure to Follow Instructions of									
Schod Personnel	2646		1	2569	-2.91%	1	1702	-33.75%	2
Disrespect - Failure to Follow School Procedures	2121		3	2390	12.68%	2	1290	-49.79%	4
Disrespect - Profanity to School Personnel /									
Officer / Other Person	892		10	815	-8.63%	12	499	-38.77 %	10
Disruptive Behavior - Bus Misconduct (or Other									
School Approved Transportation)	1001		9	1041	4.00%	9	824	-20.85%	7
Disruptive Behavior - Class Disruption (NOT									
Substantial Disruption)	1868		5	1666	-10.81%	5	1118	-32.89 %	5
Disruptive Behavior - School Disturbance									
(SUBSTANTIAL DISRUPTION)	1243		8	916	-26.31%	11	509	-44.43%	9
Physical Offense - Battery of Student/Other									
Person (NO INJURY)	885		11	1125	27.12%	8	689	-38.76 %	8
Physical Offense - Fighting * Mutual Participation									
(NO INJURY)	2216		2	2093	-5.55%	4	2027	-3.15%	1
** Discipline referrals for Top Ten offenses (2)									

* Discipline referrals for Top Ten offenses (2018) decreased by an average of 33.11% between 2017 and 2018 School Year

SUSTAINING OUR GROWTH continued

7. Improving Graduation Rate

- a. Supporting and Monitoring 9th Graders
- b. Career Pathways
- c. 9th Grade Transition Activities
- d. Credit Recovery
- e. Advanced Placement and Dual Enrollment
- f. Use of Perry Center Academy for Non-Traditional Students



Accomplishment CCPS Improvements Graduation Rate

Entity/School	2011	2012	2013	2014	2015	2016	2017	2018	Change from 17 to 18
State	67.5	69.7	71.8	72.5	78.8	79.2	80.6	81.6	1.00
System	51.5	53.6	55.8	60.3	66.4	69.1	69.6	71.71	1 2.11
Charles R. Drew High School	N/A	54.3	50.6	63.0	56.8	59.8	62.2	70.34	1 8.14
Elite Scholars Academy	N/A	N/A	N/A	100.0	100.0	100.0	100.0	100.00	0.00
Forest Park High School	42.5	48.7	51.8	47.9	59.4	66.5	63.2	70.24	1 7.04
Jonesboro High School	58.5	54.0	64.6	65.2	75.8	74.8	76.8	76.90	1 0.10
Lovejoy High School	61.1	72.7	67.1	66.9	73.5	70.8	68.6	83.24	14.64
Morrow High School	51.3	61.7	59.0	60.6	67.3	72.5	73.6	80.56	1 6.96
Mount Zion High School	56.6	51.3	59.0	66.6	66.1	57.8	71.6	83.20	11.60
Mundy's Mill High School	57.9	56.4	58.1	72.3	72.9	78.1	71.9	81.50	1 9.60
North Clayton High School	48.8	50.3	49.6	48.5	52.8	68.2	64.3	71.36	1 7.06
Riverdale High School	53.6	43.1	48.0	66.7	77.5	74.2	79.9	80.66	1 0.76
Stilwell Performing Arts	N/A	N/A	N/A	N/A	100.0	100.0	99.2	100.00	1 0.80
Perry Center Academy	N/A	N/A	N/A	N/A	N/A	N/A	N/A	34.69	N/A

*7 CCPS High Schools: Morrow, Mount Zion, Mundy's Mill, Lovejoy, Riverdale, Stilwell and Elite Scholars with 80% or above graduation rates

Accomplishment

GaDOE & GOSA Recognize Our Improvement

- No Schools on GaDOE List for Targeted Support and Improvement
- No Schools on the Governor's List of Eligible Turnaround Schools
- 61 Schools Achieve Safe Schools or Beating the Odds
- 1 School on the GaDOE List for Comprehensive Support and Improvement
- 1 Title I Distinguished School

ACCELERATING OUR GROWTH High Expectations for ALL

- All Rising 6th Graders will take Accelerated Math
- All Rising 8th Graders will take Physical Science & Algebra
- All Rising 9th Graders will take Advanced Learning Coursework in Advanced Placement and/or Dual Enrollment - AP Environmental Science, AP Computer Science Principles, AP Human Geography, or AP World History
- All Rising 9th Graders will participate in a Career Pathway
- All elementary students will complete a project using Problem-Based Learning to normalize STEM Thinking - *Critical Thinking*, *Creativity*, *Collaboration*, *and Communication*

COUNTY PUBLIC SCHOOLS

Clayton County Public Schools


Our vision has to exceed our

- Reality
- History
- Culture
- Experiences
- Environment

Let's build Clayton County a firm foundation as we continue to accelerate our growth.

"COMMITTED TO HIGH PERFORMANCE"

Special Tribute to Our Children



Clayton County Public Schools

Musical Selection A Way Will Be Made...



CCPS Extends Special Thanks to ALL Program

- Aerotropolis Atlanta Supporters
- Clayton County Chamber of Commerce
- Clayton County Government
- City of Jonesboro
- City of College Park
- City of Morrow
- City of Lovejoy
- City of Riverdale
- City of Forest Park
- City of Lake City
- Superintendent Advisory Groups (Faith-based, Parent/Guardian, Teacher, Student, Business, Community, Government/Public Service, High Performance