

As an Element of Art

Definition

• A <u>line</u> is the distance between two points.

• A B

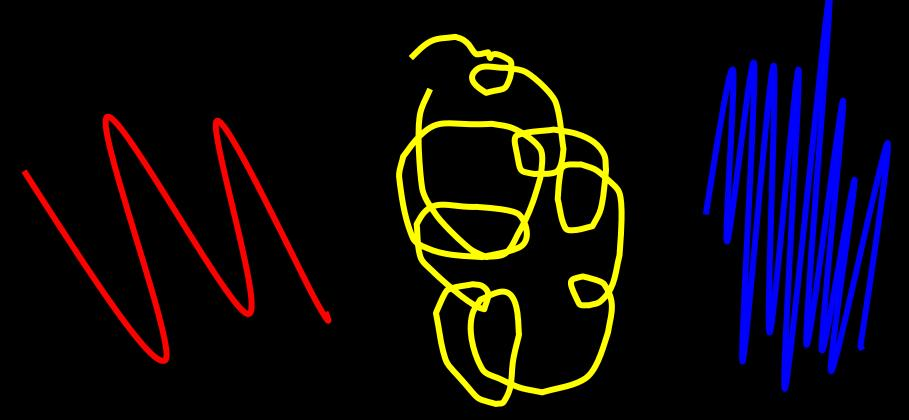
 Lines are used to show direction and to communicate moods and feelings.

Directional

Vertical, Horizontal, Diagonal.


Character Lines

Lines that show gesture and create moods.



Construction Lines

Lines for drawing an object using basic geometric shapes.



Gesture Lines

Quick scribbles intended to show action by flowing around and

through an object.



Rembrandt. Two women teaching a child to walk; one bending over and pointing. Red chalk on rough grey paper. 103 × 128 mm. London, British Museum.



Kathe Kollowitz. *Die Freiwilligen,* 1920. Berlin, Kathe-Kollowitz Museum.

Contour Lines

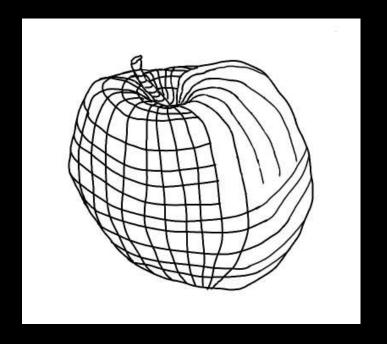
Lines that follow the outline of an object.




Igor Stravinsky by Pablo Picasso

Cross-Contour Lines

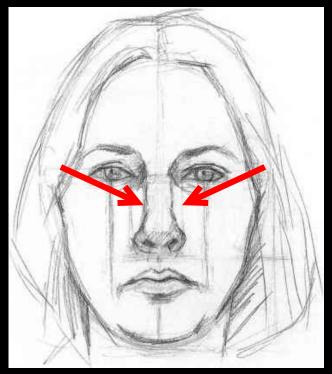
Lines that cross through an object and connect to contour lines. They help to make an object appear three-dimensional.

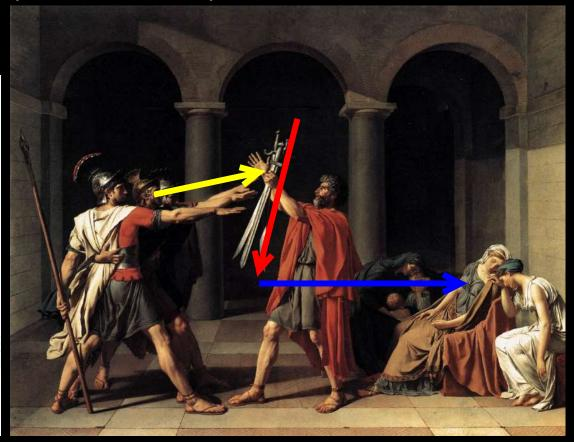




Implied Line


A line created by edges of shapes, by boundaries where colors change, or by objects lined up. It can also be a directional line. OR a series of points that the viewer's eyes automatically connect.







Emotional Qualities of Line

- Vertical: poise, balance, support
- Horizontal: quiet and calm; (sleep)
- Diagonal: movement and action
- Bold Line: Heavy, burden
- Thin Line: Airy, Weightless, Delicate
- Broken Line: Incomplete, invisible







The rhinoceros is a copy of the 1515 version by Albrecht Durer (1471 - 1528) as done by David Kandel (1520 - 1592). Note the initials of the engraver (DK) between the legs.

Your Assignments

- Create a Zentangle animal or person .
- Majority of the page should be filled.
- Be conscious of positive and negative space and composition
- You can work from an image or design your own.

IN YOUR SKETCHBOOK:

 Must have 3-5 preliminary sketches/studies of Zentangles.



