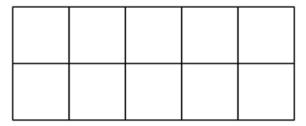
U6: Numbers 0 - 20: End-of-Unit Assessment

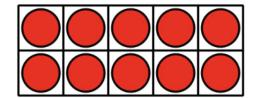
1.	Draw	17	dots.	Use the 10-frame i	f it helps you
----	------	-----------	-------	--------------------	----------------





Assessment questions derived from IM K-5 Math™ by <u>Kendall Hunt Publishing</u>. Licensed under the <u>Creative Commons</u> <u>Attribution 4.0 license</u>. Formatting enhanced by Tomé Education LLC - Gotzee! and Great Prairie AEA.


2. Write a number to answer each question.	
How many dots are there?	Write a number.
How many dots are there?	Write a number.
How many fingers are there?	Write a number.
M MMM Co	


3. **Circle** the 2 images that make 14 dots together.











4. Write the **number** that makes each equation true.

NIANCE	DATE	DEDIAD
NAME	DATE	PERIOD

Assessment questions derived from IM K-5 Math™ by <u>Kendall Hunt Publishing</u>. Licensed under the <u>Creative Commons</u> <u>Attribution 4.0 license</u>. Formatting enhanced by Tomé Education LLC - Gotzee! and Great Prairie AEA.