



2021-2022 MAP Growth Administration Parent Information and Resources

Fairview Elementary



Agenda

What is MAP Growth?

- What does MAP Growth measure?
- What does it mean to be computer adaptive?
- What is a RIT score?

How do schools and teachers use MAP Growth scores?

- Can MAP Growth tell me if my student is working at grade level?
- What subjects are available with MAP Growth?
- How often will my student take MAP Growth test?

Is MAP Growth a standardized test? How is it different from "High Stakes" or state tests?

- What types of questions are on the MAP Growth tests?
- What information will I receive from my student's school?
- How do I learn more about my student's test results and who do I contact with specific questions?



What is MAP Growth?



 MAP Growth is a computer adaptive test created by NWEA that kids take two to three times per school year. The results provide teachers with information to help them deliver appropriate content for each student and determine each student's academic growth over time.



What is MAP Growth? ... Continued

What does MAP measure?

- MAP Growth measures what students know, regardless of their grade level.
- It also measures growth over time, allowing you to track your student's progress throughout the school year and across multiple years.

What does it mean to be computer adaptive?

- Computer adaptive tests adjust to each student's learning level, providing a unique set of test questions based on their responses to previous questions.
- As the student responds to questions, the test responds to the student, adjusting up or down in difficulty.

What is a RIT score?

- After each MAP Growth test, results are delivered in the form of a RIT score that reflects the student's academic knowledge, skills, and abilities.
- Think of this score like marking height on a growth chart.
- You can tell how tall your child is at various points in time and how much they have grown between one stage and another.



MAP Testing Details

MAP Testing Administrations (School-Wide)	
Administrations	Windows
Fall 2021	8/23/2021 – 8/25/2021
Winter 2021 – 2022	12/6/2021 – 12/8/2021
Spring 2022	3/7/2021 – 3/9/2021

MAP Assessments	
Grade(s)	Subject(s)
1	Reading Math
2-5	Reading Math Language Usage

^{*} Kindergarten students do not take MAP.



MAP Growth Tests

What types of questions are on the MAP Growth tests?

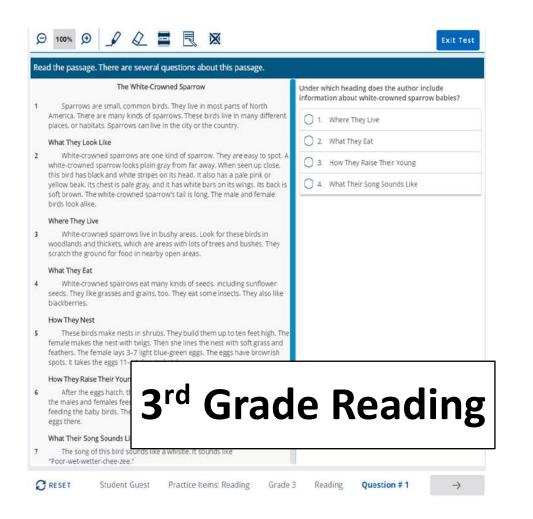
The MAP Growth tests include multiple choice, drag-and-drop, and other types of questions.

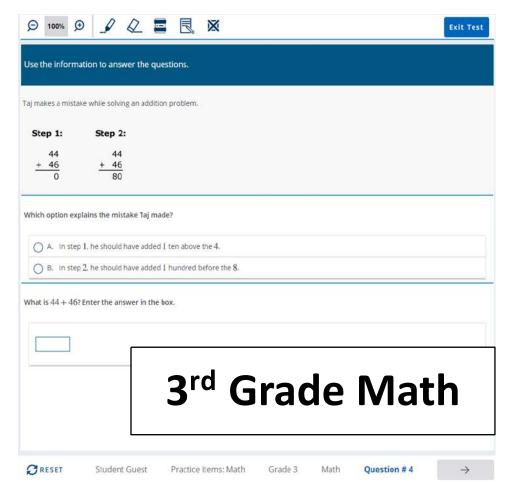
For examples, click on the link to access MAP Practice Tests.

https://studentresources.nwea.org/



Examples from MAP Practice Tests







MAP Growth Tests... Continued

Is MAP Growth a Standardized Test? How is it different from Milestones?

MAP Growth is administered periodically during the school year. Instead of asking all students the same questions, it adjusts to each child's performance—giving a more accurate measure of what they know.

Teachers also receive results right away, which enables them to react more quickly.



MAP Growth Scores

How do schools and teachers use MAP Growth scores?

Teachers can use the score to inform instruction, personalize learning, and monitor the growth of individual students.

Principals and administrators can use the scores to see the performance and progress of a grade level, school, or the entire district.

Can MAP Growth tell me if my student is working at grade level?

Yes, but please note that MAP
Growth scores are just one data
point that teachers use to determine
how a child is performing.

Please discuss any questions that you have about your student's performance with their teacher.



MAP Test Results

How should I expect to receive my child's MAP Test Results?

Below is a list of possible options.

- Family Report mailed home or discussed in parent conferences.
- Individual Student Profile Reports mailed or sent home with your child.
- Scores distributed and discussed during parent/teacher conferences.
- Scores can be found in Infinite Campus in the student's assessment tab.

How do I use my student's MAP test results to improve my child's academic performance?

 Ask your student's school or teacher about their test results and how you and your teachers can collaborate to achieve your child's academic goals. Who do I contact with specific questions?

 If you have questions, start with your child's teacher then if you need further assistance you should contact the school's administration.

Family Report

EXPECT Exceptional

Description of MAP Growth

- Student
 Achievement over time compared to the national average
- Student Growth compared to the National Average
- Projection on GA Milestones

Sample Family Report What is this report? What do achievement and growth mean? A summary of how your child is performing academically, Achievement: How well your child has learned skills in as measured by the most recent MAP* Growth" test. a subject compared to similar students nationwide." Growth: A measure of your child's personal progress over the year. What is MAP Growth? A test that adapts to your child's responses to measure your child's skill level. What is a RIT score? The overall score for a subject based on a Rasch unit (RIT) scale that indicates how your child performed in a subject. Why is my child taking MAP Growth? MAP Growth scores help teachers check student "Similar students: Kids with the same starting RIT score, same number performance by measuring achievement and growth. of weeks of instruction, and in the same grade Teachers use results to tailor classroom lessons and set goals for students. Smith Elementary Name Christopher Albert Mathematics Average Achievement 47th Percentile High Growth 96th Percentile Christopher Your child's growth from 210 - Christopher Fall 2018 to Fall 2019 is in the • 200 96th percentile, which means National Average they made more progress than 96% of their peers. Average: 50th Christopher is likely to be - Basic on the Ohio State Test Christopher's overall score (RIT score) was 201 (if taken in Spring 2020) on a scale of 100-350. Your child is in the 47th percentile, which means they scored better than 47% of their neers Reading Average Achievement 50th Percentile High Average Growth 65th Percentile Christopher Your child's growth from 65th 210 --- Christopher Fall 2018 to Fall 2019 is in the 200 65th percentile, which means they made more progress Achievement than 65% of their neers. Average: 50th Fall 18 Winter 18 Spring 19 Fall 19 Christopher is likely to be - Basic on the Ohio State Test (if taken in Spring 2020) Christopher's overall score (RIT score) was 198 on a scale of 100-320. Your child is in the 50th percentile, which means they scored better than 50% of their peers map GROWTH

How can I use this information to help my child? Talk to your child's teacher. Here are some questions

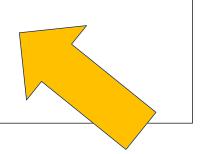
you can ask:

- + What types of strategies are the teachers using that I may be able to reinforce at home?
- . Does my child need extra help in any specific areas?
- + How can I help my child's academic growth at home?
- How do you measure my child's learning in your classroom?
- When will my child's progress be measured again, and when can I get an update on my child's academic growth? How is my child doing in comparison to grade-level expectations?
- What will my child be working on to continue growing or grow towards a mastery of grade-level standards?

Where can I get more information?

Check out NWEA.org/FamilyToolkit for more information on MAP Growth, how it works, what it measures, and FAQs.

For sample tests in all subjects, visit Warmup.NWEA.org.



Parent Next Steps and Support

nwea

NWEA* is a not-for-profit organization that supports students and educators worklawide by providing assessment solutions, insightful reports, professional learning offenings, and research services. Visit NWEA, org to find out how NWEA can partner with you to help all kids learn.

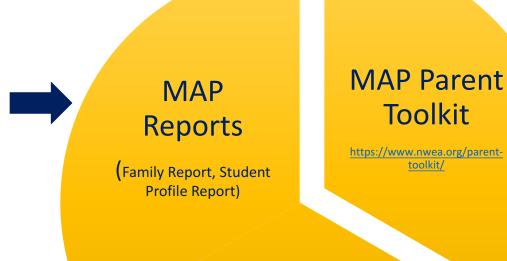
© 2019 NWEA. NWEA and MAP are registered trademarks, and MAP Growth is a trademark, of NWEA in the US and in other countries.

AUGRE | KAPES46 | MAPX_MKTSIG146



Resources for Parents

MAP Reports provide a summary of your child's growth and achievement over time. Reports will be provided to parents by the teacher or school.



School Teachers

For more in depth information about MAP testing then click on the MAP Parent Toolkit link.

Administrators

If you have so about your contact the second seco

If you have specific questions about your child's performance then reach out to their teacher or school administrator.

If you have questions about MAP Testing, reach out to your child's teacher.