

Sunset Beach Elementary

59-360 Kamehameha Highway, Haleiwa, Hawaii | Oahu | Castle-Kahuku Complex Area

THE STRIVE HI SCHOOL PERFORMANCE REPORT is an annual snapshot of a school's performance on key indicators of student success. This report shows schools' progress on the Department and Board of Education's Strategic Plan and federally-required indicators under the Every Student Succeeds Act. These results help inform action for teachers, principals, community members, and other stakeholders.



How are students performing in each subject?

Measures the percent of students meeting the standard/who are proficient on state assessments.





How are students performing compared to others?

Compares the percent of students meeting the standard/who are proficient on state assessments.

Language Arts				Math			Science		
54%	55%	60%	49%	48%	54%		58%	64%	81%
State	Complex Area	School	State	Complex Area	School		State	Complex Area	School



How are student subgroups performing?

High Needs: English learners, economically disadvantaged, and students receiving Special Education services. Non-High Needs: All other students.



62%

of students learning English are on-track to English language proficiency



How are students' academic progress measured?

The Smarter Balanced test shows the relative progress of the average student on state assessments using a Median Growth Percentile (MGP). HSA-Alt & KĀ'EO tests show the percent of students making academic growth each year.

Smarter Ba	lanced	HSA-Alt			
44	14 51		Language Arts	Math	
Language Arts	Math	K'EO	 Language Arts	 Math	

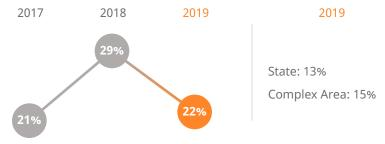


How many 3rd graders read on grade level?

92% of 3rd graders read near, at, or above grade level

15]

How many students missed 15 or more days of school this year?





How do students feel about their school?

Measures percent of students reporting positive school climate as measured by the Tripod Student Perception Survey.

75% of students feel positively about their school



How do you measure how well a school is doing? In our estimation, it's more than scores on high-stakes tests. Schools should show that they are supporting children along the educational pipeline toward college, career, and community readiness. Are our students attending school? Are they graduating? Are they going to college? And how successfully are schools reducing the achievement gap between high-needs and non-high needs students?

The Strive HI Performance System was designed to account for these factors in student success. Initially created in 2013 by a U.S. Department of Education waiver from certain aspects of the former No Child Left Behind Act, Strive HI has been refocused by the goals and priorities of the 2017-2020 Department of **Education and Board of** Education Strategic Plan, the governing document for the public education system.

Learn more at http://bit.ly/StriveHISystem

Sunset Beach Elementary

59-360 Kamehameha Highway, Haleiwa, Hawaii | Oahu | Castle-Kahuku Complex Area

Our Story

Sunset Beach Elementary School provides a student-centered learning environment designed to prepare students with the basic foundation for learning the core subjects, to guide students as they learn about their environment and society, and to foster a student's interest in duty and responsibility within their community through various activities and experiences.

Our standards-based academic program is enriched through differentiated classroom instruction and the infusion of art and technology into instructional practices and student work. Students have web based extended learning programs to access at school and home. The enrichment program for selected students in grades 4-6 focuses on math and science.

An active Parent Teacher Community Association, School Community Council, and excellent community partnerships provide volunteer assistance and financial support to the school.

About Our School


Principal | Anela Pia Grades | K-6 808-307-1000 www.sunset.k12.hi.us

396

students enrolled



of students are English language learners



28%



of students receive Special Education services



of students receiving Special Education services are in general education classes most of the day



Sunset Beach Elementary

59-360 Kamehameha Highway, Haleiwa, Hawaii | Oahu | Castle-Kahuku Complex Area

THE STRIVE HI SCHOOL PERFORMANCE REPORT is an annual snapshot of a school's performance on key indicators of student success. This report shows schools' progress on the Department and Board of Education's Strategic Plan and federally-required indicators under the Every Student Succeeds Act. These results help inform action for teachers, principals, community members, and other stakeholders.



How are students performing in each subject?

Measures the percent of students meeting the standard/who are proficient on state assessments.

Language A	Arts	Math			:	Science		
55% 56%	60%	50%	53%	54%	73%	55%	81%	
2017 2018	2019	2017	2018	2019	2017	2018	2019	



How are students performing compared to others?

Compares the percent of students meeting the standard/who are proficient on state assessments.

Language Arts			Math			Science			
54%	55%	60%	49%	48%	54%		58%	64%	81%
State	Complex Area	School	State	Complex Area	School		State	Complex Area	School



How are student subgroups performing?

High Needs: English learners, economically disadvantaged, and students receiving Special Education services. Non-High Needs: All other students.

Languag	ge Arts	Math			
73%	39%	63%	40%		
Non-High Needs	High Needs	Non-High Needs	High Needs		
Achievem 34 poi		Achieveme 23 poir			

62%

of students learning English are on-track to English language proficiency



How are students' academic progress measured?

The Smarter Balanced test shows the relative progress of the average student on state assessments using a Median Growth Percentile (MGP). HSA-Alt & $K\bar{A}'EO$ tests show the percent of students making academic growth each year.

Smarter Ba	alanced	HSA-Alt		 Math	
44	51		Language Arts		
Language Arts	Math	K'EO	 Language Arts	 Math	

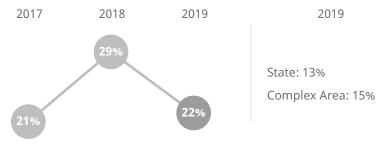


How many 3rd graders read on grade level?

92% of 3rd graders read near, at, or above grade level



How many students missed 15 or more days of school this year?





How do students feel about their school?

Measures percent of students reporting positive school climate as measured by the Tripod Student Perception Survey.

 $75\% \begin{array}{l} \text{of students feel positively about} \\ \text{their school} \end{array}$



How do you measure how well a school is doing? In our estimation, it's more than scores on high-stakes tests. Schools should show that they are supporting children along the educational pipeline toward college, career, and community readiness. Are our students attending school? Are they graduating? Are they going to college? And how successfully are schools reducing the achievement gap between high-needs and non-high needs

The Strive HI Performance
System was designed to
account for these factors in
student success. Initially
created in 2013 by a U.S.
Department of Education
waiver from certain aspects
of the former No Child Left
Behind Act, Strive HI has
been refocused by the
goals and priorities of the
2017-2020 Department of
Education and Board of
Education Strategic Plan,
the governing document
for the public education
system.

Learn more at http://bit.ly/StriveHISystem

Sunset Beach Elementary

59-360 Kamehameha Highway, Haleiwa, Hawaii | Oahu | Castle-Kahuku Complex Area

Our Story

Sunset Beach Elementary School provides a student-centered learning environment designed to prepare students with the basic foundation for learning the core subjects, to guide students as they learn about their environment and society, and to foster a student's interest in duty and responsibility within their community through various activities and experiences.

Our standards-based academic program is enriched through differentiated classroom instruction and the infusion of art and technology into instructional practices and student work. Students have web based extended learning programs to access at school and home. The enrichment program for selected students in grades 4-6 focuses on math and science.

An active Parent Teacher Community Association, School Community Council, and excellent community partnerships provide volunteer assistance and financial support to the school.

About Our School

Principal | Anela Pia Grades | K-6 808-307-1000 www.sunset.k12.hi.us

396

students enrolled



of students are English language learners



of students are eligible for Free or Reduced Lunch



of students receive Special Education services



of students receiving Special Education services are in general education classes most of the day