Warrensburg-Latham Elem Sch • 100 N West St Warrensburg, IL 62573 ☎ (217) 672-3612

Grades: P - 5 District: Warrensburg-Latham CUSD 11 Principal: Ms.Laura Anderson Superintendent: Dr. Kristen Kendrick-Weikle



average class

size

94%

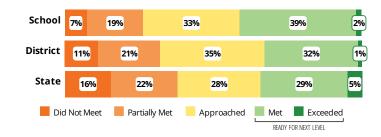
teacher

retention

students

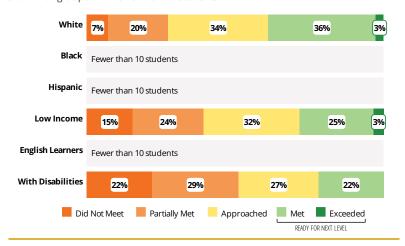
Academic Success

All Illinois students in grades 3-8 take the PARCC assessment each year. High school students take the SAT in Math and English Language Arts.



Success by Student Group

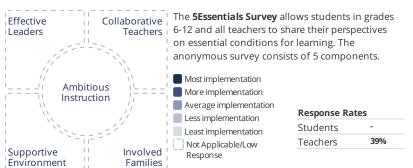
This display shows PARCC performance levels for each student group. No data is shown for groups with fewer than 10 students



Student Characteristics

White	90%	Low Income	42%
Black	2%	English Learners	1%
Hispanic	3%	With Disabilities	11%
Asian	1%	Homeless	0%
American Indian	0%		
Two or More Races	4%		
Pacific Islander	0%		

School Environment



Effective Leaders

Do principals and teachers implement a shared vision for success?

Collaborative Teachers

Do teachers collaborate to promote professional growth?

Ambitious Instruction

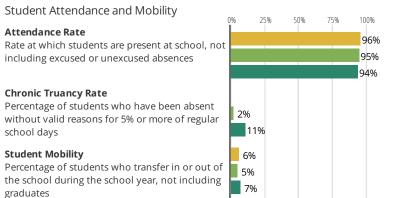
Are classes challenging and engaging?

Supportive Environment

Is the school safe, demanding, and supportive?

Involved Families

Does the entire staff build strong external relationships?



School

District State



Warrensburg-Latham Elem Sch

School Highlights

Academic Courses

Warrensburg-Latham Elementary School serves students in grades PreK-5. There is a heavy emphasis on literacy and math. K-5 students have a 90 minute literacy block each day focused on reading, vocabulary, comprehension, and writing. Students also receive instruction in science, social studies, technology, p.e., music, art, and library.

Career Development Courses and Programs

Physical Education, Heath and Wellness

Athletics

Other Programs and Activities

After School Care

School Personnel Resources

Paraprofessional, Pre-Kindergarten Teacher, Reading Specialist, Special Education Teacher

School Awards

Facilities

District Finance

Instructional Spending per Pupil includes only the activities directly dealing with the teaching of students or the interaction between teachers and students.



Operational Spending per Pupil includes all costs for overall operations in this school's district, including Instructional Spending, but excluding summer school, adult education, capital expenditures, and long-term debt payments.

	2014	2015	2016	\$12.5k —
District	\$8,473	\$8,716	\$9,203	\$11.0k
State	\$12,521	\$12,821	\$12,973	\$9.50k \$8.00k

Educator Measures

This school has had **3 principal(s)** over the past 6 years. In the last three years, an average of **94% of teachers** return to this school each year.

FOR MORE INFORMATION

Visit <u>IllinoisReportCard.com</u> to see additional details about each item of information for this school. There you will find charts spanning multiple years, detailed explanations, resources, more of the school's programs and activities, and powerful tools that let you dig deeper into data.

Most of this data has been collected by ISBE from school districts through data systems. Some information, such as the School Highlights, is entered directly by principals and can be updated throughout the year.