





- n Explain the difference between "Crafts" and "Art"
- n Share the integration of Art into my classroom (already in place or new formed ideas)
- Understand the Visual Arts Standards for my grade level
 - Have a teacher example of a project supporting core lessons

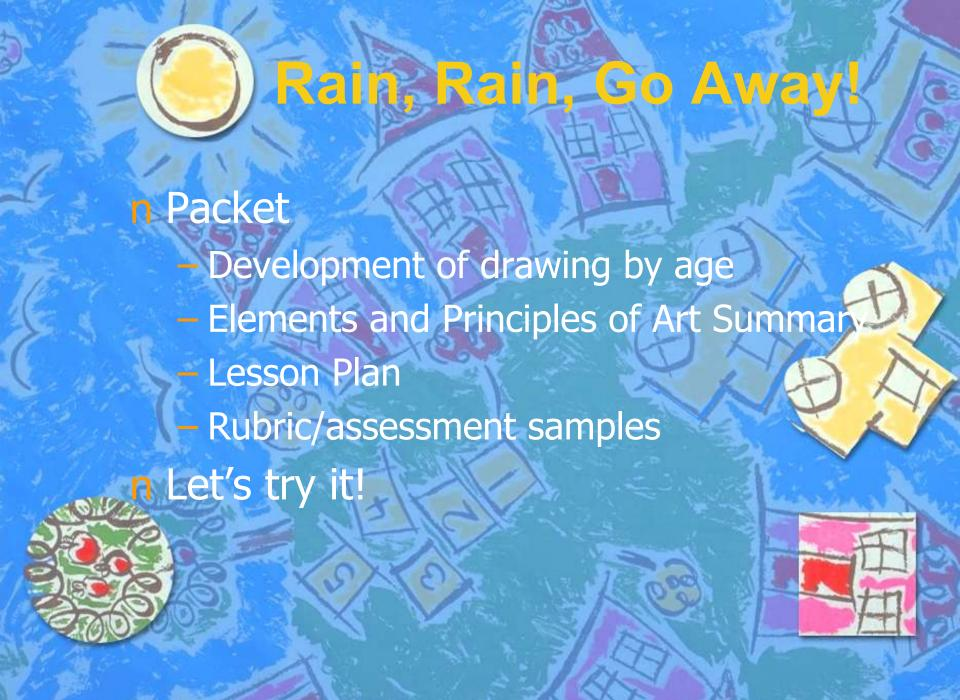
Craft What's the Difference? Visual Art

- n Produces the same across the board
- n Little personal variation


- May produces similar results,but includes personal variation
- n Encourages problem-solving and "thinking outside the box".








Sunday Afternoon on the Island of La Grande Jatte (Left) Georges Seurat, 1884-86 Paris, A Rainy Day














- n Explain the difference between "Crafts" and "Art"
- n Share the integration of Art into my classroom (already in place or new formed ideas)
- Understand the Visual Arts Standards for my grade level
 - Have a teacher example of a project supporting core lessons

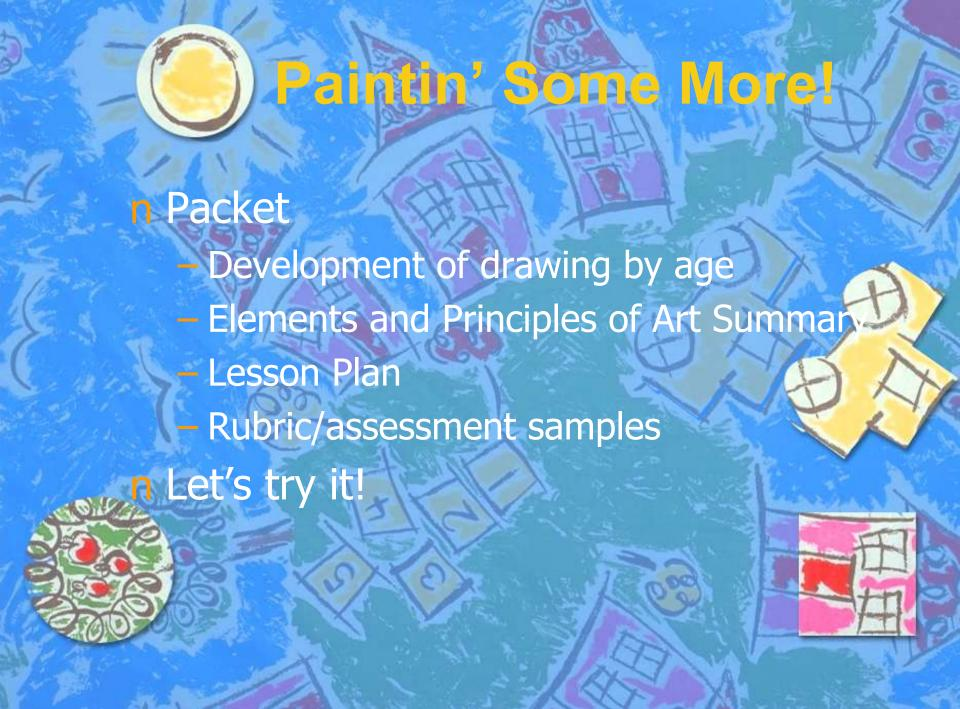
Craft What's the Difference? Visual Art


- Produces the same across the board
- n Little personal variation

- May produce similar results,but includes personal variation
- n Encourages problem-solving and "thinking outside the box".








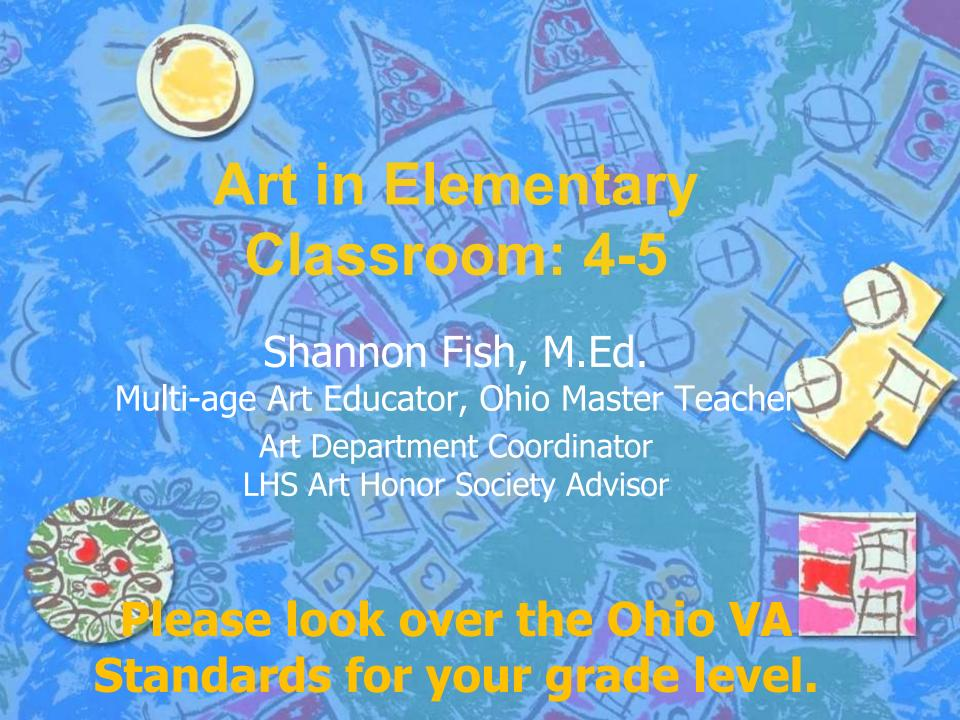
















- n Explain the difference between "Crafts" and "Art"
- n Share the integration of Art into my classroom (already in place or new formed ideas)
- n Understand the Visual Arts Standards for my grade level
 - Have a teacher example of a project supporting core lessons

What's the Difference? **Craft**

- Produces the same across the board
- Little personal variation





Visual Art

- May produce similar results, but includes personal variation
- **Encourages problem-solving** and thinking "outside the box"






n Packet

- Development of drawing by age
- Elements and Principles of Art Summary
- Lesson Plan
- Rubric/assessment samples
- n Let's try it!





Gyotaku Martha Wolfe



Abstract Sea Trout

T

J. Vincent Scarpace







Gyotaku Japanese Fish Printing



2,602



















Fish Prints

- n Create your own sea creature
 - Include thick and thin lines
 - Add patterns (repeating designs)
 - Use both positive (filled) space and negative (empty) space



- n Roll paint/ink onto the styrofoam block
- n Position paper on top
- n Rub to transfer
- n Carefully peel paper off block







