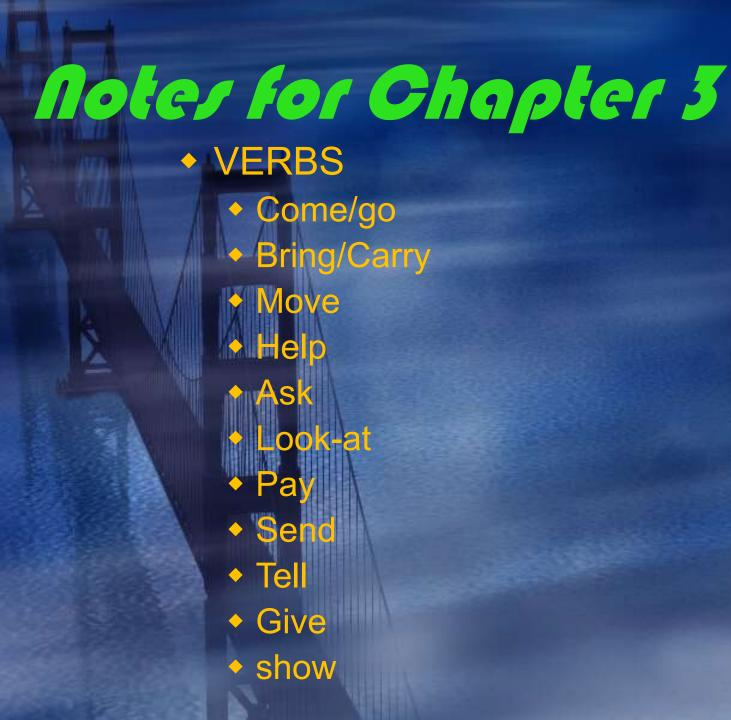
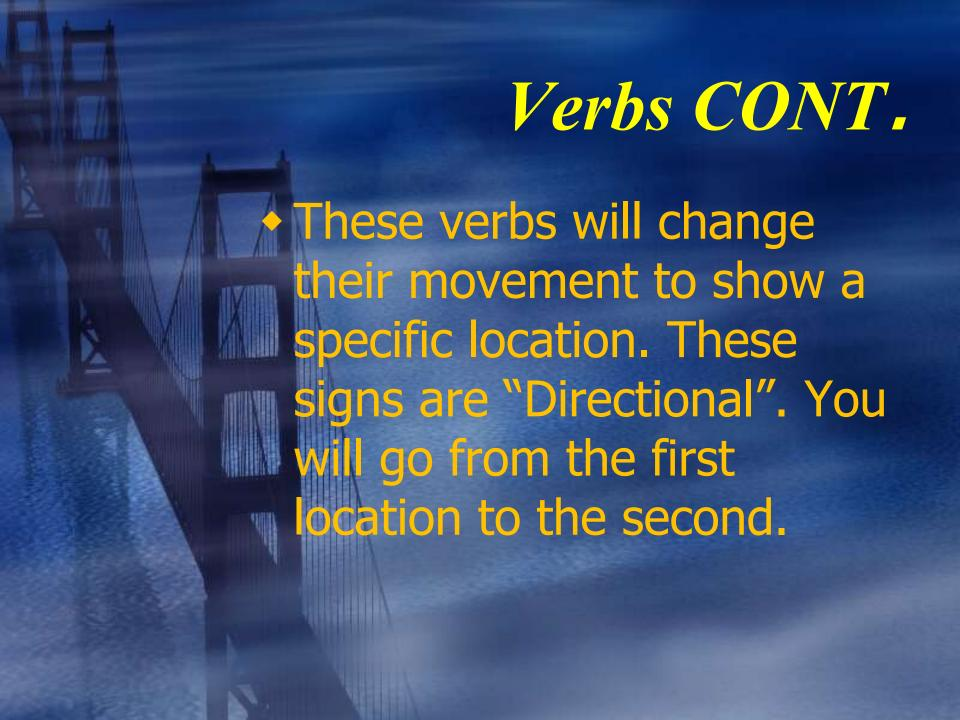


Vocabulary Practice

Thanks	Excuse me	Sorry
Sure	Library	Book Store
Cafeteria	T.V.	Restroom
Desk	Table	Chair
Ask	Help	Tell

Show	Look-At	Pay	
Give	Send	Today	
Come/go	Bring/Carry	Move	
Come on	With	Fine	
Can	Wait one minute	Hurry	
What	Need	box	





...The long way: Culture Norms

- When you see two people signing do you...
 - A. Walk through them while saying "sorry"
 - B. Walk around if possible
 - C. Run up to the person and say I AM TAKING ASL... YOU ARE DEAF!?
 - D. Walk through while signing Excuse me.

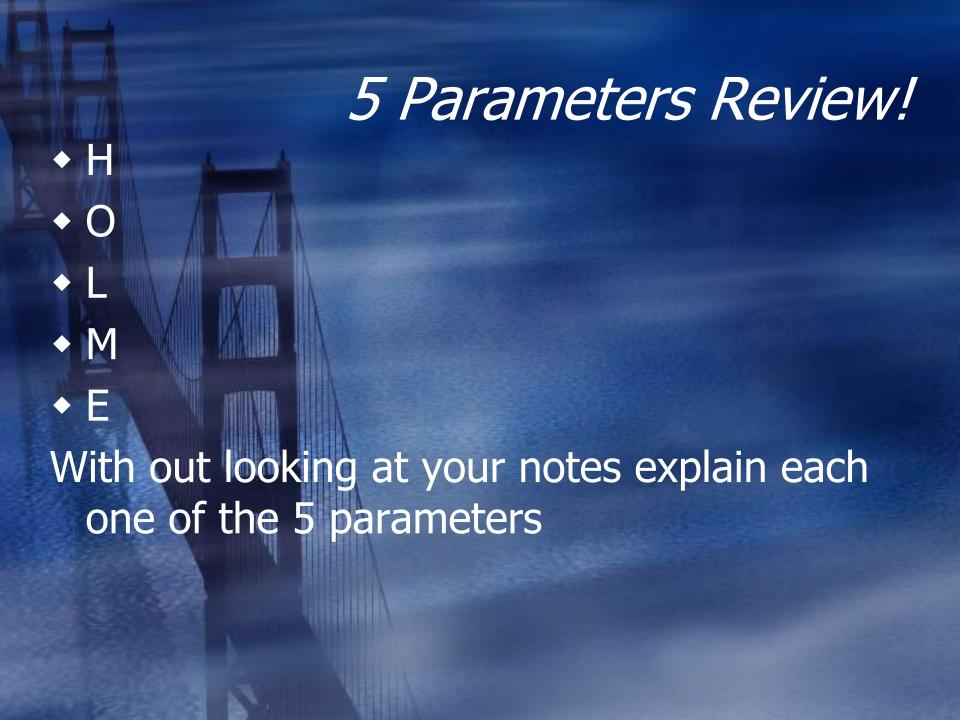
Chose any examples that apply....



The answer(s) are.....

B & D

If you see two people having a conversation it is important that you attempt to walk around them if at all possible. When you block their view for an attended period of time a person may miss some important information/signs. If you MUST walk through be polite and sign excuse me. It should be a quick sign so you are not disrupting their conversation.



..... The answers are....

- H-Hand shape it gives the specific shape your hand should be in when producing a specific sign.
- 0-Orientation refers to palm orientation and explains if your palm is facing in out/down/up/in.
- L-Location refers to where the sign takes place in the designated "signing space"
- M-Movement is referring to how the hands move while producing the sign.
- E-Expressions is referring to your non-manual signs. Which includes facial expressions, body language, and signing speed/style.

HOMEWORK

DUE NEXT CLASS PERIOD

You will pick three signs from chapter three and write all 5 of the parameters for each sign.

HINT *When you describe your parameters to a partner it should be enough information for them to accurately produce the sign.

Class Assignment Example

- 1. Signed Word
 - H-
 - **+** O-
 - + L
 - M
 - E
 - 2. Signed Word

O

E

M

E

3.Signed Word

ACTIVITY #1 Write down the following sentences in gloss.

- 1. My mom is going to the library
- 2. My dad is going to class.
- 3. My brother is going to college.
- 4. My sister is going to the book store.
- 5. My boyfriend is going to the cafeteria.



- 6. Can you please bring the box with you?
- 7. Please help me carry the paper.
- 8. Excuse me, can you move the chair please?
- 9. Can you move the TV? Thanks so much!
- 10. Please bring the book with you.

ACTIVITY #2 Directional Verbs

Copy down the following prompts and practice signing with a friend.

- 1. Send you a box
- 2. Send another student a box
- 3. Show you a book
- 4. Show another student a book
- 5. Ask another student his/her name
- 6. Tell another student his/her name
- 7. Give you a book
- 8. Give another student a book
- 9. Pay you
- 10. Pay another student

Need... Want...Have Activity #3

You will be interviewing three ASL asking them items they NEED, WANT, HAVE, and LOVE in their life.

	Student #1	Student #2	Student #3
Question #1			
Question #2			
Question #3			
Question #4			



Question 1- What is one thing you need?

Question 2- What do you want right now?

Question 3- What is one thing you already have?

Question 4- What is one thing you LOVE!?

WE will gloss these questions together. Once finished you will interview your friends. Be sure to change answers and remember VOICES OFF!