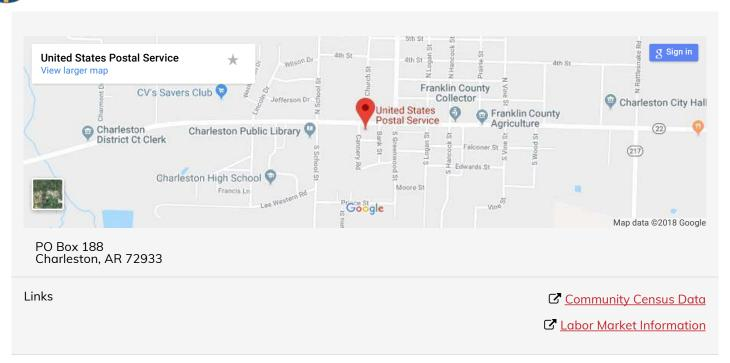




Information

Grades Served	K - 12
Enrollment	882
County	Franklin
Congressional District	Arkansas's 4th Congressional District
Со-ор	Guy Fenter Education Service Cooperative - 2420000
Representatives	Jon S. Eubanks - 74 Charlotte V. Douglas - 75 Sarah Capp - 82
Senators	Bryan King - 5 Gary Stubblefield - 6 Terry Rice - 9
School Board Count	5
Zoned Status	× NO





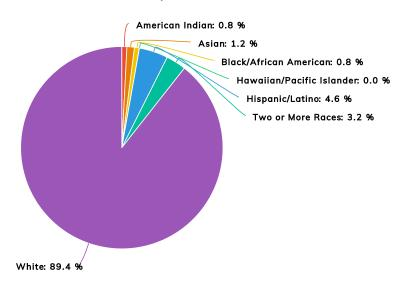


Statistics

College Going Rate	65 %
Per Pupil Expenditures	\$8,111.85
Graduation Rate	95 %
Student to Teacher Ratio	13 : 1
Average Class Size	16

English Learners	0 %
Low Income	50 %
Average Years Teaching Experience	13.62
Students Eligible to Receive Special Education	11 %

Race/Ethnicity







Schools

Name	LEA	Grades Served	Enrollment	Letter Grade
Charleston Elementary School	2402006	K - 6	477	
Charleston High School	2402007	7 - 12	405	



Charleston Elementary School



Charleston School District



LEA 2402006

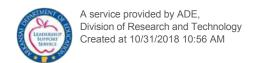


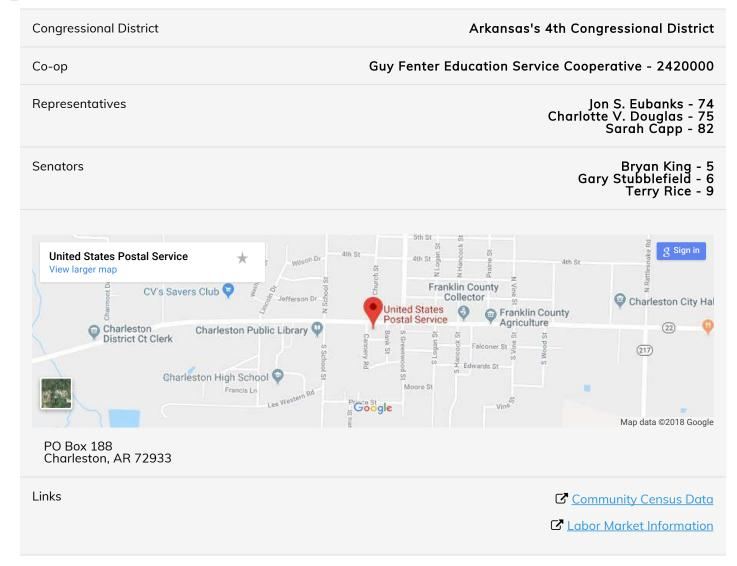


Information

School District	Charleston School District - 2402000
Grades Served	K - 6
Enrollment	477
School Hours	8:00 AM - 3:10 PM
Before School Program	N/A
After School Program	✓ YES
Weekend Program	N/A
Summer Program	N/A
Breakfast Program (No cost to students)	N/A
Lunch Program (No cost to students)	N/A
Academic Programs	None
Enrichment Programs	None
Waivers view details	Flexible Schedule

County	Franklin
--------	----------





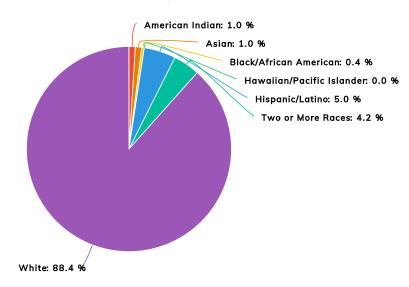


Statistics

College Going Rate	N/A
District Per Pupil Expenditures	\$8,111.85
Graduation Rate	N/A
Student to Teacher Ratio	14 : 1
Average Class Size	18

English Learners	0 %
Low Income	53 %
Average Years Teaching Experience	15.15
Students Eligible to Receive Special Education	13 %

Race/Ethnicity



ESSA School Index

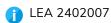
Data not available for year 2015-2016

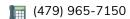


Charleston High School



Charleston School District



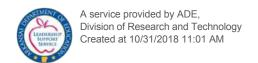




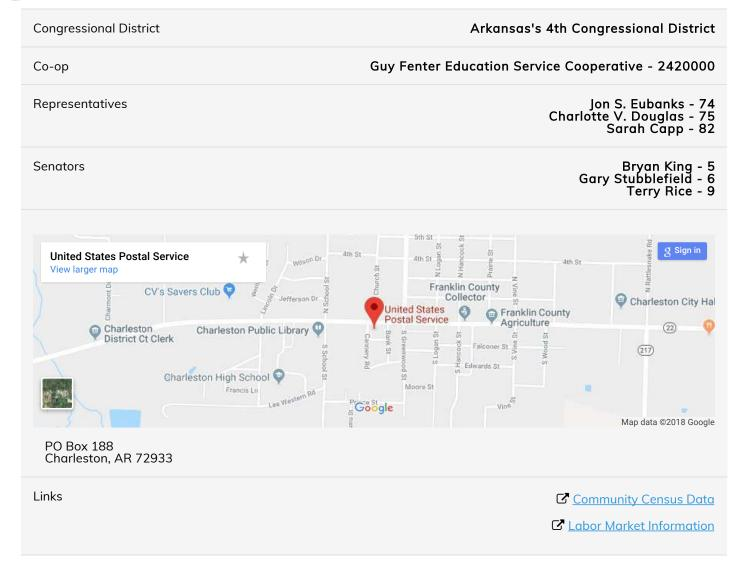
Information

School District	Charleston School District - 2402000
Grades Served	7 - 12
Enrollment	405
School Hours	8:00 AM - 3:10 PM
Before School Program	N/A
After School Program	✓ YES
Weekend Program	N/A
Summer Program	N/A
Breakfast Program (No cost to students)	N/A
Lunch Program (No cost to students)	N/A
Academic Programs	None
Enrichment Programs	None
Waivers view details	Flexible Schedule

County	Franklin
--------	----------









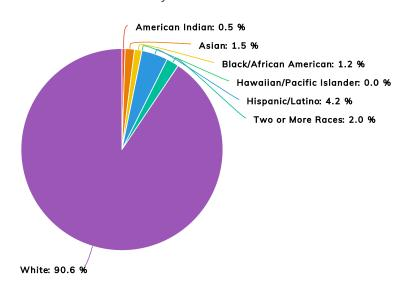


Statistics

College Going Rate	65 %
District Per Pupil Expenditures	\$8,111.85
Graduation Rate	95 %
Student to Teacher Ratio	11 : 1
Average Class Size	14

English Learners	0 %
Low Income	46 %
Average Years Teaching Experience	11.32
Students Eligible to Receive Special Education	10 %

Race/Ethnicity



ESSA School Index

Data not available for year 2015-2016