
Rest Art

Look at the images of the different RESTS in musical notation. What else do they remind you of? Draw your own image that reminds you of a rest. (For example: a whole rest looks like a hole in the ground, but it could also be a cup, a boat... use your imagination!)

Pictures of the Rest Family:



What do the rests look like to you? Draw it below!


Note Cal
artoons






Note Cartoon!

Use these music symbols to create your own note cartoon!







Make your own percussion instrument from common household items. It's EASY!



Items you need:



toilet paper roll (empty) or empty food can
dry beans or dry rice
paper (any type)
tape (any type)
decorations (of your choice)

- 1. Tape one end of your paper roll shut with paper.
- 2. Add beans or rice (no more than ½ full).
- 3. Tape the remaining end of the tube shut.
- 4. Make sure your taped ends are secure, then test your shaker.
- 5. Finish by decorating with crayons, markers, etc...





Listening and Analyzing 2

Song Title:		Composer:				
1. I can hear:						
Violin	Violins		0	Flut	e	
Drum	S	Trumpet		Guit	ar	
2. The dynamic of	the mus	ic is:				
Loud	Soft	Getting Louder		Getting	Softer	
3. This music mak	es me fe	el:				
Нарру	9	Sad	Surprised		Sacred	
Excited	SI	ееру	Silly	Angry		
4. How would you	move to	this music	?			
Walk [Dance	March	Sway	Skip	Нор	
6. What kind of m	usic grou	ıp do you h	ear?			
Orche Rock B		Chorus Solo Perfor Jazz Band		Solo Perforn	ner	
7. Touch the beat	as the m	usic plays:				
		1				
		Ī			ı	