# Math - Monday 4/20/2020

- 1. Count to 100
- 2. Addition fluency
- 3. Subtraction fluency
- 4. EnVision Math Notebook Pages
- 5. Number writing

### Count to 100

Have your child start at 1 and try and count to 100. Write down any numbers missed/skipped, and write down the number they stopped at.

> Missed #s:\_\_\_\_\_ Stopped at:\_\_\_\_\_

> > Initial:\_\_\_\_

1	2	3	4	5	6	7	8	9	10
П	12	13	14	15	16	17	18	19	20
21	22	23	24	25	26	27	28	29	30
31	32	33	34	35	36	37	38	39	40
41	42	43	44	45	46	47	48	49	50
51	52	53	54	55	56	57	58	59	60
61	62	63	64	65	66	67	68	69	70
71	72	73	74	75	76	77	78	79	80
81	82	83	84	85	86	87	88	89	90
91	92	93	94	95	96	97	98	99	100

### Addition Fluency

Set a timer for **1 minute** - Have your child answer as many addition problems as possible in that minute. Review the ones missed after

4+0=	2+3=	2+1=	1+3=
4+1=	2+2=	3+1=	2+0=
1+2=	5+0=		/10

### Subtraction Fluency

Set a timer for 1 minute - Have your child answer as many subtraction problems as possible in that minute. Review the ones missed after.

3-2=	4-1=	2-1=	4-0=
2-2=	5-0=	3-1=	1-1=
4-3=	5-3=		/10

### EnVision Math Notebook

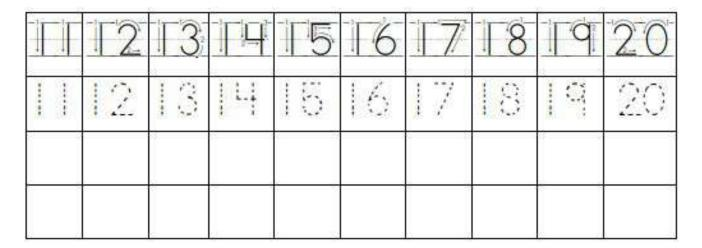
Topic 12 - Lesson 5 - Describe and identify solid figures.

- Look around the house for things that are 3d shapes. Examples: cones, spheres, cubes, etc.
- Pgs. 481-484
  - Follow directions at the bottom of the pages

# Monday - Number Writing

Trace the numbers 1-30 and then write 1-30 (2 times) in the blank boxes!

Ŧ	2	3	H	5	6	7	8	q	FO
	2	3	1.1	0	6	7	8	q	10
i	,	- 							
			<u>.</u>					u	



30		29	7-1-	28	1111	27		26	3	25		14	23	22	21
30		29	A second	28	100 1000	27	Sum and	26		25	214		23	22	21
			ŝ		2		1					25			
	*		Ś		2	5			25						

### <u>Math - Tuesday 4/21/2020</u>

- 1. Count to 100
- 2. Addition fluency
- 3. Subtraction fluency
- 4. EnVision Math Notebook Pages
- 5. Number Writing

#### Count to 100 Have your child start at 1 and try and count to 100. Write down any numbers missed/skipped, and write down the number they stopped at.

Missed #s:\_\_\_\_\_ Stopped at:\_\_\_\_\_

Initial:\_\_\_\_\_

1	2	3	4	5	6	7	8	9	10
11	12	13	14	15	16	17	18	19	20
21	22	23	24	25	26	27	28	29	30
31	32	33	34	35	36	37	38	39	40
41	42	43	44	45	46	47	48	49	50
51	52	53	54	55	56	57	58	59	60
61	62	63	64	65	66	67	68	69	70
71	72	73	74	75	76	77	78	79	80
							88		

### Addition Fluency

Set a timer for **1 minute** - Have your child answer as many addition problems as possible in that minute. Review the ones missed after

1+4=	2+2=	2+1=	1+1=
0+5=	0+1=	4+0=	2+3=
5+0=	0+0=		/10

#### Subtraction Fluency

Set a timer for 1 minute - Have your child answer as many subtraction problems as possible in that minute. Review the ones missed after.

4-0=	3-0=	0-0=	4-1=
3-3=	1-0=	5-3=	4-3=
5-5=	5-4=		/10

### EnVision Math Notebook

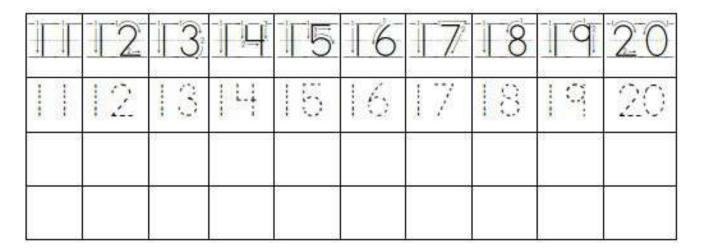
Topic 12 - Lesson 6 - I can describe shapes in the environment Pgs. 485-488

• Follow directions at the bottom of the pages.

## Tuesday - Number Writing

Trace the numbers 1-30 and then write 1-30 (2 times) in the blank boxes!

Ŧ	2	3	H	5	6	7	8	q	FO
	2	3	1.1	0	6	7	8	q	10
i	,	- 							
			<u>.</u>					u	



30		29	7-1-	28	1111	27		26	3	25		14	23	22	21
30		29	A second	28	100 1000	27	Sum and	26		25	214		23	22	21
			ŝ		2		1					25			
	*		Ś		2	5			25						

## Math - Wednesday 4/22/2020

- 1. Count to 100
- 2. Addition fluency
- 3. Subtraction fluency
- 4. EnVision Math Notebook Pages
- 5. Number Writing

#### **Count to 100** Have your child start at 1 and try and count to 100. Write down any numbers missed/skipped, and write down the number they stopped at.

Missed #s:\_\_\_\_\_ Stopped at:\_\_\_\_\_

Initial:\_\_\_\_\_

1	2	3	4	5	6	7	8	9	10
П	12	13	14	15	16	17	18	19	20
21	22	23	24	25	26	27	28	29	30
31	32	33	34	35	36	37	38	39	40
41	42	43	44	45	46	47	48	49	50
51	52	53	54	55	56	57	58	59	60
61	62	63	64	65	66	67	68	69	70
71	72	73	74	75	76	77	78	79	80
81	82	83	84	85	86	87	88	89	90
91	92	93	94	95	96	97	98	99	100

### Addition Fluency

Set a timer for **1 minute** - Have your child answer as many addition problems as possible in that minute. Review the ones missed after

3+1=	3+0=	3+2=	0+4=
0+2=	1+3=	1+2=	4+1=
1+0=	2+0=		/10

#### Subtraction Fluency

Set a timer for 1 minute - Have your child answer as many subtraction problems as possible in that minute. Review the ones missed after.

5-1=	3-1=	2-2=	2-1=		
1-1=	3-2=	5-2=	4-4=		
5-0=	4-2=	/10			

### **EnVision Math Notebook**

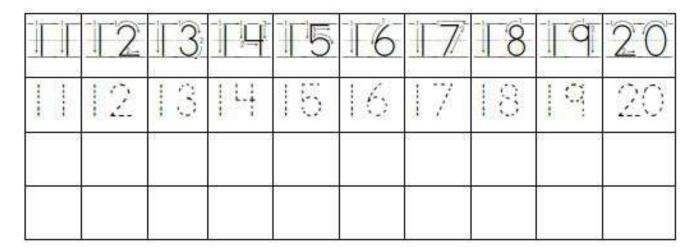
Topic 12 - Lesson 7 - Positional Words Pgs. 489-492

• Follow directions at the bottom of the pages

# Wednesday - Number Writing

Trace the numbers 1-30 and then write 1-30 (2 times) in the blank boxes!

Ŧ	2	3	4	5	6	7	8	q	FO
	2	<u></u>	1.1	0	6	7	8	q	10
			<u>.</u>					0	



21	22	23	24	25	26	27	28	29	30
21	22	23	24	25	26	27	28	29	30
		0						s <u> </u>	
				<u></u> .					

# Math - Thursday 4/23/2020

- 1. Count to 100
- 2. Addition fluency
- 3. Subtraction fluency
- 4. EnVision Math Notebook Pages
- 5. Number Writing

#### **Count to 100** Have your child start at 1 and try and count to 100. Write down any numbers missed/skipped, and write down the number they stopped at.

Missed #s:\_\_\_\_\_ Stopped at:\_\_\_\_\_

Initial:\_\_\_\_\_

1	2	3	4	5	6	7	8	9	10
П	12	13	14	15	16	17	18	19	20
21	22	23	24	25	26	27	28	29	30
31	32	33	34	35	36	37	38	39	40
41	42	43	44	45	46	47	48	49	50
51	52	53	54	55	56	57	58	59	60
61	62	63	64	65	66	67	68	69	70
71	72	73	74	75	76	77	78	79	80
81	82	83	84	85	86	87	88	89	90
91	92	93	94	95	96	97	98	99	100

### Addition Fluency

Set a timer for **1 minute** - Have your child answer as many addition problems as possible in that minute. Review the ones missed after

2+3=	1+0=	0+0=	3+0=		
4+1=	2+2=	1+3=	1+2=		
3+2=	4+0=	/10			

#### Subtraction Fluency

Set a timer for 1 minute - Have your child answer as many subtraction problems as possible in that minute. Review the ones missed after.

5-5=	4-1=	5-0=	3-0=		
4-3=	5-3=	5-1=	5-4=		
1-1=	3-3=	/10			

### EnVision Math Notebook

Topic 12 - Fluency practice

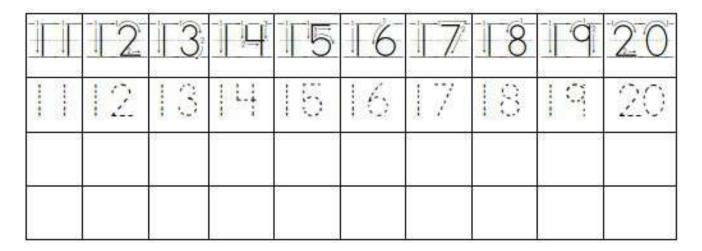
Pg. 493

Follow directions at the bottom of the page

## Thursday - Number Writing

Trace the numbers 1-30 and then write 1-30 (2 times) in the blank boxes!

Ŧ	2	3	H	5	6	7	8	q	FO
	2	3	1.1	0	6	7	8	q	10
i	,	- 							
			<u>.</u>						



21	22	23	24	25	26	27	28	29	30
21	22	23	24	25	26	27	28	29	30
		0						6	

## <u>Math - Friday 4/24/2020</u>

- 1. Count to 100
- 2. Addition fluency
- 3. Subtraction fluency
- 4. EnVision Math Notebook Pages
- 5. Number Writing

#### Count to 100 Have your child start at 1 and try and count to 100. Write down any numbers missed/skipped, and write down the number they stopped at.

Missed #s:\_\_\_\_\_ Stopped at:\_\_\_\_\_

Initial:\_\_\_\_\_

H		ur <b>n</b> (	jr	e	de	8	Ch	Ó	rt
1	2	3	4	5	6	7	8	9	10
П	12	13	14	15	16	17	18	19	20
21	22	23	24	25	26	27	28	29	30
31	32	33	34	35	36	37	38	39	40
41	42	43	44	45	46	47	48	49	50
51	52	53	54	55	56	57	58	59	60
61	62	63	64	65	66	67	68	69	70
71	72	73	74	75	76	77	78	79	80
81	82	83	84	85	86	87	88	89	90
91	92	93	94	95	96	97	98	99	100
	÷.,.		۰.						•

#### Addition Fluency

Set a timer for **1 minute** - Have your child answer as many addition problems as possible in that minute. Review the ones missed after

0+1=	1+4=	0+2=	0+1=		
2+1=	2+0=	5+0=	0+5=		
0+4=	3+1=	/10			

#### Subtraction Fluency

Set a timer for 1 minute - Have your child answer as many subtraction problems as possible in that minute. Review the ones missed after.

3-2=	4-1=	2-1=	4-0=		
2-2=	5-0=	3-1=	1-1=		
4-3=	5-3=	/10			


### EnVision Math Notebook

Review Double check your work

# Friday - Number Writing

Trace the numbers 1-30 and then write 1-30 (2 times) in the blank boxes!

Ŧ	2	3	1	5	6	7	8	<u>q</u>	FO
	2	<u>()</u>	L.	0	6	7	8	q	10
ē									
			<u>.</u>						



21	22	23	24	25	26	27	28	29	30
21	22	23	24	25	26	27	28	29	30
		87							