

This planner belongs to:

@ 2019 Amplify Education, Inc. and its licensors ${\bf www.amplify.com}$

All Rights Reserved.

No part of this publication may be reproduced, transmitted, transcribed, stored in a retrieval system, or translated into any other language in any form or by any means without the written permission of Amplify Education, Inc.

Core Knowledge Language Arts and CKLA are trademarks of the Core Knowledge Foundation.

Trademarks and trade names are shown in this book strictly for illustrative and educational purposes and are the property of their respective owners. References herein should not be regarded as affecting the validity of said trademarks and trade names.

Hello, Educator!

Your time is important, so Amplify created the Amplify CKLA Teacher Planner to assist you in planning daily, weekly, and unit-level instruction. The Teacher Planner brings together several resources, including year-long pacing guides, individual lessons and objectives, standards alignments and checklists, and much more. This planner was designed with you in mind—to ensure that your planning is easy and efficient.

Each page in the Lesson Planning Pages includes five days of Amplify CKLA instruction, listing brief lesson objectives, formative assessment objectives, and lesson standards. In each two-page spread, you will see two weeks' of lessons. There is space in each lesson for your own notes. Another feature on the lesson pages is a chart from the Year-Long Pacing Guide to help keep you on track during the school year.

Below is a list of the resources in the planner:

- Year-long Pacing Guide
- Lesson Planning Pages

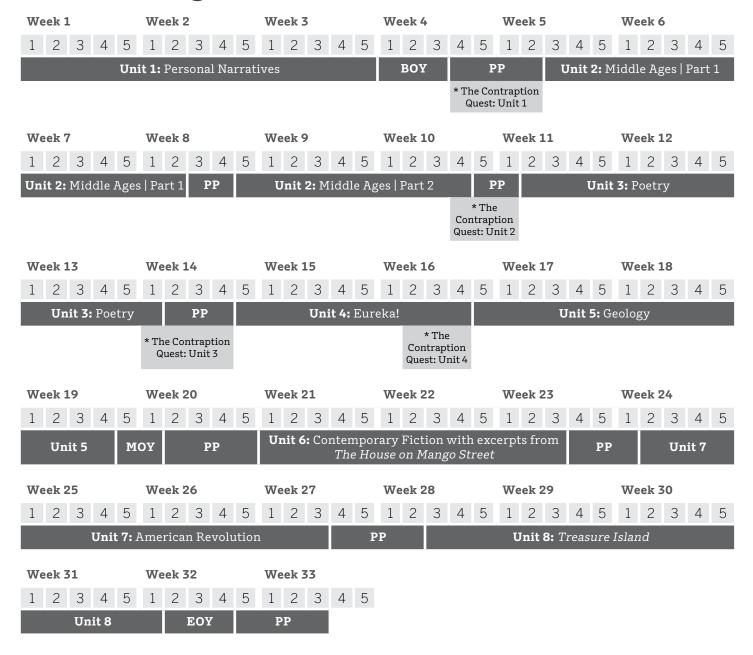
Additional Resources:

- Spelling Word List
- Master Supply List
- Standards Alignments
- · Standards Checklist
- · Four-Year Calendar
- Contacts
- Notes

Lesson Planning

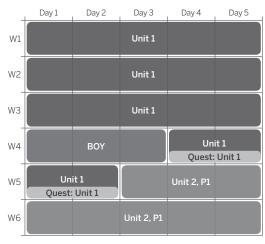
PreK	Kindergarten	Grade 1	Grade 2	Grade 3	Grade 4	Grade 5
All About Me	Nursery Rhymes and Fables	Fables and Stories	Fairy Tales and Tall Tales	Classic Tales	Personal Narratives	Personal Narratives
Families and Communities	The Five Senses	The Human Body	Early Asian Civilizations	Animal Classification	Empires in the Middle Ages	Early American Civilizations
Animals	Stories	Different Lands, Similar Stories	The Ancient Greek Civilization	The Human Body: Systems and Senses	Poetry	Poetry
Plants	Plants	Early World Civilizations	Greek Myths	The Ancient Roman Civilization	Eureka! Student Inventor	Adventures of Don Quixote
Habitats	Farms	Early American Civilizations	The War of 1812	Light and Sound	Geology	The Renaissance
Classic Tales	Native Americans	Astronomy	Cycles in Nature	The Viking Age	Contemporary Fiction: The House on Mango Street	The Reformation
Important People in American History	Kings and Queens	The History of the Earth	Westward Expansion	Astronomy: Our Solar System and Beyond	American Revolution	A Midsummer Night's Dream
	Seasons and Weather	Animals and Habitats	Insects	Native Americans: Regions and Cultures	Treasure Island	Native Americans
	Columbus and the Pilgrims	Fairy Tales	The U.S. Civil War	Early Explorations of North America		Chemical Matter
	Colonial Towns and Townspeople	A New Nation: American Independence	Human Body: Building Blocks and Nutrition	Colonial America		
	Taking Care of the Earth	Frontier Explorers	Immigration	Ecology		
	Presidents and American Symbols		Fighting for a Cause			

Grade 4 Pacing Guide



^{*} Please note that The Contraption Quest is represented at the end of units 1–4. We recommend completing the Quest units by the time they are listed on the Pacing Guide. Do not wait until the end of a unit to begin the Quest; it is designed for integration into instructional time through-out the core units as best suits individual classes.

WEEK ONE



Unit 1: Personal Narratives
Beginning-of-Year Assessment
Unit 2: Empires in the Middle Ages

Unit 1

Lesson 1 Introduction to Personal Narratives

- Write a paragraph about a memory
- Define personal narrative
- Infer information from memories
- · Write six-word memories

Formative Assessment: AP 1.1, AP 1.2, AP 1.3, AP 1.4

W.4.3. SL.4.1. RI.4.1. W.4.9

Unit 1

Lesson 2 Character Traits

- Describe main argument in "A Good Lie"
- Describe character traits using text evidence
- Identify peers' opinions and supporting evidence
- Write an opinion paragraph

Formative Assessment: AP 2.1, AP 2.2, Teacher Resource. AP 2.4

RI.4.2, RI.4.1, SL.4.3, W.4.1

5 Unit 1

Lesson 3 Cause and Effect

- · Explain how and why a character changed
- Write a paragraph about someone who changed them
- Make predictions based on listening to narratives

Formative Assessment: AP 3.1, AP 3.3, AP 3.4

RI.4.5, W.4.3a, SL.4.1

/ + Unit 1

Lesson 4 Sensory Details

- Summarize a text
- · Identify sensory details
- Write a paragraph using sensory details

Formative Assessment: AP 4.1, AP 4.2, AP 4.3

SL.4.2, RI.4.1, W.4.4

Unit 1

Lesson 5 Cooking Up Memories

- Describe events of "How to Eat a Guava"
- Present memory to partner
- Outline sequence of events

Formative Assessment: AP 5.1, Teacher Resources. AP 5.3

RI.4.2, SL.4.4, W.4.3

WEEK TWO

Unit 1

Lesson 6 Dialogue

- · Determine meaning of vocabulary
- Describe character traits using quotes
- Punctuate dialogue
- Write narrative including dialogue

Formative Assessment: AP 6.1, AP 6.2, AP 6.4, AP 6.6

L.4.6, RI.4.1, L.4.2b, W.4.3b

Unit 1

Lesson 7 Chronology and Transition Words

- Explain what text says
- Describe chronology of personal narrative
- Use transition words in planning narrative

Formative Assessment: AP 7.1, AP 7.2, AP 7.5

RI.4.1, RI.4.5, W.4.3c

5 Unit 1

Lesson 8 Supporting Sentences

- Identify details that demonstrate narrator's feelings
- Compare firsthand and secondhand accounts
- Complete planning personal narratives

Formative Assessment: AP 8.2, AP 8.3, AP 8.4

RI.4.1, RI.4.6, W.4.8

4 Unit 1

Lesson 9 Action!

- Infer character traits from actions
- Listen to narratives, provide constructive feedback
- · Draft introduction to personal narratives

Formative Assessment: AP 9.1, Teacher Resources, AP 9.3

RI.4.1, SL.4.1c, W.4.3a

) Unit 1

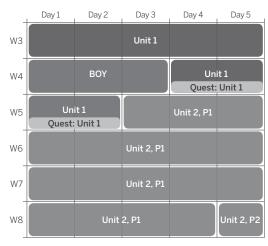
Lesson 10 Similes and Metaphors

- Identify and explain similes and metaphors
- Interpret and analyze simile or metaphor
- Include similes and metaphors in personal narratives

Formative Assessment: AP 10.1, AP 10.2, AP 10.4

L.4.5a, RI.4.1, W.4.3b

WEEK THREE



Unit 1: Personal Narratives
Beginning-of-Year Assessment
Unit 2: Empires in the Middle Ages

Unit 1

Lesson 11 Using Detail in Writing

- Identify details, analyze cause and effect, use descriptive words
- Draft second paragraph of personal narratives
- Replace nondescript verbs with vital verbs

Formative Assessment: AP 11.1, AP 11.2, AP 11.3

RI.4.5, W.4.3, L.4.3a

Unit 1

Lesson 12 It's All in the Details

- Identify and use textual details
- · Revise personal narrative drafts

Formative Assessment: AP 12.1, AP 12.2, AP 12.3

RI.4.1, W.4.3, W.4.5

5 Unit 1

Lesson 13 Conclusions: Finishing Strong

- Learn about strong conclusions, analyze conclusion
- Compose conclusions for personal narratives

Formative Assessment: AP 13.1, AP 13.2

RI.4.2, W.4.3e

4 Unit 1

Lesson 14 Revising Personal Narratives

- Prepare for and conduct interviews
- Offer peer feedback, revise personal narratives

Formative Assessment: Teacher Resources, AP 14.2, AP 14.3

SL.4.1, W.4.4, W.4.5

Unit 1

Lesson 15 Sharing Your Work

- Use self-evaluation and revision checklist to complete final work
- Prepare for and conduct interviews about personal narratives

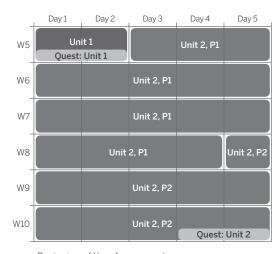
Formative Assessment: AP 15.1, Teacher Resources

W.4.5, SL.4.1

WEEK FOUR

Unit 1 Beginning-of-Year Assessment Day 1	Unit 1 Beginning-of-Year Assessment Day 2	Unit 1 Beginning-of-Year Assessment Day 3
Unit 1 Pausing Point Day 1 The Contraption Quest: Unit 1	Unit 1 Pausing Point Day 2 The Contraption Quest: Unit 1	

WEEK FIVE



Beginning-of-Year Assessment Unit 2: Empires in the Middle Ages Unit 1

Pausing Point Day 3

The Contraption Quest: Unit 1

Unit 1

Pausing Point Day 4

The Contraption Quest: Unit 1

5 Unit 2 | Part 1

Lesson 1 The Middle Ages

- Sequence five events on timeline
- Paraphrase information from Reader

Formative Assessment: AP1.1

RI.4.7, RI.4.1

Lesson 2 Lords and Serfs

- Explain relationship between lords and serfs
- · Identify nouns and adjectives
- Use knowledge of prefixes, read and interpret unfamiliar words
- Use a graphic organizer, produce clear and coherent writing

Formative Assessment: AP 2.4. AP 2.5. AP 2.6

RI.4.1, L.4.1, RF.4.3a, W.4.9

Unit 2 | Part 1

Lesson 3 Writing an Informative Paragraph about Lords

- Explain concept of feudalism as way of life
- Draft an informative paragraph

Formative Assessment: AP 2.6

RI.4.3, W.4.2

WEEK SIX

Unit 2 | Part 1

Lesson 4 Knights and Castles

- Explain why knights and castles were needed in Middle Ages
- Form and use prepositional phrases
- Use knowledge of prefixes and root words, read and interpret unfamiliar words
- · Produce clear and coherent writing

Formative Assessment: AP 4.2, AP 4.4, AP 4.5, AP 2.6

RI.4.1, RI.4.3, L.4.1e, RF.4.3a, W.4.9

Unit 2 | Part 1

Lesson 5 Towns in the Middle Ages

- · Answer questions about medieval towns
- · Draft informative paragraph

Formative Assessment: AP 5.2, AP 2.6

RI.4.1, L.4.6, SL.4.1, W.4.2, W.4.9

Unit 2 | Part 1

Lesson 6 Manors and Towns

- Refer to examples of medieval towns changing way of life
- Demonstrate understanding of adverb and its function
- Correctly use words to, too, two
- Use knowledge of morphology and prefixes to read and interpret unknown words

Formative Assessment: AP 6.1. AP 6.2. AP 6.3

RI.4.1, SL.4.1, L.4.1, L.4.1g, RF.4.3

- Unit 2 | Part 1

Lesson 7 The Power of the Church in the Middle Ages

- Discuss influence of the church on daily lives of people
- Produce clear and coherent writing comparing medieval lives

Formative Assessment: AP 7.2

RI.4.1, SL.4.1, W.4.9

Unit 2 | Part 1

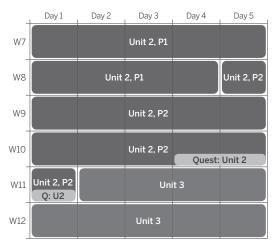
Lesson 8 Positive Aspects of Life in the Middle Ages

- Participate in small group discussion, cite evidence from text
- Use text to support opinions

Formative Assessment: AP 8.1

RI.4.1, SL.4.1, W.4.9, W.4.1b

WEEK SEVEN



Unit 2: Empires in the Middle Ages Unit 3: Poetry

Unit 2 | Part 1

Lesson 9 The Battle That Changed History

- Use textual evidence to support author's claim
- Distinguish need for adjective or adverb
- Use knowledge of morphology and prefixes to read and interpret unknown words
- Demonstrate understanding of spelling words

Formative Assessment: AP 9.2. AP 9.3. AP 9.4

RI.4.8, L.4.1, RF.4.3, L.4.4

Unit 2 | Part 1

Lesson 10 Persuasive Paragraph

- Demonstrate knowledge of correct spelling
- Answer questions about Battle of Hastings
- · Plan persuasive paragraph

Formative Assessment: AP 10.1, AP 10.2, AP 10.3

L.4.2, RI.4.1, W.4.1

5 Unit 2 | Part 1

Lesson 11 Introduction to King Henry II

- Discuss effect King Henry II had on England
- Identify subject and predicate
- Identify and use words with root arch
- Spell targeted words

Formative Assessment: AP 11.2, AP 11.3

RI.4.3, L.4.1, L.4.4b, L.4.2d

/ — Unit 2 | Part 1

Lesson 12 Two Views on King Henry II

- Evaluate positive and negative actions King Henry II took
- · Paraphrase facts from text

Formative Assessment: AP 10.3

RI.4.3, W.4.1b, W.4.1c

Unit 2 | Part 1

Lesson 13 Magna Carta

- Evaluate importance of Magna Carta
- Draft and edit persuasive paragraph

Formative Assessment: AP 13.2. AP 13.4

RI.4.1. W.4.1

WEEK EIGHT

Unit 2 | Part 1

Lesson 14 A Changing World

- Identify impact of Middle Ages on our lives today
- Identify parts of speech, subjects, predicates
- Select correct words with root arch
- Practice spelling targeted words

Formative Assessment: AP 14.2, AP 14.3, AP 14.4, AP 14.5

RI.4.3, L.4.1, L.4.4b, L.4.2d

Unit 2 | Part 1

Lesson 15 Mid-Unit Assessment

Unit 2 | Part 1
Pausing Point 1 Day 1

4 Unit 2 | Part 1

Pausing Point 1 Day 2

Unit 2 | Part 2

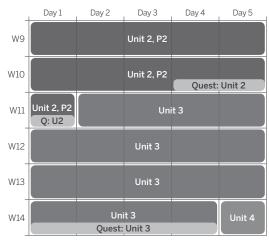
Lesson 16 Introduction to the Islamic Empire

- Place major events on timeline and map
- Answer questions about information in text

Formative Assessment: AP 16.1. AP 16.2

RI.4.3, RI.4.1

WEEK NINE



Unit 2: Empires in the Middle Ages

Unit 3: Poetry

Unit 4: Eureka! Student Inventor

Unit 2 | Part 2

Lesson 17 The Birth of a New Religion

- Answer questions about Muhammad's life
- · Identify and correct sentence fragments
- · Correctly use prefixes in context
- Scan text to find quotes about particular topic

Formative Assessment: AP 17.1, AP 17.2, AP 17.3, AP 17.4, AP 17.5, AP 17.6

RI.4.1, L.4.1f, L.4.3, W.4.8

Unit 2 | Part 2

Lesson 18 Muhammad's Early Life

- Sequence events related to spread of Islam
- Paraphrase information from text

Formative Assessment: AP 18.1, AP 18.2, AP 18.3

RI.4.3, W.4.8

5 Unit 2 | Part 2

Lesson 19 Battle of Yarmouk

- Present annotated diagram of Battle of Yarmouk
- Generate four types of sentences
- Use words with root graph
- Pronounce and use spelling words in sentences

Formative Assessment: AP 19.1, AP 19.2, AP 19.3, AP 19.4, AP 19.5

RI.4.7, L.4.1, L.4.4b, L.4.4

+ Unit 2 | Part 2

Lesson 20 A Civil War

- Answer questions about two major branches of Islam
- Collect details to plan historical fiction pieces

Formative Assessment: AP 20.1, AP 20.2, AP 20.3, AP 20.4, AP 20.5

RI.4.1, W.4.8

Unit 2 | Part 2

Lesson 21 Writing Historical Fiction

- Answer questions about Umayyad dynasty
- Draft historical fiction using elements of a story

Formative Assessment: AP 21.1, AP 21.2, AP 21.3, AP 21.4

RI.4.1. W.4.3

WEEK TEN

Unit 2 | Part 2

Lesson 22 The Classical Age

- Identify and discuss features of classical Islamic architecture
- Form and use progressive verb tense
- Use words with root graph accurately
- Correctly use vocabulary words in sentences

Formative Assessment: AP 22.1. AP 22.2 AP 22.3

RI.4.1, L.4.1b, L.4.4

Unit 2 | Part 2

Lesson 23 The Crusades

- Demonstrate ability to spell targeted words
- Answer questions about Crusades
- Present historical fiction stories, provide feedback

Formative Assessment: AP 23.1, AP 23.2

L.4.2, RI.4.1, SL.4.4

5 Unit 2 | Part 2

Lesson 24 Features of a Fable

- · Generate fable with morals
- Identify parts of speech, correct fragments and run-ons, write four sentence types
- Use suffix -y to change nouns into adjectives
- Practice using words accurately in sentences

Formative Assessment: AP 24.1, AP 24.2, AP 24.3, AP 24.4

RL.4.2, L.4.1, L.4.4

Unit 2 | Part 2

Lesson 25 End of Unit Assessment

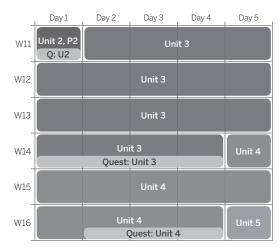
The Contraption Quest: Unit 2

) Unit 2 | Part 2

Pausing Point 2 Day 1

The Contraption Quest: Unit 2

WEEK ELEVEN



Unit 2: Empires in the Middle Ages

Unit 3: Poetry

Unit 4: Eureka! Student Inventor

Unit 5: Geology

Unit 2 | Part 2

Pausing Point 2 Day 2

The Contraption Quest: Unit 2

Unit 3

Lesson 1 "Little Red Riding Hood and the Wolf"

- Discuss plot of "Little Red Riding Hood and the Wolf"
- Identify textual evidence, determine meaning of text
- Identify stanza, stanza break, line, rhyme within text

Formative Assessment: Teacher Resources, PJ 1.1, PJ 1.2

SL.4.1b. RL.4.1. L.4.6

5 Unit 3

Lesson 2 "Ask Aden" and "Wishes"

- Identify textual evidence, determine meanings of texts
- Define repetition, alliteration, create original work using alliteration
- Compose questions, assemble into original poem

Formative Assessment: PJ 2.1. PJ 2.2. PJ 2.3

RL.4.1, L.4.3, W.4.4

↓Unit 3

Lesson 3 "My First Memory (of Librarians)"

- Identify points of view, apply knowledge while reading poem
- Record information about own experiences, plan memory poem

Formative Assessment: PJ 3.2, PJ 3.4, PJ 3.5

RL.4.3, RL.4.6, W.4.8

) Unit 3

Lesson 4 "Harlem" (Lesson 1 of 2)

- · Discuss "Harlem," interpret similes
- Compose original, simile-rich poems in response to questions

Formative Assessment: PJ 4.1, PJ 4.2, PJ 4.3

RL.4.4, L.4.5a, W.4.4, L.4.5

WEEK TWELVE

Unit 3

Lesson 5 "Harlem" (Lesson 2 of 2)

- · Identify figurative language
- · Answer questions about biographical note
- Assimilate information from video on Harlem Renaissance
- Use historical and cultural context to answer questions
- · Use teacher feedback to plan revisions

Formative Assessment: PJ 5.1, PJ 5.2, PJ 5.3, PJ 5.4, PJ 5.5

L.4.5, RI.4.1, SL.4.2, RL.4.2, W.4.5, W.4.8

Unit 3

Lesson 6 From "Why We Play Basketball"

- Learn about tone, match tones to audiences and occasions
- Use details from text to infer tone and meaning, affect of repetition on tone
- · Draft memory poems

Formative Assessment: Teacher Resources, PJ 6.2, PJ 6.3

SL.4.1, RL.4.1, RL.4.3, W.4.4, W.4.8

5 Unit 3

Lesson 7 "I Hear America Singing"

- · Read original poems aloud, give feedback
- · Identify how Whitman characterizes America
- · Compose poems about school day

Formative Assessment: Teacher Resources, PJ 7.1, PJ 7.2, PJ 7.3, PJ 7.4

SL.4.1, SL.4.2, RL.4.1, W.4.1, W.4.4

4 Unit 3

Lesson 8 From "She Had Some Horses" (Lesson 1 of 2)

- Read from Joy Harjo's "She Had Some Horses"
- Define, identify, and explain anaphora, metaphor

Formative Assessment: Teacher Resources, PJ 8.1

SL.4.1b, RL.4.1, L.4.5

Unit 3

Lesson 9 From "She Had Some Horses" (Lesson 2 of 2)

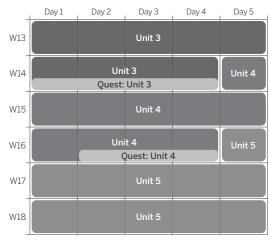
- Read passages from "She Had Some Horses"
- Use textual detail as evidence about poem's meaning
- Plan and draft poems that use anaphora to describe characters

Formative Assessment: Teacher Resources, PJ 9.1, PJ 9.2, PJ 9.3

SL.4.1b, RL.4.1, L.4.5, W.4.3, W.4.4, W.4.5

_
_
_
_
_

WEEK THIRTEEN



Unit 3: Poetry

Unit 4: Eureka! Student Inventor

Unit 5: Geology

Unit 3

Lesson 10 "Words Free as Confetti"

- Identify and create examples of alliteration; identify and explain similes
- Compose poems using alliteration and detailed descriptions

Formative Assessment: PJ 10.1, PJ 10.2, PJ 10.3

RL.4.4, L.4.5, W.4.3, W.4.4

Unit 3

Lesson 11 "Fog"

- Identify extended metaphor, explain various details
- Construct original poems using extended metaphors

Formative Assessment: PJ 11.1, PJ 11.2

RL.4.1, RL.4.4, L.4.5, W.4.3, W.4.4

$\int Unit 3$

Lesson 12 "Casey at the Bat" (Lesson 1 of 2)

- · Answer questions about poem read aloud
- Summarize text, identify poetic devices

Formative Assessment: PJ 12.1, PJ 12.2, PJ 12.3

SL.4.2, RL.4.1, RL.4.2, RL.4.4

+ Unit 3

Lesson 13 "Casey at the Bat" (Lesson 2 of 2)

- Examine elements of poem, define how poem differs from short story
- · Write narrative poems

Formative Assessment: PJ 13.1, PJ 13.2, PJ 13.3

RL.4.5. W.4.3. W.4.4

) Unit 3

Lesson 14 From Kavikanthabharana

- Describe responsibilities of poet, identify poet's tools
- Write advice poems for new readers of poetry

Formative Assessment: PJ 14.1, PJ 14.2, PJ 14.3

RL.4.1, RL.4.2, RL.4.4, W.4.9, W.4.4

WEEK FOURTEEN

Unit 3 Lesson 15 Unit Assessment The Contraption Quest: Unit 3

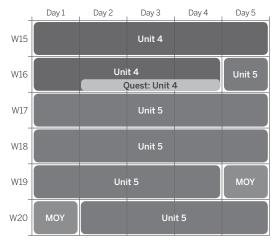
Unit 3
Pausing Point Day 1
The Contraption Quest: Unit 3

Junit 3
Pausing Point Day 2
The Contraption Quest: Unit 3

Hunit 3
Pausing Point Day 3
The Contraption Quest: Unit 3

Unit 4
Lesson 1 Welcome to Eureka!—Collaboration
Discuss and practice collaboration
Integrate ideas from two texts
Write about own collaboration experience
Formative Assessment: AP 1.2, AP 1.4
SL.4.1, SL.4.1b, RI.4.9, W.4.4

WEEK FIFTEEN



Unit 4: Eureka! Student Inventor

Unit 5: Geology

Middle-of-Year Assessment

Unit 4

Lesson 2 Those Fascinating Judges—Research

- Complete close reads of inventor biographies
- Draw evidence from inventor biographies to support research

Formative Assessment: Inventor Cards

RI.4.1, RI.4.2, W.4.9

Unit 4

Lesson 3 Lovin' the Light Bulb—Research/Introduction to Pitching

- Read informational texts about major inventions
- Write opinion piece about importance of the light bulb
- Summarize best practices for oral presentations
- Use audio recordings to enhance oral presentations
- Acquire vocabulary about inventions

Formative Assessment: AP 3.2, AP 3.3

RI.4.3, W.4.1, W.4.1b, SL.4.2, L.4.5, L.4.6

5 Unit 4

Lesson 4 Speaking with Style—Pitching

- Use research to create oral pitch for invention
- Listen to presentations, take notes, paraphrase information
- Use audio recordings to enhance presentations
- Write and present skit with dialogue

Formative Assessment: AP 4.2, AP 4.3

SL.4.4, SL.4.2, L.4.5, W.4.3

∔ Unit 4

Lesson 5 Invention Breeds Invention— Knowledge

- Describe chronology, causes, effects of Louis Braille's invention
- Read technical texts, interpret diagrams about machines
- Integrate information about prior inventions and simple machines

Formative Assessment: AP 5.1, AP 5.2

RI.4.5, RI.4.3, W.4.4

) Unit 4

Lesson 6 Looking at It from Many Perspectives—Documentation

- Create texts to document inventors, including diagrams
- Collaborate to generate ideas, respond to new challenge

Formative Assessment: Diagrams on Board, AP 6.6

W.4.2, SL.4.1b

WEEK SIXTEEN

Unit 4

Lesson 7 If At First You Don't Succeed—Failure

- Participate in collaborative discussions to evaluate inventions
- · Write an opinion piece

Formative Assessment: AP 7.2

SL.4.1c, W.4.1b

Unit 4

Lesson 8 Why We Invent—Identifying Challenges

- Revise or complete writing challenges
- Write informative pieces describing invention idea
- · Share ideas about inventions

Formative Assessment: Writing Make-Up Time, AP 8.2, AP 8.4

W.4.10, W.4.2, SL.4.1b

The Contraption Quest: Unit 4

5 Unit 4

Lesson 9 Final Challenge Part 1—Invent!

- · Write detailed explanation of invention
- Listen to classmates, pose questions, offer feedback
- Write, rehearse, create illustrations for invention pitch
- Discuss and choose audio recordings for final presentations

Formative Assessment: AP 9.1, AP 9.2

W.4.1b, SL.4.1c, SL.4.4, L.4.5

The Contraption Quest: Unit 4

4 Unit 4

Lesson 10 Final Challenge Part 2—Pitch Your Invention!

- Present invention, support pitch with diagram or model demonstration
- Write reflection on experiences

Formative Assessment: Judges' Rubric for Invention Pitches. AP 10.1

SL.4.4, W.4.10

The Contraption Quest: Unit 4

) Unit 5

Lesson 1 Geology

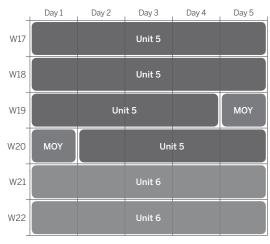
- Identify different areas of study about Earth, ask guestions about Earth
- Describe how knowledge of Earth's surface has changed

Formative Assessment: AP 1.1, AP 1.3, AP 1.4

RI.4.1, RI.4.3, RI.4.7, RI.4.8

/	

WEEK SEVENTEEN



Unit 5: Geology

Middle-of-Year Assessment

Unit 6: Contemporary Fiction

Unit 5

Lesson 2 Earth's Layers and Plate Tectonics

- Identify and describe Earth's layers and tectonic plates
- · Identify correct location of commas
- Distinguish between root words and words with suffix -ly
- Explain similes related to geology

Formative Assessment: AP 1.3, AP 1.4, AP 2.2, AP 2.3, AP 2.4

RI.4.1, RI.4.3, RI.4.8, L.4.2, L.4.4, L.4.5

Unit 5

Lesson 3 Close Reading: Earth's Layers and Moving Plates

- Explain characteristics of Earth's layers and tectonic plates
- · Write detailed explanation of a simile

Formative Assessment: AP 2.4, AP 3.1

RI.4.1, RI.4.2, RI.4.8, L.4.5, W.4.2

5 Unit 5

Lesson 4 Earthquakes and Tsunamis

- Explain cause and effect of earthquakes, earthquake measurement
- Practice using commas
- Distinguish between root words and words with suffix -ly
- · Describe informational pamphlet

Formative Assessment: AP 3.1, AP 4.1, AP 4.2, AP 4.3, AP 4.4

RI.4.1. RI.4.3. RI.4.8. L.4.2. L.4.4. W.4.8. W.4.9

+ Unit 5

Lesson 5 Close Reading: Earthquakes and Tsunamis

- Describe key causes and effects of earthquakes
- Draft informational pamphlet using notes, paraphrases

Formative Assessment: AP1.3, AP1.4, AP4.2, AP5.1, AP5.2, AP5.3

RI.4.1, RI.4.2, RI.4.3, W.4.8, W.4.9

) Unit 5

Lesson 6 Volcanoes, Geysers, and Hot Springs

- Explain how and where volcanoes, geysers, hot springs are formed
- Use quotation marks and commas
- Identify meaning of root rupt, use words in sentences
- Practice spelling words based on familiar roots

Formative Assessment: AP 1.3, AP 1.4, AP 6.1, AP 6.2, AP 6.3, AP 6.4, AP 6.5

RI.4.1, RI.4.3, RI.4.4, L.4.2, L.4.4

WEEK EIGHTEEN

Unit 5

Lesson 7 Myths and Volcanoes

- Describe how myths were used to explain unusual events in nature
- Determine or clarify precise meaning of words, identify alternate word choices
- Describe a wiki entry, plan writing for own wiki entry

Formative Assessment: AP 7.1, AP 7.2, AP 7.3, AP 7.4, AP 7.5

RL.4.1, RL.4.2, RL.4.4, RL.4.9, L.4.4c, W.4.2, W.4.4, W.4.5

Unit 5

Lesson 8 Three Types of Rocks and the Rock Cycle

- Identify rocks as solids, describe formation, characteristics of three types
- Take notes by paraphrasing text, draft wiki entry

Formative Assessment: AP 7.3, AP 8.2, AP 8.3, AP 8.4

RI.4.2, RI.4.3, RI.4.4, W.4.2, W.4.4, W.4.8

5 Unit 5

Lesson 9 Close Reading: Rocks and the Rock Cycle

- Describe what rocks are, explain formation and characteristics of rock classes
- Write dialogue using commas and quotation marks
- Create words with root rupt
- Practice spelling targeted words

Formative Assessment: AP 1.3, AP 1.4, AP 9.1, AP 9.2, AP 9.3, AP 9.4

RI.4.1, RI.4.2, RI.4.3, L.4.2, L.4.4

4 Unit 5

Lesson 10 Weathering and Erosion, Part 1

- Demonstrate knowledge of correct spelling
- Identify, define, provide examples of weathering and erosion
- · Revise and edit writing

Formative Assessment: Flowchart, AP 7.4, AP 7.5, AP 8.4, AP 9.1, AP 10.1, AP 10.3

L.4.2, RI.4.2, RI.4.3, RI.4.4, W.4.4, W.4.5

Unit 5

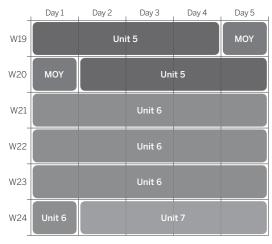
Lesson 11 Weathering and Erosion, Part 2

- Describe process of weathering and erosion, identify geologic features
- Identify and use multiple adjectives in sequence
- Review suffixes -ly, -y and roots graph, rupt
- Practice spelling targeted words

Formative Assessment: AP 1.3, AP 1.4, AP 10.3, AP 11.1, AP 11.2, AP 11.4

RI.4.1, RI.4.2, RI.4.4, L.4.1, L.4.4, L.4.2

WEEK NINETEEN



Unit 5: Geology

Middle-of-Year Assessment

Unit 6: Contemporary Fiction

Unit 7: American Revolution

Unit 5

Lesson 12 Mountains

- Describe how mountains are formed, identify types, locate on map
- · Plan descriptive paragraph

Formative Assessment: AP 1.3, AP 1.4, AP 12.2, AP 12.3

RI.4.1, RI.4.2, RI.4.3, W.4.2, W.4.3, W.4.4, W.4.5

Unit 5

Lesson 13 Under the Sea. Part 1

- Identify and explain mid-ocean ridges, ocean trenches, hydrothermal vents, seamounts
- Draft descriptive paragraph

Formative Assessment: AP 1.3, AP 1.4, AP 12.3, AP 13.2

RI.4.1, RI.4.3, RI.4.4, W.4.2, W.4.4

5 Unit 5

Lesson 14 Under the Sea, Part 2

- Explain unique characteristics of geological features on seafloor
- Identify and use multiple adjectives in correct sequence
- Use words with suffixes -ly, -y and roots graph, rupt
- Practice spelling targeted words

Formative Assessment: AP 13.2, AP 14.1, AP 14.2, AP 14.3, AP 14.4

RI.4.2, RI.4.3, RI.4.4, L.4.1, L.4.4, L.4.2

Unit 5

Lesson 15 Unit Assessment

- Demonstrate ability to spell words
- Demonstrate understanding of concepts and facts taught in unit

Formative Assessment: None

L.4.2, RI.4.1, RI.4.2, RI.4.3, RI.4.4, RL.4.1, RL.4.2, RL.4.3, RL.4.4, L.4.1, L.4.2, L.4.3, L.4.4, L.4.5, W.4.2, W.4.4

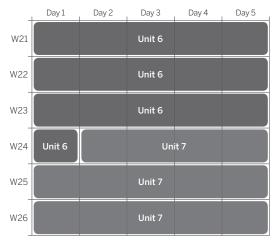
Unit 5

Middle-of-Year Assessment Day 1

WEEK TWENTY

Unit 5 Middle-of-Year Assessment Day 2	Unit 5 Pausing Point Day 1	Unit 5 Pausing Point Day 2
Hunit 5 Pausing Point Day 3	5 Unit 5 Pausing Point Day 4	
		AmplifyCKLA

WEEK TWENTY-ONE



Unit 6: Contemporary Fiction
Unit 7: American Revolution

Unit 6

Lesson 1 Reading for Details

- Underline and quote details in order to understand setting
- Write own detailed descriptions of real or imaginary home

Formative Assessment: WJ 1.2, WJ 1.3

RL.4.1, W.4.3

Unit 6

Lesson 2 Discovering a Theme

- Revise and strengthen descriptions of a house
- · Write inferential statements about narrator
- Use graphic organizers and tools to discover theme

Formative Assessment: WJ 2.1, WJ 2.2, WJ 2.3

W.4.5. W.4.9. RL.4.2

5 Unit 6

Lesson 3 Investigating Character: Esperanza

- Collaborate on theatrical presentation
- Investigate Esperanza's dialogue, actions, and motivation
- Write statement about Esperanza's mood change
- · Create alternative narrative

Formative Assessment: WJ 3.1, WJ 3.3, Blank Paper, WJ 3.4

SL.4.1b. RL.4.3. W.4.1. W.4.3

+ Unit 6

Lesson 4 Character and the Theme of Aspiration

- Revise and share alternative narrative piece
- Describe differences between Esperanza and her mother
- · Write personal reflection based on text

Formative Assessment: WJ 3.4, WJ 4.1, WJ 4.3

W.4.10, RL.4.3

) Unit 6

Lesson 5 Figurative Language/Your Story of Aspiration

- Explore how figurative language conveys meaning
- Prepare to write own stories of aspiration

Formative Assessment: WJ 5.1, WJ 5.4, WJ 5.5

L.4.5a, W.4.3

WEEK TWENTY-TWO

Unit 6

Lesson 6 Writing Your Aspiration Story

- Write original narrative on theme of aspiration
- · Share writing with a partner

Formative Assessment: WJ 5.5

W.4.3, SL.4.4, SL.4.1b

Unit 6

Lesson 7 Secondary Characters in Vignette 4

- Examine use of pronouns to identify secondary characters
- Analyze Esperanza's interaction with secondary characters

Formative Assessment: WJ 7.1, WJ 7.2, Blank Paper

RF.4.4, RL.4.3

5 Unit 6

Lesson 8 Looking at Perspective

- Draw comparisons between Esperanza's and other people's perspectives
- Create own characters and dialogue

Formative Assessment: WJ 8.1, WJ 8.2

RL.4.6, W.4.3b

4 Unit €

Lesson 9 A Closer Look at Perspective in Vignette 6

- Analyze Esperanza's character and perspective
- Revise scenes from previous lessons
- Create alternative version of Vignette 6 from different perspective

Formative Assessment: WJ 8.2. WJ 9.1.WJ 9.2

RL.4.3, W.4.5, W.4.3b

Unit 6

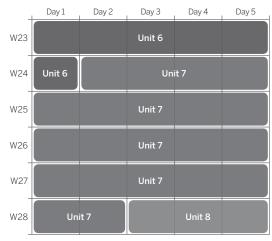
Lesson 10 New Characters and Aspirations in Vignette 7

- Analyze how theme of aspiration is developed
- · Create new secondary character

Formative Assessment: WJ 10.1, WJ 10.2, WJ 10.3

RL.4.2, W.4.3a

WEEK TWENTY-THREE



Unit 6: Contemporary Fiction Unit 7: American Revolution Unit 8: Treasure Island Unit 6

Lesson 11 Personal Narrative Writing and Esperanza's Character Growth

- Develop personal aspirations by introducing new character
- Conduct in-depth exploration of Esperanza's character development

Formative Assessment: WJ 10.3, WJ 11.1, WJ 11.2

W.4.3a, RL.4.2, RL.4.3

Unit 6

Lesson 12 Concluding Your Story of Aspirations

- Write concluding chapter for story
- Share writing with class, provide feedback

Formative Assessment: WJ 12.2

W.4.3, W.4.3e, SL.4.4, SL.4.1b

Unit 6
Lesson 13 Unit Assessment

4 Unit 6

Pausing Point Day 1

) Unit 6

Pausing Point Day 2

WEEK TWENTY-FOUR

Unit 6
Pausing Point Day 3

Unit 7

Lesson 1 The French and Indian War Brings Change

- Describe events connecting French and Indian War to American Revolution
- Justify colonists' growing discontent and anger toward Britain

Formative Assessment: AP 1.1, AP 1.3, AP 1.4

 $\mathsf{RI.4.5}, \mathsf{SL.4.4}, \mathsf{SL.4.5}, \mathsf{SL.4.6}, \mathsf{L.4.1}, \mathsf{L.4.3}, \mathsf{L.4.6}, \mathsf{RI.4.1}, \mathsf{RI.4.2}, \mathsf{RI.4.3}$

Unit 7

Lesson 2 Boycotts and Protests

- Identify Sons of Liberty, describe rebellious acts in Boston
- Practice correct use of commas
- Use root port as clue to meaning of words
- Explain how to use cause and effect to describe event

Formative Assessment: AP 1.3, AP 2.3, AP 2.4

RI.4.1, RI.4.3, RI.4.4, SL.4.1, SL.4.6, L.4.1, L.4.3, L.4.6, L.4.2, W.4.4b, RI.4.5

4 Unit 7

Lesson 3 Voices of Discontent

- Deepen understanding of growing discontent and anger toward Great Britain
- Draft cause-and-effect statements

Formative Assessment: AP 3.1, AP 3.3, AP 3.4

RI.4.1, RI.4.3, RI.4.4, W.4.2

Unit 7

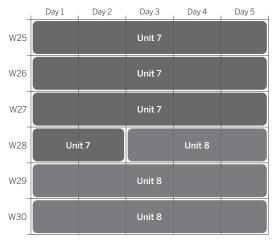
Lesson 4 Give Me Liberty or Give Me Death

- Understand how Intolerable Acts precipitated American Revolution
- Use commas with quotation marks
- Recognize root port, use topic-relevant words
- Describe what gave rise to French and Indian War

Formative Assessment: AP 4.3, AP 4.4, AP 3.4

 $\mathsf{RI.4.1}, \mathsf{RI.4.3}, \mathsf{RI.4.6}, \mathsf{RI.4.9}, \mathsf{L.4.1}, \mathsf{L.4.2b}, \mathsf{L.4.4b}, \mathsf{W.4.2}, \mathsf{W.4.2a}, \mathsf{RI.4.5}$

WEEK TWENTY-FIVE



Unit 7: American Revolution
Unit 8: Treasure Island

Unit 7

Lesson 5 The Truth About Paul Revere

- Evaluate historical accuracy of Longfellow's poem "Paul Revere's Ride"
- · Use paragraph writing skills to draft essay

Formative Assessment: Written Answers to Close Reading Questions, AP 4.2, AP 5.3

RI.4.1, RI.4.9, L.4.4a, W.4.2, W.4.2b, W.4.2c, W.4.2d

Unit 7

Lesson 6 Declaring Independence

- · Explain how colonists declared independence
- Find pronunciations, clarify definitions of words from Declaration of Independence
- Use correct subject-action verb agreement
- Understand how prefixes im-, in- modify root words
- Practice spelling content-based spelling words

Formative Assessment: Written Answers to Reading Questions, AP 6.2, AP 6.3, AP 6.4

RI.4.1, RI.4.3, RI.4.5, L.4.4c, L.4.1, L.4.4b, RF.4.3

5 Unit 7

Lesson 7 A Final Separation

- Evaluate political choices available to colonial leaders
- Explain colonists' concern about Intolerable Acts

Formative Assessment: AP 7.1, Teacher Observation, AP 7.3, AP PP.1

RI.4.1, RI.4.3, RI.4.10, RI.4.9, W.4.2, W.4.2b, W.4.2c, W.4.2d

↓Unit 7

Lesson 8 The Continental Army's Plight

- Understand strategic and physical challenges colonial soldiers faced
- Reflect on role first shot fired played in igniting American Revolutionary War

Formative Assessment: AP 6.2, AP 8.3

RI.4.1, RI.4.3, RI.4.9, W.4.2, W.4.2b, W.4.2c, W.4.2d

) Unit 7

Lesson 9 Time to Outsmart the British!

- Analyze language to better understand Continental Army soldiers' state of mind
- · Use correct subject-action verb agreement
- · Recognize prefixes im-, in- modify root words
- · Spell targeted words accurately

Formative Assessment: AP 9.1, AP 9.2, AP 9.3

RI.4.1, RI.4.9, L.4.1, L.4.4b, RF.4.3

WEEK TWENTY-SIX

Unit 3

Lesson 10 The French Intervention

- Correctly spell targeted words
- Draft essay describing causes and effects leading to American Revolution
- Demonstrate understanding of why French army joined forces with Continental Army

Formative Assessment: AP 10.1, AP 6.2, Cause and Effect Essay

L.4.2d, L.4.6, RI.4.9, W.4.2, W.4.2b, W.4.2c, W.4.2d, RI.4.1

Unit 3

Lesson 11 Five Years and 700 Miles

- Understand scope of Revolutionary War
- Use correct subject -to be verb agreement
- Understand how suffixes -able, -ible modify root words
- Practice spelling content-based words

Formative Assessment: AP 10.3, AP 11.1, AP 11.2, AP 11.3

RI.4.1, RI.4.3, L.4.4a, L.4.1, L.4.4b, RF.4.3

5 Unit 3

Lesson 12 A Country of Idealists

- Evaluate acts of lesser-known individuals involved in American Revolution
- Develop paragraphs describing attitudes toward Intolerable Acts

Formative Assessment: AP 12.2, Cause and Effect Essay

RI.4.1, RI.4.3, RI.4.9, W.4.2, W.4.2b, W.4.2c, W.4.2d

4 Unit 3

Lesson 13 The Headless Hessian

- Recognize Washington Irving as famous early American writer
- Provide concluding paragraph for essay

Formative Assessment: AP 13.2, Cause and Effect Essay

RL.4.1, RL.4.2, RL.4.3, RI.4.3, W.4.2, W.4.2e

Unit 4

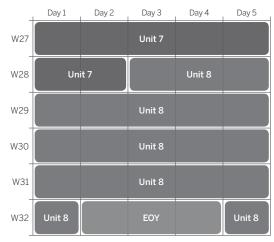
Lesson 14 Literary Devices in "The Legend of Sleepy Hollow"

- · Identify literary devices
- Explain differences between drama and prose
- · Understand use of modal auxiliary verbs
- Use suffixes -able, -ible to modify root words
- · Spell targeted words

Formative Assessment: AP 14.1, AP 14.2, AP 14.3, AP 14.4

RL.4.4, L.4.5, RL.4.5, L.4.1c, L.4.4b, RF.4.3, L.4.4b

WEEK TWENTY-SEVEN



Unit 7: American Revolution Unit 8: Treasure Island End-of-Year Assessment Unit 7

Lesson 15 Rip Van Winkle

- Correctly spell targeted words
- Engage in collaborative discussions with peers for writing feedback
- Examine elements of historical fiction

Formative Assessment: AP 15.1. AP 15.3. AP 15.4

L.4.2d, L.4.6, W.4.5, SL.4.1, RI.4.2, RI.4.3, RI.4.10, RL.4.3

Unit 7

Lesson 16 An Allegory of Independence

- Compare and contrast Rip Van Winkle's outlook
- Use modal auxiliary verbs and forms of verb to be
- Recognize various roots and suffixes -able, -ible as clues to meaning of words
- · Develop and strengthen essays

Formative Assessment: AP 15.3, AP 16.1, AP 16.2, AP SR.3

RI.4.3, RI.4.5, RL.4.10, L.4.1c, L.4.4b, W.4.4, W.4.5

Unit 7
Lesson 17 Unit Assessment

4 Unit 7

Pausing Point Day 1

Unit 7

Pausing Point Day 2

WEEK TWENTY-EIGHT

Unit 7	
Pausing Point Day 3	

Unit 7 Pausing Poir	nt Day 4		

 events, key ship terms Identify narrator and setting of story, describe important characters Formative Assessment: AP1.1, AP1.3, AP1.4 SL4.1, RL4.1 	•	Identify relevant geographical points, historica
important characters Formative Assessment: AP 1.1, AP 1.3, AP 1.4		
	•	3
SL.4.1. RL.4.1	Fo	rmative Assessment: AP 1.1, AP 1.3, AP 1.4
	SL	.4.1, RL.4.1

4 Unit 8

Lesson 2 The Sea Chest

- Identify significant events of chapter, summarize key details
- Accurately use modal auxiliaries and verb to be
- Identify meaning of words with root bio
- Select setting for original adventure story

Formative Assessment: AP 2.2, AP 2.3

RL.4.2, L.4.1c, L.4.4b, W.4.3

Unit 8

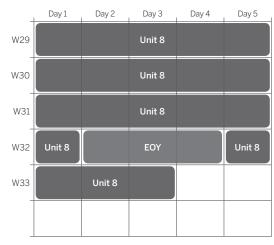
Lesson 3 Characters in Adventure Stories

- Identify key details in chapter, show understanding of figurative language
- Use descriptive details to create character for adventure stories

Formative Assessment: AP 3.1, AP 3.2

RL.4.1, L.4.5, W.4.3a

WEEK TWENTY-NINE



Unit 8: Treasure Island End-of-Year Assessment Unit 8

Lesson 4 A Real Adventure

- Summarize upcoming voyage, describe character of Long John Silver
- Correctly use relative pronouns
- · Correctly use there, their, they're
- Use words with root bio
- Use descriptive details to write about a character

Formative Assessment: AP 4.2, AP 4.3, AP 4.4

RL.4.1, RL.4.3, L.4.1a, L.4.1g, L.4.4b, W.4.3a, W.4.4

Unit 8

Lesson 5 Interpreting Figurative Language

- Determine meaning of descriptive words and phrases, identify figurative language
- Compose paragraphs about character using details

Formative Assessment: AP 5.1

L.4.4c, L.4.5, L.4.5a, L.4.5b, L.4.5c, W.4.3a

5 Unit 8

Lesson 6 The Apple Barrel

- Cite details from text about Long John Silver
- Use relative pronouns that, which, whose correctly
- Use prefixes im-, in- and roots port, bio
- · Correctly spell targeted words

Formative Assessment: AP 6.2, AP 6.3, AP 6.4, AP 6.5, AP 6.6

RL.4.1, L.4.1, L.4.1a, L.4.4b, RF.4.3

Unit 8

Lesson 7 Planning an Adventure Story

- Demonstrate understanding of descriptive language and literary devices in text
- · Plan own adventure story

Formative Assessment: AP 7.1, AP 7.2

L.4.5, W.4.3, W.4.5

) Unit 8

Lesson 8 The Man on the Island

- Summarize events; distinguish between trustworthy and untrustworthy characters
- · Write introduction to adventure story

Formative Assessment: AP 8.2, AP 8.3

RL.4.1. RL.4.3. W.4.3a

WEEK THIRTY

Unit 8

Lesson 9 The Plan

- Summarize significant events, make inferences about character relationships
- Accurately use relative pronouns who, whom, that, which, whose
- Accurately use words with prefixes *im-*, *in-*, and words with roots *port*, *bio*
- Correctly spell targeted words

Formative Assessment: AP 9.2, AP 9.3, AP 9.4, AP 9.5

RL.4.1, RL.4.2, L.4.1a, L.4.4b, RF.4.3

Unit 8

Lesson 10 "Shiver Me Timbers"

- Correctly spell targeted words
- Analyze choices made by Jim Hawkins, use details from text
- Incorporate dialogue to develop experiences and events in adventure story

Formative Assessment: AP 10.1, AP 10.3

RF.4.3, RL.4.3, W.4.3b, L.4.2b

5 Unit 8

Lesson 11 My Life Hangs in the Balance

- Analyze choices made by Long John Silver
- Correctly use coordinating conjunctions
- Distinguish between root words and words with suffix -ful. -less
- Decode and encode targeted words

Formative Assessment: AP 11.2, AP 11.3, AP 11.4, AP 11.5, AP 11.6

RL.4.3, L.4.2c, L.4.4b, RF.4.3

4 Unit 8

Lesson 12 Drafting an Adventure Story

- Demonstrate understanding of figurative language and literary devices
- · Start drafting adventure stories

Formative Assessment: AP 12.1, AP 12.2

L.4.5, W.4.3, W.4.3d, L.4.1

) Unit 8

Lesson 13 The Adventure Comes to an End

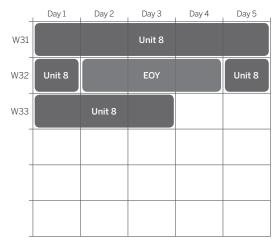
- Discuss key points about climax and resolution of story
- Draft body and revise introduction of adventure story

Formative Assessment: AP 13.2

RL.4.1, W.4.4, W.4.5, W.4.10

,	

WEEK THIRTY-ONE



Unit 8: Treasure Island End-of-Year Assessment Unit 8

Lesson 14 The Character of *Treasure Island*

- Explain changes Jim Hawkins experiences over course of story
- Correctly use coordinating conjunctions in sentences
- Distinguish between root words and words with suffix -ful, -less
- Decode and encode targeted words

Formative Assessment: AP 14.1, AP 14.2, AP 14.3, AP 14.4

RL.4.1, RL.4.3, L.4.2, L.4.4b, RF.4.3, L.4.2d

Unit 8

Lesson 15 Unit Assessment

5 Unit 8

Lesson 16 Planning a Conclusion

 Revise body of story, identify features of effective conclusion, draft conclusion

Formative Assessment: AP 16.1

W.4.3, W.4.3e, W.4.5, W.4.10

4 Unit 8

Lesson 17 Create a Title

Create effective title, revise and edit adventure story

Formative Assessment: AP 17.1, AP 17.2

L.4.3a, W.4.5

Unit 8

Lesson 18 Publish a Story

Publish adventure story

Formative Assessment: None

W.4.6

WEEK THIRTY-TWO

Unit 8 Lesson 19 Sharing Adventure Stories • Present own adventure stories, listen to classmates' stories Formative Assessment: AP 19.1 SL.4.1, SL.4.1b, SL.4.1c	Unit 8 End-of-Year Assessment Day 1	Unit 8 End-of-Year Assessment Day 2
Unit 8 End-of-Year Assessment Day 3	5 Unit 8 Pausing Point Day 1	

AmplifyCKLA

WEEK THIRTY-THREE

	Day 1	Day 2	Day 3	Day 4	Day 5
W33		Unit 8			
_					
_					
-					

Unit 8: Treasure Island

1	
	Unit 8
_	
	Pausing Point Day 2

)	TT:1- O	
_	Unit 8	
	Pausing Point Day 3	
_		

nit 8 Susing Po	oint Dag	y 4		

	_
	_
	_
	_
	_
	,

Additional Resources

In this section

- Spelling List
- Master Supply List
- Standards Alignment
- Standards Checklist
- 4-year Calendar
- Contacts
- Notes

Grade 4 Spelling Lists

Lesson numbers show the lesson in which the words are assessed.

Unit 2

Lesson	T)

establish thrive unravel surrender transform fatal acquire seize

Lesson 15

nonfiction entrust unlikely nonsense enjoy unsuccessful unsettle nonstop unable unusual ensure nonissue nonverbal enclose

Lesson 23

collapse diverse hyena integrity illiterate fray conquest governor guilty humiliate

Unit 5

promote

retreat

Lesson 10

archrival paragraph rupture hierarchy biographer abrupt matriarch uninterrupted anarchy autograph eruption

calligraphy

Lesson 15

unrest

molten fault geyser epicenter seismograph glacier tsunami erosion conclusion tectonic

Unit 7

Lesson 10 Lesson 15

valiant inflexible militia loudly

victory temporarily declaration immobile insufficient

monarchy tasty

representative impossible grievance easily surrender independence greasy imperfect

noisy

Unit 8

Lesson 10 Lesson 15

endless buccaneer fortune successful nautical edible league helpless captain enjoyable predictable voyage commotion senseless comfortable mutiny ferocious powerful accessible treasure

> faithful visible

CKLA Supply List Grade 4 Materials

The general items list provides a list of items that are used throughout units. Some of these items may already be in your classroom; others may need to be purchased or gathered.

Please refer to your Teacher Guide for details.

chart paper
clock
colored pens
drawing tools for each student (pencils, colored pencils, markers, etc.)
index cards
journal or notebook (one per student)
lined writing paper
ruler
scissors (one pair per student)
sticky notes
transparent tape
U.S. map
world map
yardstick

CKLA Supply List Grade 4 Materials

Below is a list of specific materials beyond common classroom materials that can be used in each unit. Some materials are listed as optional because they are a part of Universal Access or a Pausing Point. **Please refer to your Teacher Guide for details.**

Materials		Units								
Materials	1	2, p1	2, p2	3	4	5	6	7	8	
a guava or tennis ball	√									
blank map outlines								0		
cardboard					√					
colored chalk or markers	√									
colored pencils and/or pens	√			√			√			
dance music					0					
glue						√				
hole punchers					√					
images of different-size foods				√						
images of events in poem "Words Free as Confetti"				0						
index cards									√	
journals or notebooks									✓	
large paper for timeline	√									
map of Europe or world map		√								
materials to make lab name cards					√					
paper, plastic, or ceramic cup						√				
popsicle sticks					√					
poster board					√					
scissors					√	√				
shoeboxes					√					
six sets of building materials (ping-pong balls, pencils, tissues, rubber bands in each set)					√					

	Amp
,) Lify(
	CKLA

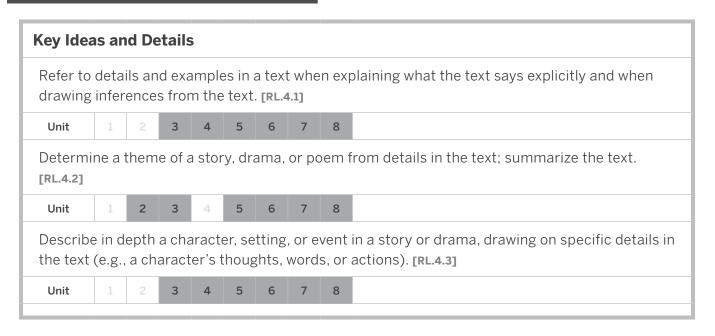
Materials	Units								
Muttifuls		2, p1	2, p2	3	4	5	6	7	8
sticky notes									0
string					√				
toilet paper rolls					√				
world map			√					√	

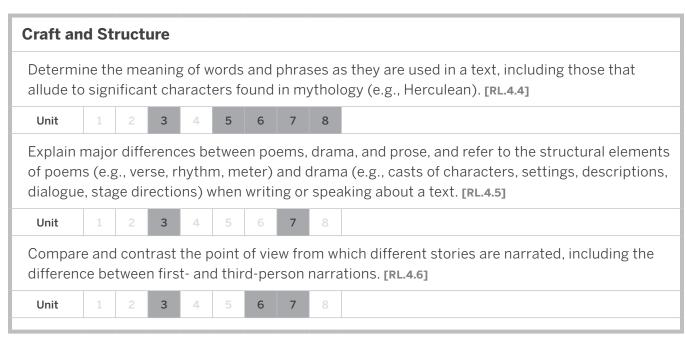
O = optional ✓ = needed for unit

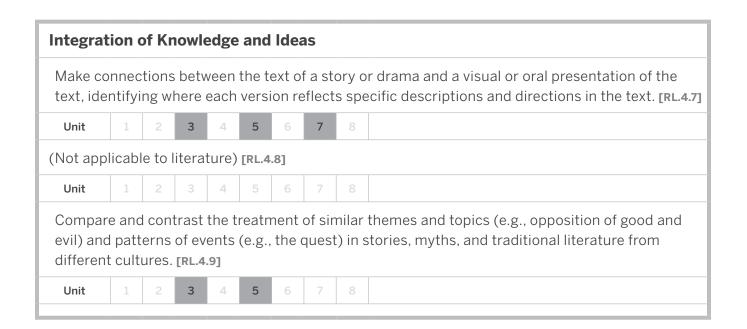
Grade 4 Overview

Common Core Alignment

READING STANDARDS - LITERATURE







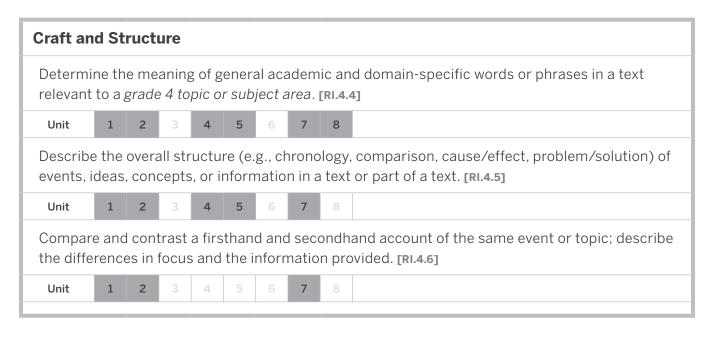
Range of Reading and Level of Text Complexity

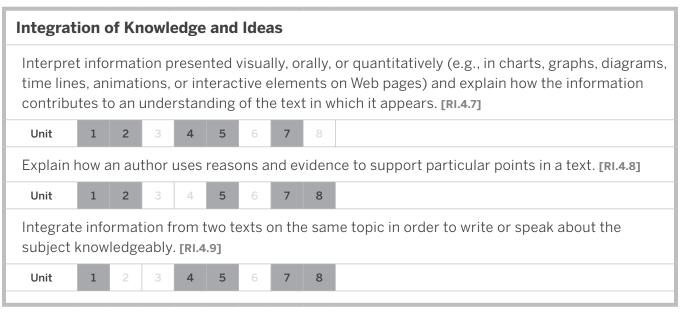
By the end of the year, read and comprehend literature, including stories, dramas, and poetry, in the grades 4-5 text complexity band proficiently, with scaffolding as needed at the high end of the range. [RL.4.10]

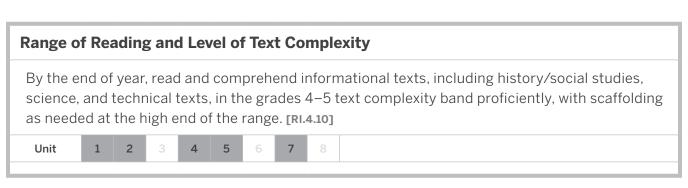
Unit

READING STANDARDS - INFORMATIONAL TEXT

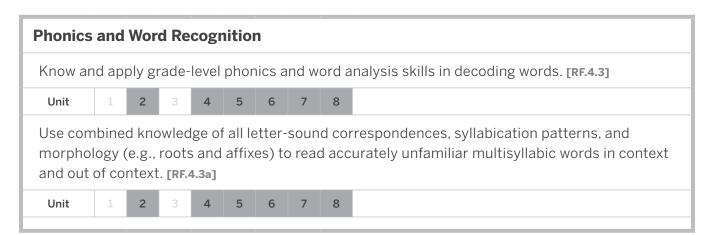
Key Ideas and Details Refer to details and examples in a text when explaining what the text says explicitly and when drawing inferences from the text. [RI.4.1] Unit Determine the main idea of a text and explain how it is supported by key details; summarize the text. [RI.4.2] Unit Explain events, procedures, ideas, or concepts in a historical, scientific, or technical text, including what happened and why, based on specific information in the text. [RI.4.3] Unit 4

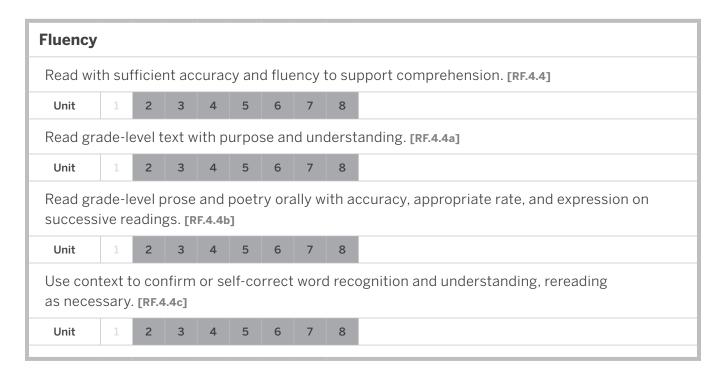






READING STANDARDS - FOUNDATIONAL SKILLS





WRITING STANDARDS

Text Types and Purposes									
Write o	pinior	n piec	es or	n topi	CS OI	rtexts	s, sup	port	ing a point of view with reasons and information.
Unit	1	2	3	4	5	6	7	8	

					_				n, and create an organizational structure in which 's purpose. [W.4.1a]
Unit	1	2	3	4	5	6	7	8	
Provide	reas	ons th	nat ar	e sup	oport	ted b	y fact	ts an	d details. [w.4.1b]
Unit	1	2	3	4	5	6	7	8	
Link opi [W.4.1c]	nion	and r	easor	ns us	ing v	vords	and	phra	ses (e.g., for instance, in order to, in addition).
Unit	1	2	3	4	5	6	7	8	
Provide	a cor	nclud	ing st	aten	nent	or se	ction	relat	ted to the opinion presented. [W.4.1d]
Unit	1	2	3	4	5	6	7	8	
Write in: [w.4.2]	form	ative,	/expla	anato	ry te	exts t	o exa	mine	e a topic and convey ideas and information clearly.
Unit	1	2	3	4	5	6	7	8	
									rmation in paragraphs and sections; include ultimedia when useful to aiding comprehension.
Unit	1	2	3	4	5	6	7	8	
Develop example								oncre	ete details, quotations, or other information and
Unit	1	2	3	4	5	6	7	8	
Link ide also, bed				ories	of in	ıform	ation	ı usin	g words and phrases (e.g., another, for example,
Unit	1	2	3	4	5	6	7	8	
Use pre	cise I	angu	age a	nd d	omai	n-sp	ecific	VOC	abulary to inform about or explain the topic.
Unit	1	2	3	4	5	6	7	8	
Provide [W.4.2e]	a cor	nclud	ing st	atem	nent	or se	ction	relat	ted to the information or explanation presented.
Unit	1	2	3	4	5	6	7	8	

Write narratives to develop real or imagined experiences or events using effective technique, descriptive details, and clear event sequences. [w.4.3] Unit 5 6 Orient the reader by establishing a situation and introducing a narrator and/or characters; organize an event sequence that unfolds naturally. [W.4.3a] Unit 4 6 Use dialogue and description to develop experiences and events or show the responses of characters to situations. [W.4.3b] Unit Use a variety of transitional words and phrases to manage the sequence of events. [W.4.3c] 4 Unit Use concrete words and phrases and sensory details to convey experiences and events precisely. [W.4.3d] Unit 6 8 Provide a conclusion that follows from the narrated experiences or events. [w.4.3e] 1 4 6 8 Unit

Production and Distribution of Writing

Produce clear and coherent writing in which the development and organization are appropriate to task, purpose, and audience. (Grade-specific expectations for writing types are defined in standards 1–3 above.) [W.4.4]

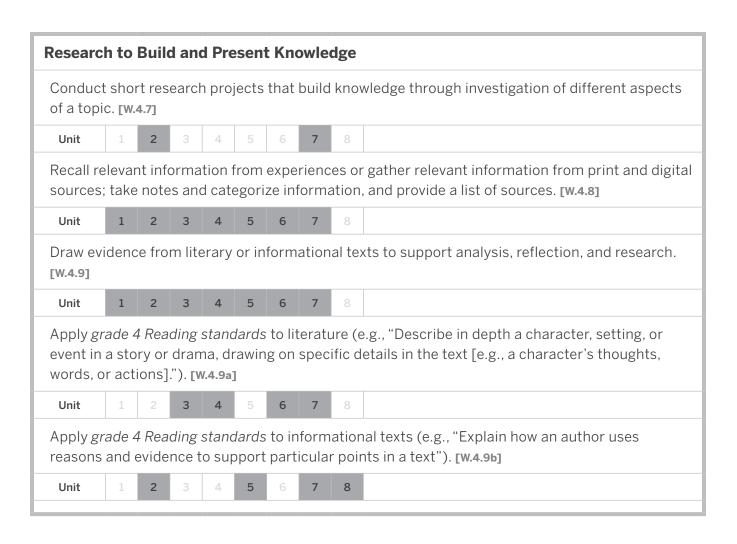
Unit 1 2 3 4 5 6 7 8

With guidance and support from peers and adults, develop and strengthen writing as needed by planning, revising, and editing. (Editing for conventions should demonstrate command of Language standards 1–3 up to and including grade 4 here.) [w.4.5]

Unit 1 2 3 4 5 6 7 8

With some guidance and support from adults, use technology, including the Internet, to produce and publish writing as well as to interact and collaborate with others; demonstrate sufficient command of keyboarding skills to type a minimum of one page in a single sitting. [w.4.6]

Unit 1 2 3 4 5 6 7 8



Range of Writing

Write routinely over extended time frames (time for research, reflection, and revision) and shorter time frames (a single sitting or a day or two) for a range of discipline-specific tasks, purposes, and audiences. [w.4.10]

Unit 1 2 3 4 5 6 7 8

SPEAKING AND LISTENING STANDARDS

Comprehension and Collaboration Engage effectively in a range of collaborative discussions (one-on-one, in groups, and teacherled) with diverse partners on grade 4 topics and texts, building on others' ideas and expressing their own clearly. [SL.4.1] Unit 2 1 3 4 5 6 8 Come to discussions prepared, having read or studied required material; explicitly draw on that preparation and other information known about the topic to explore ideas under discussion. [SL.4.1a] 2 4 6 7 8 Unit Follow agreed-upon rules for discussions and carry out assigned roles. [SL.4.1b] Unit 2 3 Pose and respond to specific questions to clarify or follow up on information, and make comments that contribute to the discussion and link to the remarks of others. [SL.4.1c] Unit 1 2 3 4 6 Review the key ideas expressed and explain their own ideas and understanding in light of the discussion. [SL.4.1d] Unit 2 3 4 5 6 7 8 Paraphrase portions of a text read aloud or information presented in diverse media and formats, including visually, quantitatively, and orally. [SL.4.2] Unit Identify the reasons and evidence a speaker provides to support particular points. [SL.4.3] Unit 4

Presentation of Knowledge and Ideas

Report on a topic or text, tell a story, or recount an experience in an organized manner, using appropriate facts and relevant, descriptive details to support main ideas or themes; speak clearly at an understandable pace. [SL.4.4]

Unit 2 3 Add audio recordings and visual displays to presentations when appropriate to enhance the development of main ideas or themes. [st.4.5]

Unit 1 2 3 4 5 6 7 8

Differentiate between contexts that call for formal English (e.g., presenting ideas) and situations where informal discourse is appropriate (e.g., small-group discussion); use formal English when appropriate to task and situation. (See grade 4 Language standards 1 here for specific expectations.) [st.4.6]

Unit 1 2 3 4 5 6 7 8

LANGUAGE STANDARDS

Convent	tions	of S	tanc	lard	Engl	lish			
	Demonstrate command of the conventions of standard English grammar and usage when writing or speaking. [L.4.1]								
Unit	1	2	3	4	5	6	7	8	
Use rela	tive p	rono	uns (who,	who	se, Wi	hom,	whic	h, that) and relative adverbs (where, when, why).
Unit	1	2	3	4	5	6	7	8	
Form an	d use	the	progr	essiv	/e (e.	g., I v	vas w	alkin'	g; I am walking; I will be walking) verb tenses.
Unit	1	2	3	4	5	6	7		
Use mod	dal au	ıxiliar	ries (e	e.g., (can, r	nay, ı	must) to c	onvey various conditions. [L.4.1c]
Unit	1	2	3	4	5	6	7	8	
Order ac	-					s acc	cordin	ng to	conventional patterns (e.g., a small red bag rather
Unit	1	2	3	4	5	6	7	8	
Form an	d use	prep	ositi	onal	phra	ses. [L.4.1e]	
Unit	1	2	3	4	5	6	7	8	
Produce [L.4.1f]	com	plete	sent	ence	s, red	cogni	zing	and o	correcting inappropriate fragments and run-ons.
Unit	1	2	3	4	5	6	7	8	

Correctly use frequently confused words (e.g., to, too, two; there, their). [L.4.1g] 8 Unit Demonstrate command of the conventions of standard English capitalization, punctuation, and spelling when writing. [L.4.2] 1 2 Unit Use correct capitalization. [L.4.2a] 4 5 Unit Use commas and quotation marks to mark direct speech and quotations from a text. [L.4.2b] 2 Unit 5 Use a comma before a coordinating conjunction in a compound sentence. [L.4.2c] Unit Spell grade-appropriate words correctly, consulting references as needed. [L.4.2d] 5 6 7 8 Unit 3 4

Knowledge of Language							
Use knowledge of language and its conventions when writing, speaking, reading, or listening. [L.4.3]							
Unit 1 2 3 4 5 6 7 8							
Choose words and phrases to convey ideas precisely. [L.4.3a]							
Unit 1 2 3 4 5 6 7 8							
Choose punctuation for effect. [L.4.3b]							
Unit 1 2 3 4 5 6 7 8							
Differentiate between contexts that call for formal English (e.g. presenting ideas) and situations where informal discourse is appropriate (e.g., small-group discussion). [L.4.3c]							
Unit 1 2 3 4 5 6 7 8							

Vocabulary Acquisition and Use Determine or clarify the meaning of unknown and multiple-meaning words and phrases based on grade 4 reading and content, choosing flexibly from a range of strategies. [L.4.4] Unit 4 Use context (e.g., definitions, examples, or restatements in text) as a clue to the meaning of a word or phrase. [L.4.4a] Unit Use common, grade-appropriate Greek and Latin affixes and roots as clues to the meaning of a word (e.g., telegraph, photograph, autograph). [L.4.4b] 2 5 Unit Consult reference materials (e.g., dictionaries, glossaries, thesauruses), both print and digital, to find the pronunciation and determine or clarify the precise meaning of key words and phrases. [L.4.4c] Unit Demonstrate understanding of figurative language, word relationships, and nuances in word meanings. [L.4.5] 5 6 7 8 Unit Explain the meaning of simple similes and metaphors (e.g., as pretty as a picture) in context. [L.4.5a] 6 Unit Recognize and explain the meaning of common idioms, adages, and proverbs. [L.4.5b] Unit Demonstrate understanding of words by relating them to their opposites (antonyms) and to words with similar but not identical meanings (synonyms). [L.4.5c] 1 2 5 6 7 8 Unit Acquire and use accurately grade-appropriate general academic and domain-specific words and phrases, including those that signal precise actions, emotions, or states of being (e.g., quizzed, whined, stammered) and that are basic to a particular topic (e.g., wildlife, conservation, and endangered when discussing animal preservation). [L.4.6] Unit 1 2 3 4 5 6

Standards Checklist

	Standard	Date Taught	Date Reviewed	Date Assessed	Date Re-Assessed
	Reading Standards	- Literature			
Key Ide	as and Details				
RL.4.1	Refer to details and examples in a text when explaining what the text says explicitly and when drawing inferences from the text.				
RL.4.2	Determine a theme of a story, drama, or poem from details in the text; summarize the text.				
RL.4.3	Describe in depth a character, setting, or event in a story or drama, drawing on specific details in the text (e.g., a character's thoughts, words, or actions).				
Craft ar	nd Structure				
RL.4.4	Determine the meaning of words and phrases as they are used in a text, including those that allude to significant characters found in mythology (e.g., Herculean).				
RL.4.5	Explain major differences between poems, drama, and prose, and refer to the structural elements of poems (e.g., verse, rhythm, meter) and drama (e.g., casts of characters, settings, descriptions, dialogue, stage directions) when writing or speaking about a text.				
RL.4.6	Compare and contrast the point of view from which different stories are narrated, including the difference between first- and third-person narrations.				
Integra	tion of Knowledge and Ideas				
RL.4.7	Make connections between the text of a story or drama and a visual or oral presentation of the text, identifying where each version reflects specific descriptions and directions in the text.				
RL.4.8	(Not applicable to literature)				
RL.4.9	Compare and contrast the treatment of similar themes and topics (e.g., opposition of good and evil) and patterns of events (e.g., the quest) in stories, myths, and traditional literature from different cultures.				
Range o	of Reading and Level of Text Complexity				<u>'</u>
RL.4.10	By the end of the year, read and comprehend literature, including stories, dramas, and poetry, in the grades 4–5 text complexity band proficiently, with scaffolding as needed at the high end of the range.				
	Reading Standards - In	formational	Text		
Key Ide	as and Details				
RI.4.1	Refer to details and examples in a text when explaining what the text says explicitly and when drawing inferences from the text.				
RI.4.2	Determine the main idea of a text and explain how it is supported by key details; summarize the text.				
RI.4.3	Explain events, procedures, ideas, or concepts in a historical, scientific, or technical text, including what happened and why, based on specific information in the text.				
Craft ar	nd Structure				
RI.4.4	Determine the meaning of general academic and domain-specific words or phrases in a text relevant to a grade 4 topic or subject area.				

	Standard	Date Taught	Date Reviewed	Date Assessed	Date Re-Assessed
RI.4.5	Describe the overall structure (e.g., chronology, comparison, cause/effect, problem/solution) of events, ideas, concepts, or information in a text or part of a text.				
RI.4.6	Compare and contrast a firsthand and secondhand account of the same event or topic; describe the differences in focus and the information provided.				
Integrat	ion of Knowledge and Ideas				
RI.4.7	Interpret information presented visually, orally, or quantitatively (e.g., in charts, graphs, diagrams, time lines, animations, or interactive elements on Web pages) and explain how the information contributes to an understanding of the text in which it appears.				
RI.4.8	Explain how an author uses reasons and evidence to support particular points in a text.				
RI.4.9	Integrate information from two texts on the same topic in order to write or speak about the subject knowledgeably.				
Range o	f Reading and Level of Text Complexity				
RI.4.10	By the end of year, read and comprehend informational texts, including history/social studies, science, and technical texts, in the grades 4–5 text complexity band proficiently, with scaffolding as needed at the high end of the range.				
	Reading Standards - Fou	undational	Skills		
Phonics	and Word Recognition				
RF.4.3	Know and apply grade-level phonics and word analysis skills in decoding words.				
RF.4.3a	Use combined knowledge of all letter-sound correspondences, syllabication patterns, and morphology (e.g., roots and affixes) to read accurately unfamiliar multisyllabic words in context and out of context.				
Fluency					
RF.4.4	Read with sufficient accuracy and fluency to support comprehension.				
RF.4.4a	Read grade-level text with purpose and understanding.				
RF.4.4b	Read grade-level text orally with accuracy, appropriate rate, and expression on successive readings.				
RF.4.4c	Use context to confirm or self-correct word recognition and understanding, rereading as necessary.				
	Writing Stand	dards			
Text Typ	es and Purposes				
W.4.1	Write opinion pieces on topics or texts, supporting a point of view with reasons and information.				
W.4.1a	Introduce a topic or text clearly, state an opinion, and create an organizational structure in which related ideas are grouped to support the writer's purpose.				
W.4.1b	Provide reasons that are supported by facts and details.				
W.4.1c	Link opinion and reasons using words and phrases (e.g., for instance, in order to, in addition).				
W.4.1d	Provide a concluding statement or section related to the opinion presented.				

	Standard	Date Taught	Date Reviewed	Date Assessed	Date Re-Assessed
W.4.2	Write informative/explanatory texts to examine a topic and convey ideas and information clearly				
W.4.2a	Introduce a topic clearly and group related information in paragraphs and sections; include formatting (e.g., headings), illustrations, and multimedia when useful to aiding comprehension.				
W.4.2b	Develop the topic with facts, definitions, concrete details, quotations, or other information and examples related to the topic.				
W.4.2c	Link ideas within categories of information using words and phrases (e.g., another, for example, also, because).				
W.4.2d	Use precise language and domain-specific vocabulary to inform about or explain the topic.				
W.4.2e	Provide a concluding statement or section related to the information or explanation presented.				
W.4.3	Write narratives to develop real or imagined experiences or events using effective technique, descriptive details, and clear event sequences.				
W.4.3a	Orient the reader by establishing a situation and introducing a narrator and/or characters; organize an event sequence that unfolds naturally.				
W.4.3b	Use dialogue and description to develop experiences and events or show the responses of characters to situations.				
W.4.3c	Use a variety of transitional words and phrases to manage the sequence of events.				
W.4.3d	Use concrete words and phrases and sensory details to convey experiences and events precisely.				
W.4.3e	Provide a conclusion that follows from the narrated experiences or events.				
Product	tion and Distribution of Writing		<u>'</u>		
W.4.4	Produce clear and coherent writing in which the development and organization are appropriate to task, purpose, and audience. (Grade-specific expectations for writing types are defined in standards 1–3 above.)				
W.4.5	With guidance and support from peers and adults, develop and strengthen writing as needed by planning, revising, and editing. (Editing for conventions should demonstrate command of Language standards 1–3 up to and including grade 4 here.)				
W.4.6	With some guidance and support from adults, use technology, including the Internet, to produce and publish writing as well as to interact and collaborate with others; demonstrate sufficient command of keyboarding skills to type a minimum of one page in a single sitting.				
Researc	h to Build and Present Knowledge				
W.4.7	Conduct short research projects that build knowledge through investigation of different aspects of a topic.				
W.4.8	Recall relevant information from experiences or gather relevant information from print and digital sources; take notes and categorize information, and provide a list of sources.				
W.4.9	Draw evidence from literary or informational texts to support analysis, reflection, and research.				
W.4.9a	Apply grade 4 Reading standards to literature (e.g., "Describe in depth a character, setting, or event in a story or drama, drawing on specific details in the text [e.g., a character's thoughts, words, or actions].").				

	Standard	Date Taught	Date Reviewed	Date Assessed	Date Re-Assessed
W.4.9b	Apply grade 4 Reading standards to informational texts (e.g., "Explain how an author uses reasons and evidence to support particular points in a text").				
Range o	of Writing				
W.4.10	Write routinely over extended time frames (time for research, reflection, and revision) and shorter time frames (a single sitting or a day or two) for a range of discipline-specific tasks, purposes, and audiences.				
	Speaking and Listeni	ng Standar	ds		
Compre	hension and Collaboration				
SL.4.1	Engage effectively in a range of collaborative discussions (one-on- one, in groups, and teacher-led) with diverse partners on <i>grade</i> 4 topics and texts, building on others' ideas and expressing their own clearly.				
SL.4.1a	Come to discussions prepared, having read or studied required material; explicitly draw on that preparation and other information known about the topic to explore ideas under discussion.				
SL.4.1b	Follow agreed-upon rules for discussions and carry out assigned roles.				
SL.4.1c	Pose and respond to specific questions to clarify or follow up on information, and make comments that contribute to the discussion and link to the remarks of others.				
SL.4.1d	Review the key ideas expressed and explain their own ideas and understanding in light of the discussion.				
SL.4.2	Paraphrase portions of a text read aloud or information presented in diverse media and formats, including visually, quantitatively, and orally.				
SL.4.3	Identify the reasons and evidence a speaker provides to support particular points.				
Present	ation of Knowledge and Ideas				
SL.4.4	Report on a topic or text, tell a story, or recount an experience in an organized manner, using appropriate facts and relevant, descriptive details to support main ideas or themes; speak clearly at an understandable pace.				
SL.4.5	Add audio recordings and visual displays to presentations when appropriate to enhance the development of main ideas or themes.				
SL.4.6	Differentiate between contexts that call for formal English (e.g., presenting ideas) and situations where informal discourse is appropriate (e.g., small-group discussion); use formal English when appropriate to task and situation. (See grade 4 Language standards 1 here for specific expectations.)				
	Language Sta	ndards			
Conven	tions of Standard English				
L.4.1	Demonstrate command of the conventions of standard English grammar and usage when writing or speaking.				
L.4.1a	Use relative pronouns (who, whose, whom, which, that) and relative adverbs (where, when, why).				
L.4.1b	Form and use the progressive (e.g., I was walking; I am walking; I will be walking) verb tenses.				
L.4.1c	Use modal auxiliaries (e.g., can, may, must) to convey various conditions.				

	Standard	Date Taught	Date Reviewed	Date Assessed	Date Re-Assessed
L.4.1d	Order adjectives within sentences according to conventional patterns (e.g., a small red bag rather than a red small bag).				
L.4.1e	Form and use prepositional phrases.				
L.4.1f	Produce complete sentences, recognizing and correcting inappropriate fragments and run-ons.				
L.4.1g	Correctly use frequently confused words (e.g., to, too, two; there, their).				
L.4.2	Demonstrate command of the conventions of standard English capitalization, punctuation, and spelling when writing.				
L.4.2a	Use correct capitalization.				
L.4.2b	Use commas and quotation marks to mark direct speech and quotations from a text.				
L.4.2c	Use a comma before a coordinating conjunction in a compound sentence.				
L.4.2d	Spell grade-appropriate words correctly, consulting references as needed.				
Knowle	dge of Language				
L.4.3	Use knowledge of language and its conventions when writing, speaking, reading, or listening.				
L.4.3a	Choose words and phrases to convey ideas precisely.				
L.4.3b	Choose punctuation for effect.				
L.4.3c	Differentiate between contexts that call for formal English (e.g. presenting ideas) and situations where informal discourse is appropriate (e.g., small-group discussion).				
Vocabu	lary Acquisition and Use				
L.4.4	Determine or clarify the meaning of unknown and multiple-meaning words and phrases based on grade 4 reading and content, choosing flexibly from a range of strategies.				
L.4.4a	Use context (e.g., definitions, examples, or restatements in text) as a clue to the meaning of a word or phrase.				
L.4.4b	Use common, grade-appropriate Greek and Latin affixes and roots as clues to the meaning of a word (e.g., telegraph, photograph, autograph).				
L.4.4c	Consult reference materials (e.g., dictionaries, glossaries, thesauruses), both print and digital, to find the pronunciation and determine or clarify the precise meaning of key words and phrases.				
L.4.5	Demonstrate understanding of figurative language, word relationships, and nuances in word meanings.				
L.4.5a	Explain the meaning of simple similes and metaphors (e.g., as pretty as a picture) in context.				
L.4.5b	Recognize and explain the meaning of common idioms, adages, and proverbs.				
L.4.5c	Demonstrate understanding of words by relating them to their opposites (antonyms) and to words with similar but not identical meanings (synonyms).				

	Standard	Date Taught	Date Reviewed	Date Assessed	Date Re-Assessed
L.4.6	Acquire and use accurately grade-appropriate general academic and domain-specific words and phrases, including those that signal precise actions, emotions, or states of being (e.g., quizzed, whined, stammered) and that are basic to a particular topic (e.g., wildlife, conservation, and endangered when discussing animal preservation).				

2020	March S M T W T F S 1 2 3 4 5 6 7 8 9 10 11 12 13 14 15 16 17 18 19 20 21 22 23 24 25 26 27 28 29 30 31	S M T W F S 1 2 3 4 5 6 7 8 9 10 11 12 13 14 15 16 17 18 19 20 21 22 23 24 25 26 27 28 29 30 31	November S M T W T F S 1 2 3 4 5 6 7 8 9 10 11 12 13 14 15 16 17 18 19 20 21 22 23 24 25 26 27 28 29 30
20	February S M T W T F S 1 2 3 4 5 6 7 8 9 10 11 12 13 14 15 16 17 18 19 20 21 22 23 24 25 26 27 28 29	S M T W T F S 1 2 3 4 5 6 7 8 9 10 11 12 13 14 15 16 17 18 19 20 21 22 23 24 25 26 27 28 29 30	October S M T W T F S 1 2 3 4 5 6 7 8 9 10 11 12 13 14 15 16 17 18 19 20 21 22 23 24 25 26 27 28 29 30 31
	January S M T W T F S 1 2 3 4 1 2 3 4 5 6 7 8 9 10 11 12 13 14 15 16 17 18 19 20 21 22 23 24 25 26 27 28 29 30 31	S M T W T F S 3 M T W T F S 3 4 5 6 7 8 9 10 11 12 13 14 15 16 17 18 19 20 21 22 23 24 25 26 27 28 29 30 31	September S M T W T F S 1 2 3 4 5 6 7 8 9 10 11 12 13 14 15 16 17 18 19 20 21 22 23 24 25 26 27 28 29 30
	26 26	S M T W T F S S M T W T F S 1 2 3 4 5 6 7 8 9 10 11 12 13 14 15 16 17 18 19 20 21 22 23 24 25 26 27 28 29 30 31	December S M T W T F S 1 2 3 4 5 6 7 8 9 10 11 12 13 14 15 16 17 18 19 20 21 22 23 24 25 26 27 28 29 30 31
19	March S M T W T F S 1 2 3 4 5 6 7 8 9 10 11 12 13 14 15 16 17 18 19 20 21 22 23 24 25 26 27 28 29 30 31 holy	S M T F S 1 2 3 4 5 6 7 8 9 10 11 12 13 14 15 16 17 18 19 20 21 22 23 24 25 26 27 28 29 30 31	November S M T W T F S 1 2 3 4 5 6 7 8 9 10 11 12 13 14 15 16 17 18 19 20 21 22 23 24 25 26 27 28 29 30
2019	February S M T W T F S 1 2 3 4 5 6 7 8 9 10 11 12 13 14 15 16 17 18 19 20 21 22 23 24 25 26 27 28	S M T W T F S 2 3 4 5 6 7 8 9 10 11 12 13 14 15 16 17 18 19 20 21 22 23 24 25 26 27 28 29 30	October S M T W T F S 1 2 3 4 5 6 7 8 9 10 11 12 13 14 15 16 17 18 19 20 21 22 23 24 25 26 27 28 29 30 31
	January S M T W T F S 1 2 3 4 5 6 7 8 9 10 11 12 13 14 15 16 17 18 19 20 21 22 23 24 25 26 27 28 29 30 31	S M T W F S S M T W T F S T W 2 3 4 5 6 7 8 9 10 11 12 13 14 15 16 17 18 19 20 21 22 23 24 25 26 27 28 29 30 31	September S M T W T F S I 2 3 4 5 6 7 8 9 10 11 12 13 14 15 16 17 18 19 20 21 22 23 24 25 26 27 28 29 30

s 4 4 11 118 125

я 3 3 10 17 24 24

April M T W T 1 2 6 7 8 9 13 14 15 16 12 2 23 2 22 23 2 27 28 29 30

s 5 5 112 119 26 26

\$ 1 8 8 15 22 22 29 29

F 7 7 21 22 23 28 28

August
T W T
4 5 6
11 12 13 1
18 19 20 2
25 26 27 2

■ 33 31 31

s 2 9 9 16 23 30

s 5 112 119 26 26

₽ 4 1 1 1 1 1 1 2 5 2 5 2 5

December

M T W T F

1 2 3 4

7 8 9 10 11
3 14 15 16 17 18
0 21 22 23 24 2
7 28 29 30 31

s 6 6 20 27

		3 4 5 6 7 8 9 10 11 12 13 14 15 16 17 18 19 20 21 22 23 24 25 26 27 28 29 30	August SMTWTFS 1 2 3 4 5 6 7 8 9 10 11 12 13 14 15 16 17 18 19 20 21 22 23 24 25 26 27 28 29 30 31	December S M T W T F S 1 2 3 4 5 6 7 8 9 10 11 12 13 14 15 16 17 18 19 20 21 22 23 24 25 26 27 28 29 30 31
7707	arch w T F 2 3 4	6 7 8 9 10 11 12 13 14 15 16 17 18 19 20 21 22 23 24 25 26 27 28 29 30 31	July 1	November S M T W T F S 1 2 3 4 5 6 7 8 9 10 11 12 13 14 15 16 17 18 19 20 21 22 23 24 25 26 27 28 29 30
7	February M T W T F 1 2 3 4	6 7 8 9 10 11 12 13 14 15 16 17 18 19 20 21 22 23 24 25 26 27 28	June S M T W T F S 1 2 3 4 5 6 7 8 9 10 11 12 13 14 15 16 17 18 19 20 21 22 23 24 25 26 27 28 29 30	October S M T W T F S 1 2 3 4 5 6 7 8 9 10 11 12 13 14 15 16 17 18 19 20 21 22 23 24 25 26 27 28 29 30 31
	January SMTWTFS	2 3 4 5 6 7 8 9 10 11 12 13 14 15 16 17 18 19 20 21 22 23 24 25 26 27 28 29 30 31	May SMTWTFS 1 2 3 4 5 6 7 8 9 10 11 12 13 14 15 16 17 18 19 20 21 22 23 24 25 26 27 28 29 30 31	September S M T W T F S 1 2 3 4 5 6 7 8 9 10 11 12 13 14 15 16 17 18 19 20 21 22 23 24 25 26 27 28 29 30
	L <	4 5 6 7 8 9 10 11 12 13 14 15 16 17 18 19 20 21 22 23 24 25 26 27 28 29 30	August S M T W T F S 1 2 3 4 5 6 7 8 9 10 11 12 13 14 15 16 17 18 19 20 21 22 23 24 25 26 27 28	December S M T W T F S 1 2 3 4 1 2 3 4 5 6 7 8 9 10 11 12 13 14 15 16 17 18 19 20 21 22 23 24 25 26 27 28 29 30 31

≥ 2 9 9 16 23 30 30 s 8 8 22 22 29 29

s 3 3 17 24 24 31

7 2 3 3 3 3 3 3 3 3

1 1 8 8 15 22 22 29 T 6 6 20 20 27 ™ 5 112 119 26

s 4 11 8 2 5 2 5 2 5

s 5 12 13 26 26

F 44 11 118 125 25

→ 3 3 10 17 24 June

T W T

1 2 3

8 9 1

15 16 3

22 23 3

≥ 7 12 12 28 28 28

s 6 6 20 20 27

\$ 1 15 22 22 29 29

7 7 7 21 22 28 28

T 6 6 13 20 27 27 May
T w 7
4 5 11 12 1
18 19 5
4 25 26

■ 3 3 3 3 1 3 1 3

s 6 6 13 20 20 27

5 112 119 26

March.

T W T
2 3 4 4
9 10 11 11
16 17 18 11
23 24 25 25
30 31

s 7 7 21 21 28 28

s 6 6 20 20 27 5 112 13 26 26

February

T W T R

2 3 4 8

9 10 11 11

16 17 18 11

■ 15 22 22

s 7 14 2 2 2 2 2 8 2 8 2 8 2 8

s 29 9 16 23 30 30

1 8 8 22 22 29 January
T W T
5 6 7
12 13 14 1
19 20 21 2
26 27 28 2

■ 4 11 18 18 25 25

s 3 3 17 224 33 31

s 6 6 20 27

November

M T W T F \$
1 2 3 4 5 6
8 9 10 11 12 11 12 12
15 16 17 18 19 2
22 23 24 25 26 2
8 29 30

s 7 7 14 21 28 28

\$ 2 9 9 116 23 30 30

1 1 8 8 15 22 22 29

October

T W T

5 6 7

12 13 14

19 20 21

26 27 28

≥ 4 11 8 12 25

s 4 1 1 1 1 1 1 2 5 2 5

September

M T W T F \$

1 2 3 4

6 7 8 9 10 11

1 3 13 14 15 16 17 11

20 21 22 23 24 2

5 27 28 29 30

s 5 12 19 19 26

s 3 10 17 24 24 31

AmplifyCKLA

(800) 823-1969

edsupport@amplify.com	EMAIL:
55 Washington St #800, Brooklyn, NY 11201 www.amplify.com	ADDRESS:
NAME:	NAME:
PHONE:	PHONE:
EMAIL:	EMAIL:
ADDRESS:	ADDRESS:
NAME:	NAME:
PHONE:	PHONE:
EMAIL:	EMAIL:
ADDRESS:	ADDRESS:
NAME:	NAME:
PHONE:	PHONE:
EMAIL:	EMAIL:
ADDRESS:	ADDRESS:

NAME: -

PHONE:

Notes

Notes

Core Knowledge Language Arts Amplify.

Senior Vice President and General Manager, ELA

Alexandra Clarke

Vice President, Elementary Literacy Instruction

Susan Lambert

Editorial

Elizabeth Wade, PhD, Managing Curriculum Developer Patricia Erno, Managing Curriculum Developer Kristen Kirchner, Content Writer Amber McWilliams, Product Manager Christina Cox, Copy Editor

Project Management

Jennifer Skelley, Director, K-8 ELA Print Production and Operations Leslie Johnson, Associate Director Zara Chaudhury, Associate Project Manager

Design and Production

Erin O'Donnell, Art Director

Contributors

Bill Cheng Ken Harney Molly Hensley David Herubin Ian Horst Sara Hunt James Mendez-Hodes Christopher Miller Tory Novikova Sheri Pineault Diana Projansky Todd Rawson Julia Sverchuk Elizabeth Thiers Jeanne Thornton Amanda Tolentino