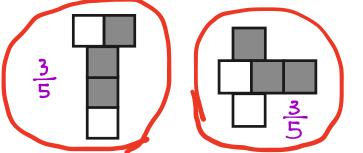
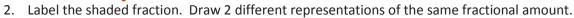
<u>3</u> 5


Name _____ Date _____

1. Label what fraction of the figure is shaded. Then, circle the fractions that are equal.



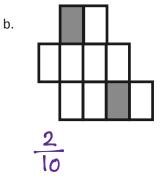


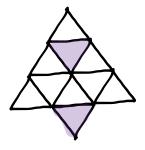




<u>2</u>5

Π	П		Π
		ш	
		ш	







Lesson 20: Recognize and show that equivalent fractions have the same size, though not necessarily the same shape.