Laboratory Equipment

- -Go through each slide.
- -Each piece of equipment needs to be on a 3x5 flashcard.
- -Name and definition on one side.
- -Picture on the other side.
- -To listen to the name click on the sound icon under the name.
- -To listen to the definition click on the sound icon under the definition.

Next Name Definition

Next




Name




Definition

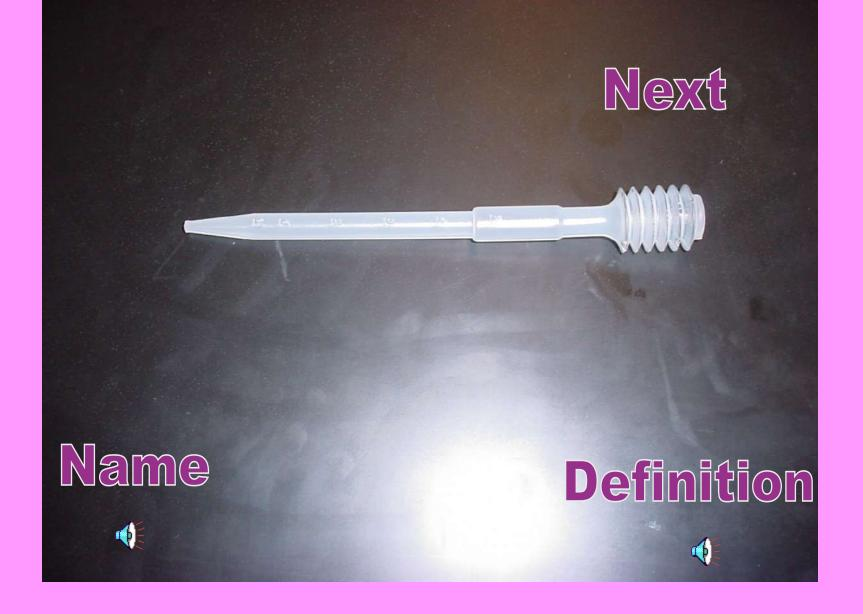
























Next
























Once you have all of the objects, definitions, and pictures on flashcards, study them and then go through the presentation again. This time answer as many as possible. Once you are able to go through the entire presentation identifying the objects and definitions, then you can take the quiz. Make sure you get a star on your flashcards, before you sign up for the quiz.