## Teacher Tips


- Students will draw on the apple with crayons, markers, colored pencils.
- I like to print the apples on white cardstock and then have students cut out their apple emoji to move around for grouping and then eventually put onto a bulletin board or chart.
- There are two sizes of apples depending on your size needs.
- I like to post the main chart on the board or my device and then provide students with a mini copy of the chart for easy reference.


## Samples

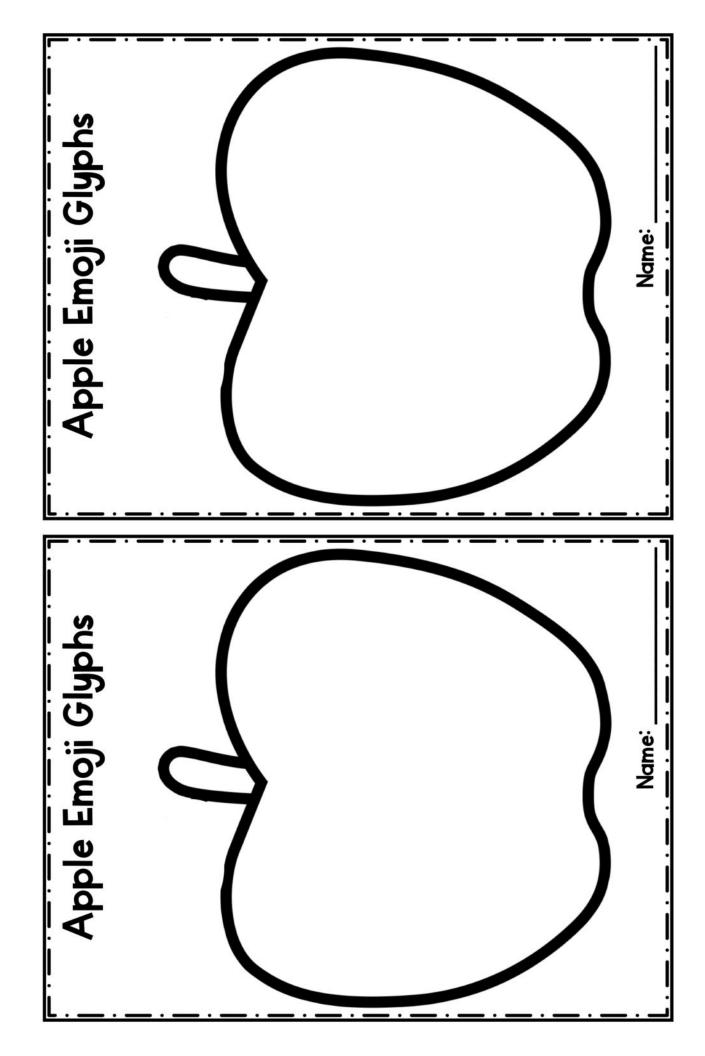
























## Apple Emoji Glyphs

What is your favorite time of day?







MORNING

**AFTERNOON** 

**EVENING** 

What size group do you prefer to work in?











ALONE

WITH ONE DEDSON

SMALL GROUP

How do you like to record mathematical thinking?







PICTURES

How do you feel about math?

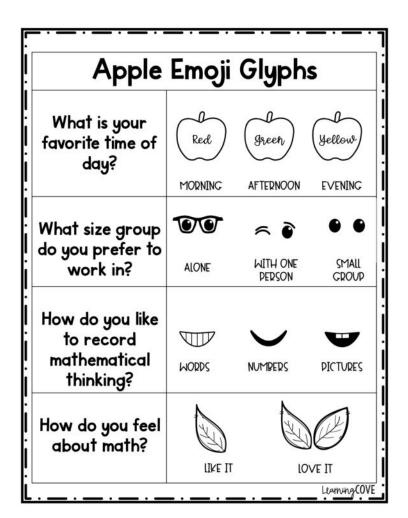


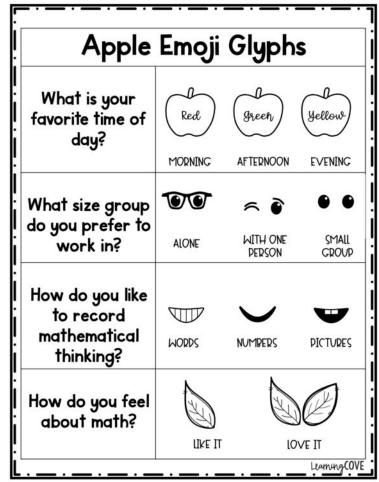
TIKE IT



**LOVE IT** 

LeathingCOVE





Apple Emoji Glyphs			
What is your favorite time of day?	Red MORNING	green, AFTERNOON	yellow EVENING
What size group do you prefer to work in?	ALONE	MITH ONE PERSON	SMAIL GROUP
How do you like to record mathematical thinking?	WORDS	NUMBERS	PICTURES
How do you feel about math?	TIKE IT	THE SECTION OF THE PERSON OF T	DVE IT
· Learning COVE			

