IB Exam Information

May 2018



Know your session number 000872-0XXX (rule 1)

Bring your ID

Arrive at least 10 minutes early

Any required stationary items will not be provided

Entering the Exam

You may **not** share any of these items with others during exams

pen

paper

soda

ruler

food highlighter calculator notes pencil white out water phone

You will receive (when needed):

Data/formula booklets

Graph paper

Answer booklets

To pencil or not to pencil?

- Blue/black ink must be used at all times
 No gel pens!
- No white out allowed, just cross out the answer
 Pencil can be used for MCQ, graphs, and diagrams

Calculators

Which of these exams require a calculator?

Math SL P1 Bio P1 Physics P1 Math HL P1
Enviro P1 Math St. P1 Math HL P2 Enviro P2
Bio P2 Physics P 2 Math St. P2 Math SL P2
Physics P3 Math HL P3 Bio P3

Is my calculator allowed?

Phones, pagers, calculator-watches, personal computers, and personal data assistants not okay
Only manufacturer's OS
CASE calculators not allowed
Wifi/IR/Bluetooth capability not allowed

 CALCULATORS CANNOT BE SHARED OR TRANSFERRED

Is my calculator allowed?

For all exams it needs to be able to do: - inverse trig functions -Log - natural log – Exponents Inverse exponents (roots) - e[×] -Pi

-trig functions

- scientific notation

Is my calculator allowed?

- Math exams require a graphing calculator - Find stat values – Draw graphs - Solve equations numerically - Find derivatives at a point - Find definite integral – Financial package
 - normal distribution
 - binomial distribution - Poisson distribution
 - t-distribution
 - binomial coefficient, npr
 - 1 and 2 var stats
 - chi squared values (including p)

Approved Calculators

Texas Instruments	TL94 Plus - all models	TI 83 Plus	5
	TI Nspire (non-CAS), with 84 faceplate	TI 83 Plus	silver edition
Do Not	TI Nspire (non-CAS) versions 1.3 or higher updated to the latest operating system		
Bring	in "Press to Test" mode, with the correct features blocked (see list below)		
	TI Nspire CX (non-CAS) updated to the latest operating system in "Press to Test"		
	mode, with the correct leatures blocked (see list below)		
Hewlett Packard	HP Prime updated to the latest firmware in "Exam Mode", with the correct		
	features blocked (see list below)		
Casio	FX 9750G Plus or GII	FX 1.0 Plu	IS
	CFX 9850 Plus	Graph 35 Plus / 35+E	
	CFX 9950 Plus	Graph 65	Plus
	FX 9860G /FX 9860G SD /FX 9860G AU	Graph 85 series	
	FX 9860GII / FX 9860GII SD / FX 9860G AU PLUS updated to the latest		
	operating system for IB examinations in "Examination Mode"		
	Graph 75 / Graph 95 updated to the latest operating Graph 90+E,		
	system for IB examinations in "Examination	in "Examination Mode"	
	FX CG10/20 updated to the latest operating system		FX CG50,
	for IB examinations in "Examination Mode"	in "Examination Mode"	

Prohibited Calculators

Texas Instruments	TI Voyage 200 (all versions)	TI 89 (all versions)		
	TI 92 (all versions)	TI Nspire CAS (all versions)		
	TI Nspire (non-CAS) version 1.1 or version 1.2 or any other version not updated			
	to the latest operating system			
Hewlett Packard	HP 38-95 (all versions)			
Casio	Classpad 300	Graph 100		
	FX 2.0 (all versions)	FX 9970 (all versions)		
	FX 9860GII / FX 9860GII SD / FX 9860G AU PLUS not updated to the latest operating system Graph 75 / Graph 95 not updated to the latest operating system CG series - FXCG10/20 not updated to the latest operating system			

How to reset your calculator's memory

- For TI:
- Reset all RAM memory
- Reset Archive Vars (if applicable)
- Remove all Flash (ROM) applications (Apps)
 - Except for CBL/CBR, CtlgHelp, EasyData, Finance, PolySmlt, PlySmlt2, and some language (ex. Svenska)
- For Casio: Initialize/reset all memory

What do I need to do when I arrive at the testing location?

Turn OFF phones (no silent/sleep modes)

Place all unauthorized material in your backpacks

Have calculator out showing cleared memory (when applicable)

Wait quietly until invited into the room

Where do I place my backpack?

Enter the room in an orderly and quiet manner (rule 2)

- Place all materials, aside from authorized items, in the designated location in the testing room
 - You will NOT have access to these materials until you have submitted your exam

Where do I sit during an exam?

- A) anywhere you want
- B) in alphabetical order by last name
- C) in numerical order by candidate number
 D) in seat assigned by invigilator (rule 6)



DON'T BE!

An exam begins at 8:00 am and you arrived at 8:10 am. What do you do? a) Call home and cry b) Take a late exam c) Enter the exam

5 minutes reading time

For all exams, but Bio and Physics Paper 1, you will have 5 minutes of reading time

- You cannot do anything other than read the prompts
- All pencils/highlighters down
- Time starts after the 5 minutes

Academic Misconduct

- Which of the following may be considered malpractice?
- A) Communicating with another candidate while in the room
- B) Copying another candidate's work
- C) Impersonating another candidate
- D) Sharing any items
- E) Continuing to write on your exam when asked to stop
- F) Possessing unauthorized material
- G) All of the above

24 Hours

Within 24 hours of the exam, you cannot...

- Attempt to gain information about the exam content
- Attempt to give information about the exam content
- -Discuss the content of the exam with any person outside of your immediate cohort (Centennial)
 - Includes social media


What do I do if I need to leave?

- When you need to leave temporarily, an invigilator may...
- A) Write a permission slip and let you go
- B) Send you back to your seat
- C) Send someone to supervise you while you are out
- D) Send you out of the exam forever (rule 10-12)

What does this mean?

 When you see this, leave the page blank and move on This page intentionally left blank.

 Answer booklets have four pages
 You need to write session number and name on each booklet you use



When using an answer booklet Make sure to write the question # correctly

4 8 5 8 6

This is the correct way 💊

Example of an incorrect way 🗶

2

Э




8

9

0

When a question is split, do the following



 Leave at least one space between each answer


 If there is not one space between the last line and the next question box, skip to the next (shown)

Example 2



 If you make a mistake, fill in the boxes and use next one

 If you make a mistake writing your answer, you can draw a line through the answer, fill in the box, and go to the next to start over



 If you run out of space, raise your hand and ask for another. Fill in your info

 If continuing a question, write the question number again in the new boxes



How to use a string tag

 Coversheet, exam, answer booklets, graph paper



What do I do when I am done?

It depends...

You cannot leave the first hour

You cannot leave the last 15 minutes

You can leave anywhere in between

Leaving an exam

- No talking until outside
- YOU need to make sure the front of the coversheet is correctly completed
- All materials must be returned, used or unused



Grab your stuff and leave quietly

Seniors

Please pass back your information sheets

 Write your address on the envelope with the opening to the right

