NINTH GRADE ON-TRACK

Reynolds High School





Reynolds High School

Official Enrollment 2016-17: 2,418 students

Source: ODE School Report Card 2016-17



Composer Sydney Guillaume worked with the Pro Cantorum choir. They worked on his Haitian Creole piece, "Ansanm Ansanm," which means "All Together."



RHS Student Racial & Ethnic Diversity

American Indian/

Alaska Native: 1%

Asian: 11%

Black/African American: 8%

Hispanic/Latino: 39%


Multi-Racial: 5%

Native Hawaiian/Pacific

Islander: 2%

White: 36%

Source: ODE School Report Card 2016-17





RHS Selected Student Demographics

Economically Disadvantaged: 55%

Students with Disabilities: 12%

Ever English Learners: 52%

Different Languages Spoken: 45

Regular Attenders: 69.9%

Mobile Students: 20.1%







RHS Licensed Staff by Race & Ethnicity

African American: 2%

Asian: 1%

Hispanic/Latino: 2%

Multi-racial: 2%

White: 93%



Source: ODE Staff Ethnicity Report 2016-17



RHS Highlights 2016-17

- \$6.4 million in scholarship and grants received by the Class of 2017
- Drama and Choir programs recognized at state educators' conferences.
- Over 1800 student enrollments in a CTE class in 2016-17 in 10 CTE programs.
- Living History Day brought over 400 veterans to campus for a day of recognition





But, there's a problem...

Ninth Grade On-Track Rates

2013-14	2014-15	2015-16	2016-17
49.3%	63.0%	81.7%	70.0%

4-Year Graduation Rates

2012-13	2013-14	2014-15	2015-16
61.3%	63.2%	64.6%	67.2%

Source: ODE School Report Card 2016-17



Enrollment by Grade for the 9th Grade Class of 2013-14

9th Grade: 770

10th Grade: 695 (-75 students)

11th Grade: 605 (-90 students)

12th Grade: 558 (-47 students)

2016-17 4-year graduates (unofficial): 416

Source: ODE October 1 Student Enrollment, 2013-17



Loss by Class Enrollment by Grade, 2013-17

	Hispanic Students	White Students	Black/African American Students	Ever EL Students
9 th Grade	248	278	70	313
10 th Grade	-27	-30	-12	-51
11 th Grade	-30	-18	-18	-25
12 th Grade	-23	-19	-2	-14
Total by 12 th Grade	-80	-67	-32	-90
% of Total	-32.3%	-24.1%	-45.7%	-28.8%

Source: ODE May 1st Student Enrollment Report

RSD Measure 98 Allocation

2017-18: \$1,473,884.84


2018-19: \$1,534,043.41





Ninth Grade On-Track Goal

Increase the percentage of ninth grade students who earn 6+ credits by the start of sophomore year and have +90% attendance.





A college education fosters greater health, wealth, and happiness

People who earn at least a 2-year college degree:



Live an average of **7 YEARS LONGER**



Earn at least 51% MORE



Are 26% more likely to be "VERY HAPPY"

"Most students fail courses because they aren't attending class, aren't studying, or aren't turning in their homework, rather than lacking academic capacity."

The To & Through Project: toandthrough.uchicago.edu

Ninth Grade On-Track Strategies

- Elevate the understanding of the importance of ninth grade with students, parents, partners and staff
- Improve counseling support for ninth grade students
- Create processes for regular review of student data on grades and attendance with students and staff
- Add/increase academic, attendance and behavioral interventions
- Utilize counselors as case managers to implement interventions



Elevate the Importance of 9th Grade

- Provide a unified message to community partners to use with parents and students:
 - Students who complete 9th grade with six or more credits and don't miss more than 1 day per month are 4 times more likely to graduate.
- Participate in the University of Chicago Network for College Success in partnership with Stand for Children
- Educate staff on the importance of ninth grade
- Integrate Naviance College and Career Planning Software

RHS Counseling Department Restructure

Restructure counseling department to dedicate three counselors to 9th grade, while fostering ongoing relationships as students progress through their high school career.

- Reduced 9th grader/counselor ratios (250:1)
- 10th, 11th & 12th grades: Counselors "loop" with students
- Institute department-wide expectations using a PLC model of professional learning

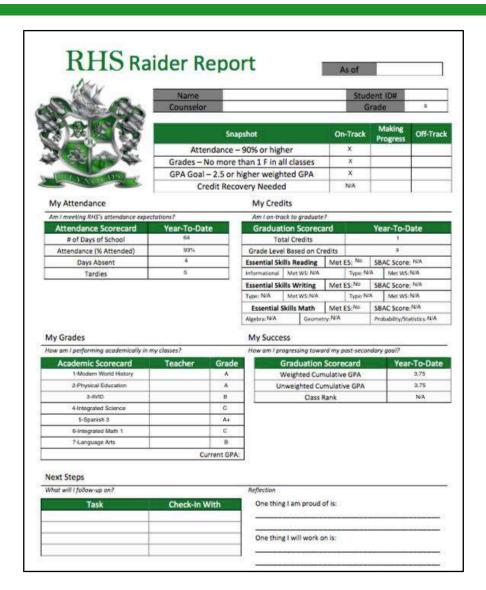
Create a process for reviewing student data on grades and attendance

Ninth Grade Success Team:

- Ninth grade counselors, teachers, administration, attendance and engagement specialists
- Meet regularly to review attendance and grades for ninth grade students
- Counselors follow up with students and casemanage intervention plans



Create a process for quarterly meetings with each 9th grade student to review progress





RAIDER REPORT

Individual Quarterly Report on All Ninth Grade Students:

Attendance & Grades

GOAL: Passing all classes, +90% attendance

On-Track?

NO

YES

Freshman Success Team (Counselors, 9th grade teachers, Re-engagement Coordinator, V.P.)

Intervention:

Academic? Attendance? Behavioral?

Case Management by Ninth Grade Counselors

Continue to

Monitor

Quarterly

Increase Interventions & Support

- Ninth grade Access class expanded to full year
- Academic tutoring
- Attendance intervention staff
- Student advocates
- Socio-emotional support utilizing community partners (mentorship, career training, culturally-specific programming focusing on positive self-identity and self-efficacy)
- Mental health counseling
- Substance abuse counseling



Community Partners at RHS

- Schools UnitingNeighborhoods (SUN)
- □ Self-Enhancement Inc. (SEI)
- Native American Youth and Family Association (NAYA)
- Immigrant and RefugeeCommunity Organization(IRCO)
- Latino Network
- □ El Programa Hispano
- □ NW Family Services
- Multnomah County Health

- Metropolitan Family Services (MFS)
- □ Impact NW
- □ College Possible
- □ I Have a Dream Oregon
- □ NW Outward Bound
- Portland State University
- Mt. Hood CommunityCollege
- Stand for Children Oregon



Attendance Intervention Staff

Attendance Intervention Coordinator

- Call center coordination
- Student/parent meetings
- Data reporting to Ninth Grade Success team

Re-Engagement Specialists

- Home visitations and student advocacy
- Coordination with community partners and counselors

RAIDER REPORT

Individual Quarterly Report on All Ninth Grade Students:

Attendance & Grades

GOAL: Passing all classes, +90% attendance

On-Track?

NO

YES

Freshman Success Team (Counselors, 9th grade teachers, Re-engagement Coordinator, V.P.)

Continue to

Monitor

Quarterly

Intervention:

Academic? Attendance? Behavioral?

Case Management by Ninth Grade Counselors



Ninth Grade On-Track Strategies

- Elevate the understanding of the importance of ninth grade with students, parents and staff
- Improve counseling supports for ninth grade students
- Create processes for regular review of student data on grades, attendance and behavior with students and staff
- Add/increase academic, attendance and behavioral interventions
- Utilize counselors as case managers to implement interventions

Thank you!

□ Network for College Success:

```
https://ncs.uchicago.edu/freshman
-on-track-toolkit
```

- □ Email: <u>fcaropelo@rsd7.net</u>
- □ Email: <u>khull@rsd7.net</u>