

GRADE 1

## end of year

#### TERMS OF USE

#### Thank you for your purchasel

#### Please read the following terms so you know what is "okay" and "not okay."

- All parts of these files are for personal and single classroom use only. Please refer others to my Teachers Pay Teachers store, or purchase additional licenses to share (at a discount).
- Changing any part of the files in any way for anyone other than you and your classroom of students <u>is prohibited</u>.
- Using any piece of these files, in whole or in part, in the creation of another product, either free or priced, is prohibited.
- Posting, sharing, or saving this product to any sort of a shared server, drive, or digital site, is prohibited.

My TpT store: www.teacherspayteachers.com/store/Michael-Friermood

CHECK OUT MY STORE FOR MORE TEACHING RESOURCES!

#### **CREDITS**

Jen Jones: <a href="http://www.teacherspayteachers.com/Store/Jen-Jones-hello-Literacy">http://www.teacherspayteachers.com/Store/Jen-Jones-hello-Literacy</a>

Kimberly Geswein: <a href="http://www.teacherspayteachers.com/Store/Kimberly-Geswein-Fonts">http://www.teacherspayteachers.com/Store/Kimberly-Geswein-Fonts</a>

MJ Fonts: <a href="https://www.teacherspayteachers.com/Store/Mollie-Monroe">https://www.teacherspayteachers.com/Store/Mollie-Monroe</a>
AG Fonts: <a href="https://www.teacherspayteachers.com/Store/Amy-Groesbeck">https://www.teacherspayteachers.com/Store/Amy-Groesbeck</a>

Creative Clips, Krista Wallden: http://www.teacherspayteachers.com/Store/Krista-Wallden

Graphics from the Pond: <a href="http://frompond.blogspot.com">http://frompond.blogspot.com</a>

Whimsy Clips: <a href="https://www.teacherspayteachers.com/Store/Whimsy-Clips">https://www.teacherspayteachers.com/Store/Whimsy-Clips</a>

Sarah Pecorino Illustration: <a href="https://www.teacherspayteachers.com/Store/Sarah-Pecorino-Illustration">https://www.teacherspayteachers.com/Store/Sarah-Pecorino-Illustration</a>

Our Monitos: <a href="http://www.teacherspayteachers.com/Store/Our-Monitos">http://www.teacherspayteachers.com/Store/Our-Monitos</a>



















### **Table of Contents**

PAGE	CONTENT	
- IAOL		
1	Cover	
2	Terms of Use, Credits	
3	Table of Contents	
4	General Tips	
5	(LANDSCAPE-FORMAT) Memory Book for <u>Single-Sided Copying</u>	
	* 6 cover sheet options	
	* 18 book pages	
30	(LANDSCAPE-FORMAT) Memory Book for <u>Two-Sided Copying</u>	
	* 6 cover sheet options	
	* Blank "inside cover" page	
	* 19 book pages, alternating front and back	
	* 1 "back cover" page	
58	(LANDSCAPE-FORMAT) Blank Pages (for filler or replacement)	
63	(LANDSCAPE-FORMAT) Memory Book for <u>Two-Sided Copying</u> (Version B)	
	* This alternate version has the backsides rotated 180° to	
	accommodate stubborn printers ②.	
COOCH TOUGHT OF THE THE TOUGHT OF THE		
96	(PORTRAIT-FORMAT) Memory Book for <u>Single-Sided Copying</u>	
12 1	(PORTRAIT-FORMAT) Memory Book for <u>Two-Sided Copying</u>	
149	(PORTRAIT-FORMAT) Blank Pages (for filler or replacement)	

#### **General Tips**

I've included several versions/formats of the memory book, but the content of each is the same: each version/format includes 6 cover page options (you choose one OR have multiple options available for students to choose one), plus 17 book pages. Blank pages are also provided in all formats to help you further customize the book.

The basic versions of the memory book are: a version for single—sided copying and a version for two—sided copying. Both of these versions come in a landscape format (horizontal pages) and a portrait format (vertical pages). NOTE: The version for two—sided copying in landscape format also includes a "Version B" where every other page is rotated 180 degrees, which can help make the copying easier. This rotation is unnecessary for the portrait format.

Use the Table of Contents (p3) to locate the page in the file where each version/format begins. For specific tips, read the information at the beginning of the version/format you choose (p5, p29, p60, p91, p115).

#### PRINTING TIP:

This resource was created with 8.5" x 11" page dimensions. When printing, be sure to select "Actual Size" (or the equivalent phrase) to maintain the margins you see when viewing on your computer. (You do NOT want "Scale to Fit" or "Fit to Page.")

## Complete your end-of-year resources with my popular activities and awards!






## Version for Single-Sided Copying

This version of the book is intended for single—sided copying. (The "coil" of the notebook is on the left edge for every page.) If you want to rearrange the order of the pages, or eliminate some of the pages, this version might be simpler to use. Or, if you are planning to let students choose the pages they want to include in their book, this version might work the best, since the back of all pages would be blank.

For example, you could print stacks of each memory book page, line up the stacks on a table, and have students select one cover page and ten book pages (or however many you want to require). Then staple each stack, landscape—style, to form the book.






This record of the second grade school year was created by:

## 2nd Grade MEMORY BOOK






2ND GRADE EDITION This
AH-MAZING
record of the
school year belongs to:

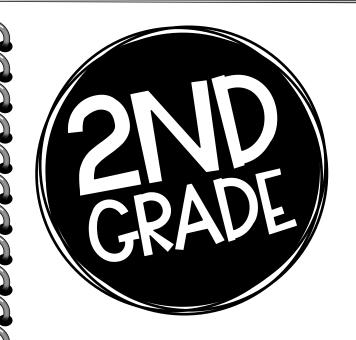




### Second Grade

This
totally awesome
record of the 2nd grade
school year belongs to:








This record of the second grade school year was created by:

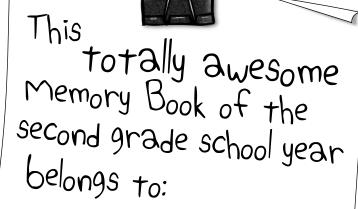
## a year to REMEMBER...

# 2 ND CRADE

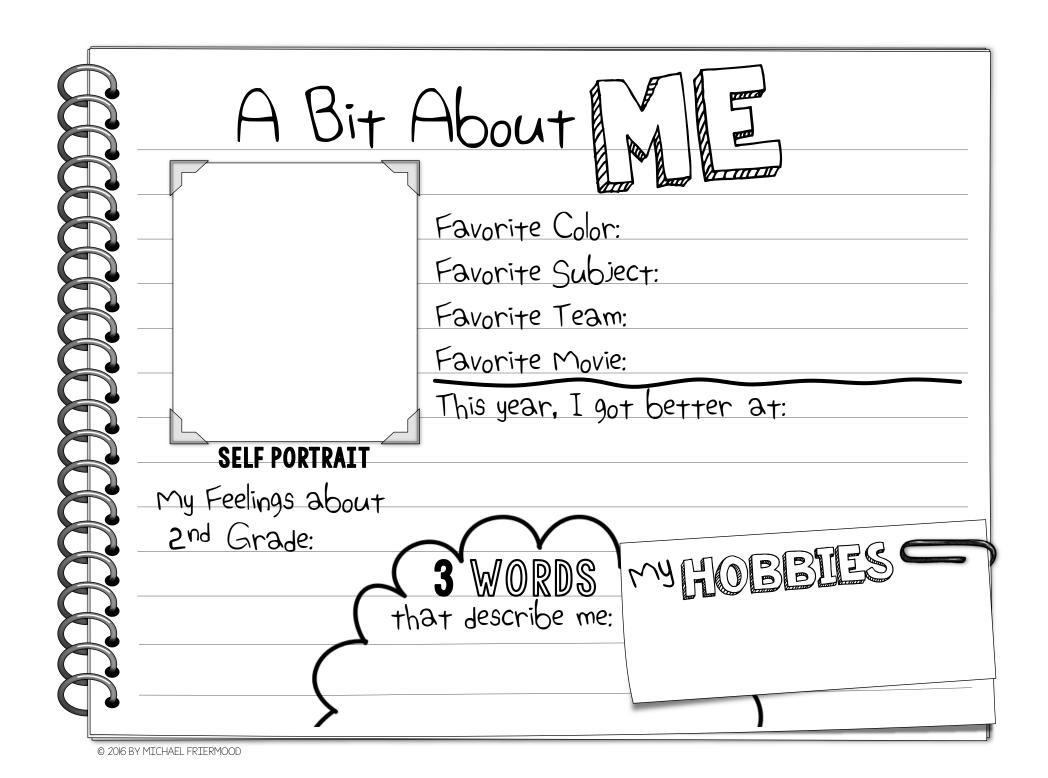


What a year.

### 2 CRADE



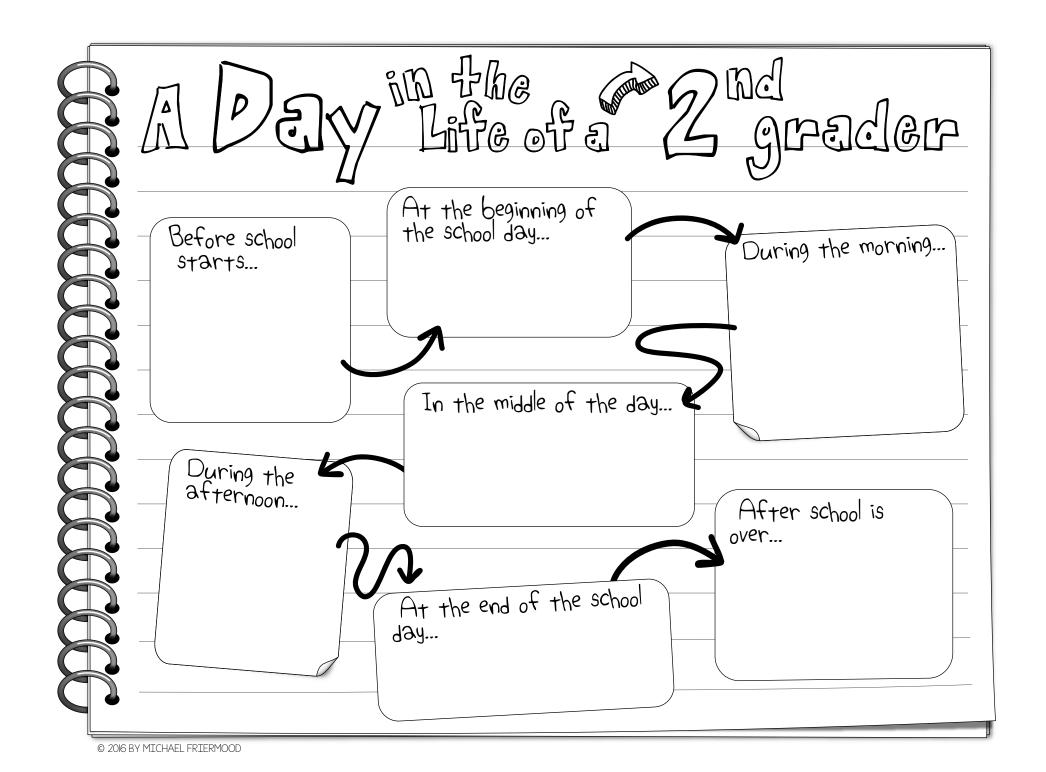
What a little year.

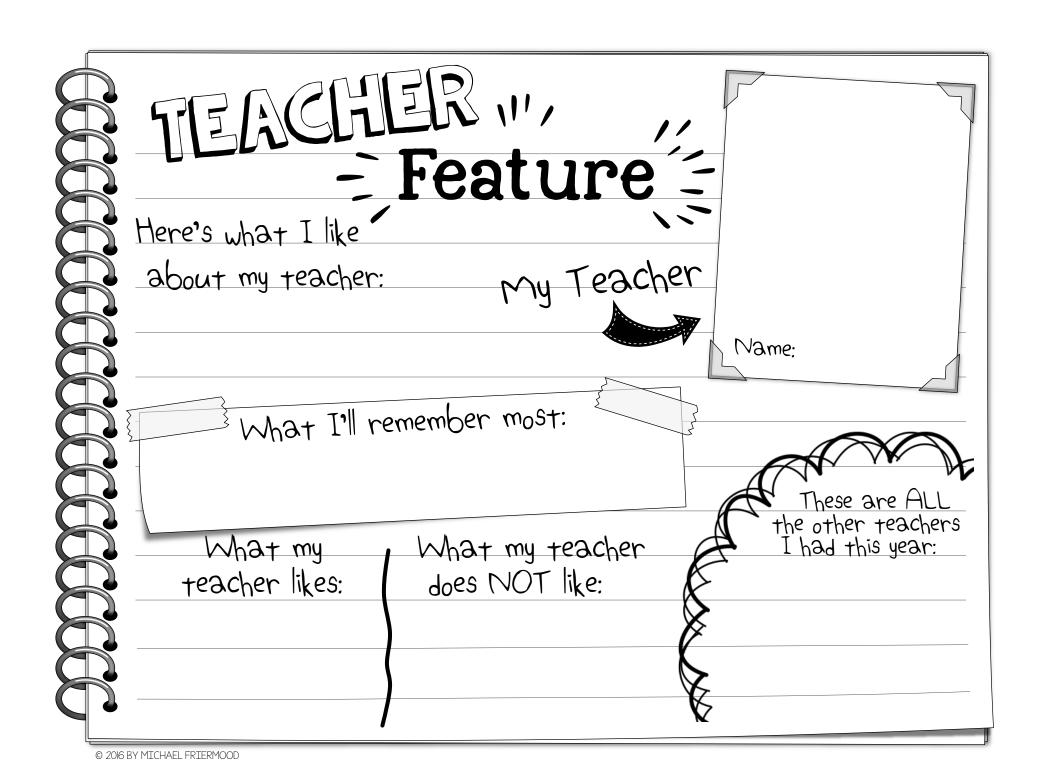


### OUP CIOSSPOOM

I spent a lot of time in the classroom. Here's a map!

# = where my desk is





# what a Cass

As a class, we are great at...

But our biggest strength is...

Three words that describe our class perfectly are...

#### By the Numbers


Number of Students:


Girls: Boys:

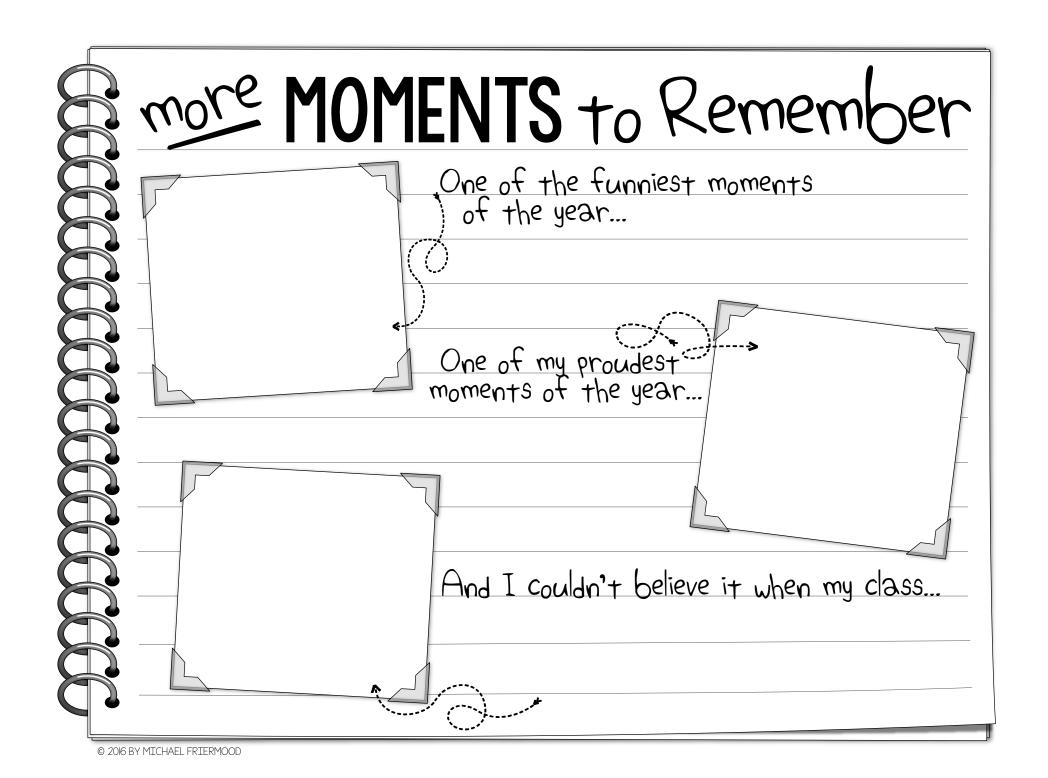
How many have my hair color:

How many have a younger sibling:

How many have an older sibling: \_

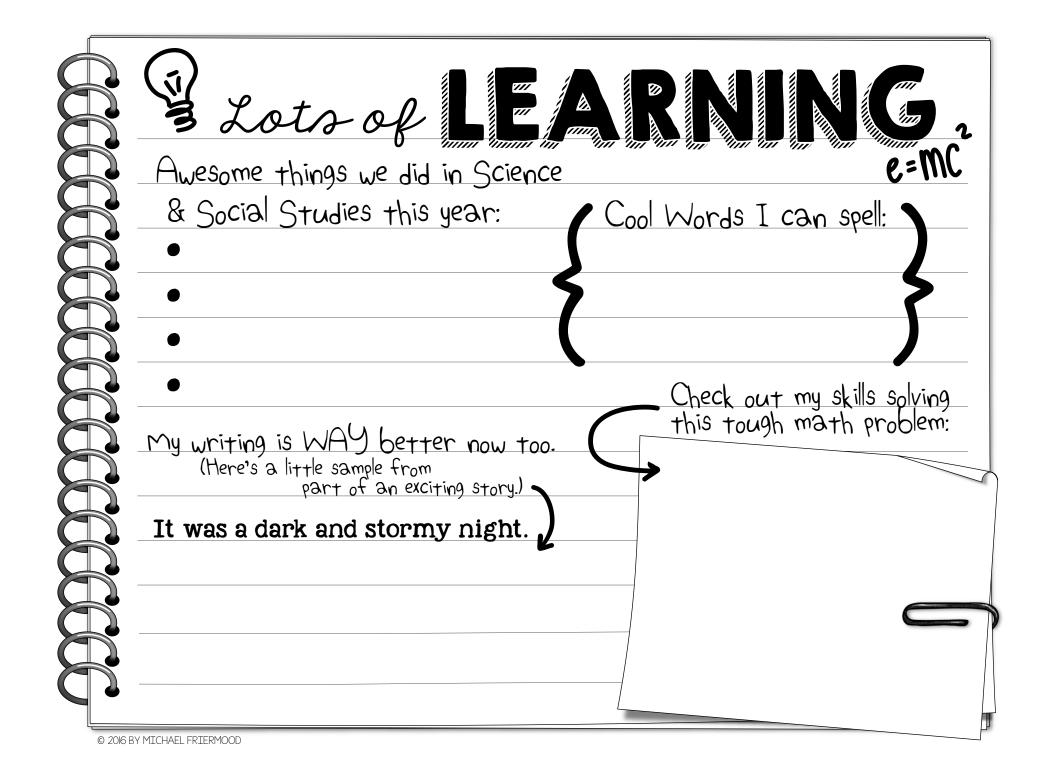





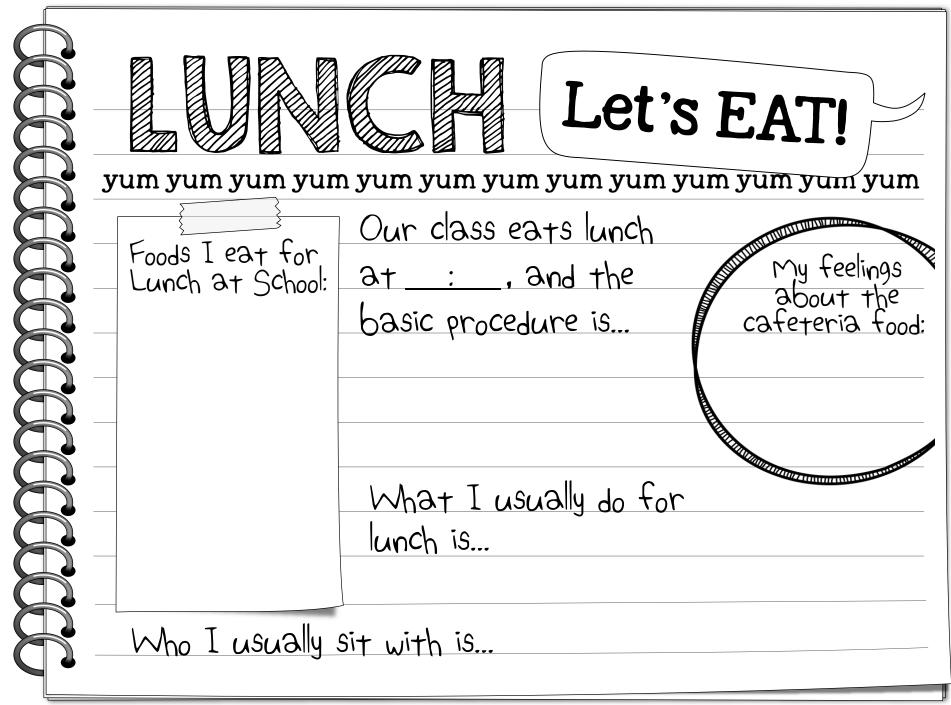


### Let's Lools at But this one is my These are some absolute favorite. of the best books I read this year: Here's Why: 3 My favorite spot in the whole school My favorite types of books to read to read is: this year were: This picture shows the best part of my favorite book.

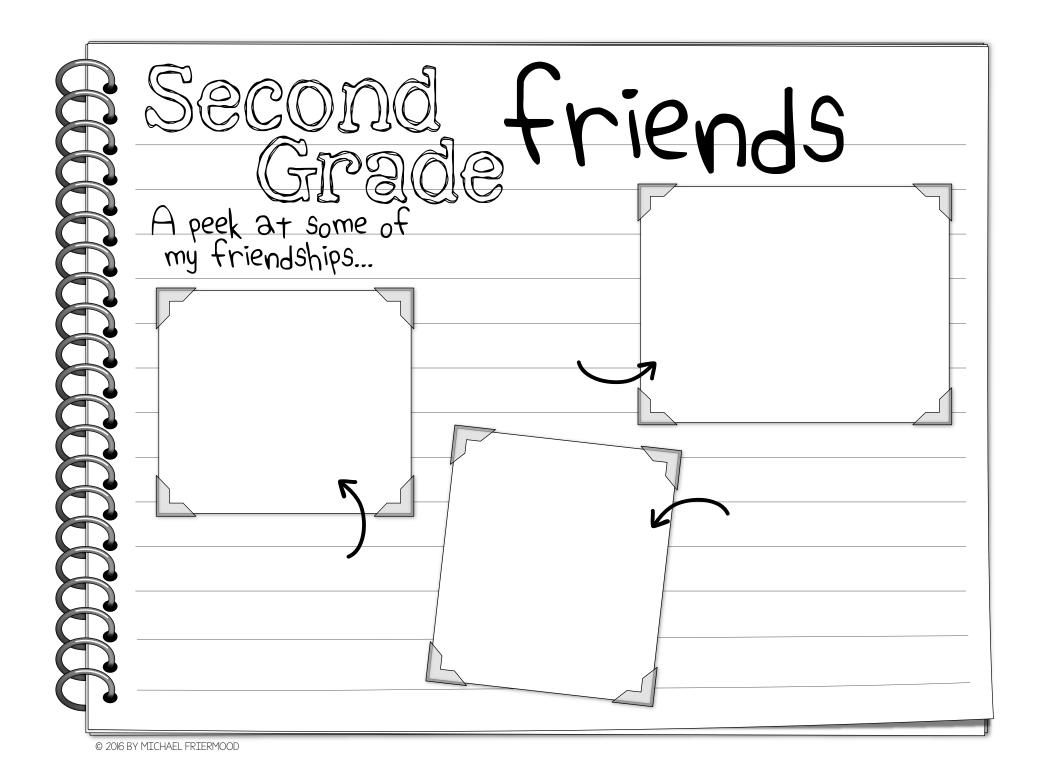
### Talkin' SPECIALS List of our Specials \*in order of how much I is my favorite special because An activity I was pretty good at: An activity that was new to me: • An activity I did NOT enjoy: These are all the cool things we did in specials this year. (Everything I could remember, at least.) © 2016 BY MTCHAFL FRTFRMOOD







### SPECIAL EVENTS only second graders get to do! There are some experiences in second grade that nobody else in the school gets to do. For me, the most important second grade event was... Here's a list of a few... Here's a recap: In this picture,




## What's Been

Here are some of the important events that happened during this school year: in our community, our country, and around the world.

Important Events in our <b>community</b> :	Important Events in our <b>country</b> :	Important Events around the world:



## A Keepsake R If I could choose one thing to put in a jar, to remind me forever of my year in second grade, I would choose...




# Version for Two-Sided Copying

This version of the book is intended for two-sided copying. (The "coil" of the notebook alternates sides, creating the effect of page-fronts and page-backs.) Choose one cover page, then add pages 36-54 of this file, and copy the stack front-to-back to create the two-sided memory book.

You can still rearrange the pages of this version, or take out certain pages, but just make sure you still alternate pagefronts with page—backs. Use the blank pages (p56—p59) if needed.

Memory Book pages are on both fronts and backs.






This record of the second grade school year was created by:

## 2nd Israde MEMORY BOOK






2ND GRADE EDITION This
AH-MAZING
record of the
school year belongs to:






### Second Grade

This
totally awesome
record of the 2nd grade
school year belongs to:








This record of the second grade school year was created by:


## a year to REMEMBER...

# 2 ND CRADE





What a year.

### 2 CRADE




What a little year.

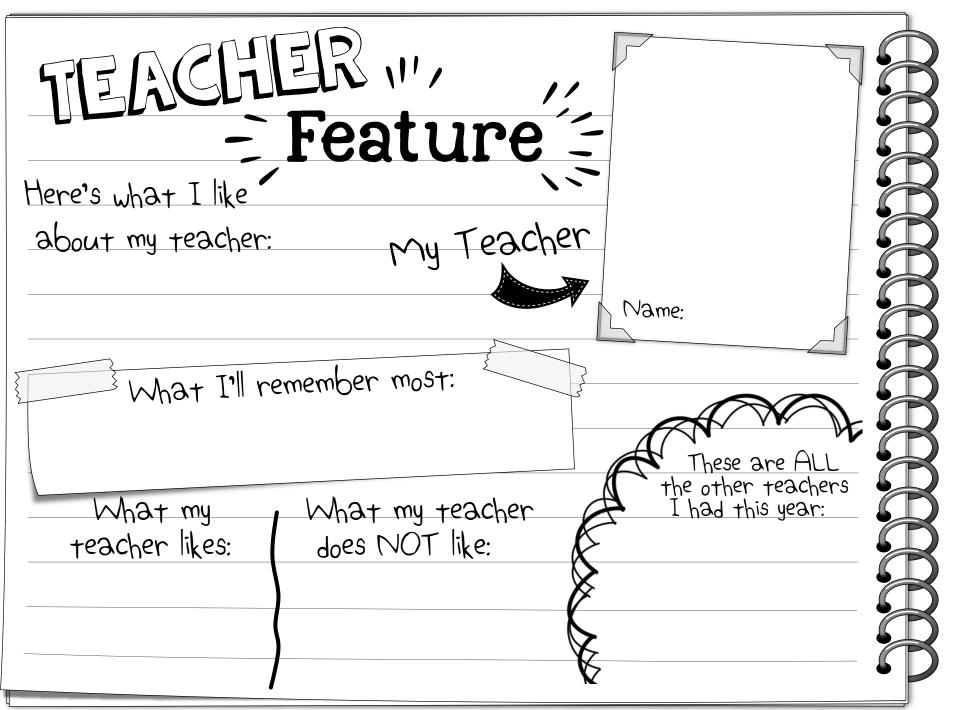




#### OUP CIOSSPOOM

I spent a lot of time in the classroom. Here's a map!





# what a Cass

As a class, we are great at...

But our biggest strength is...

Three words that describe our class perfectly are...

#### By the Numbers


Number of Students:

Girls: Boys:

How many have my hair color:

How many have a younger sibling:

How many have an older sibling: \_







Second grade was filled with memories.

Here are some I won't soon forget...

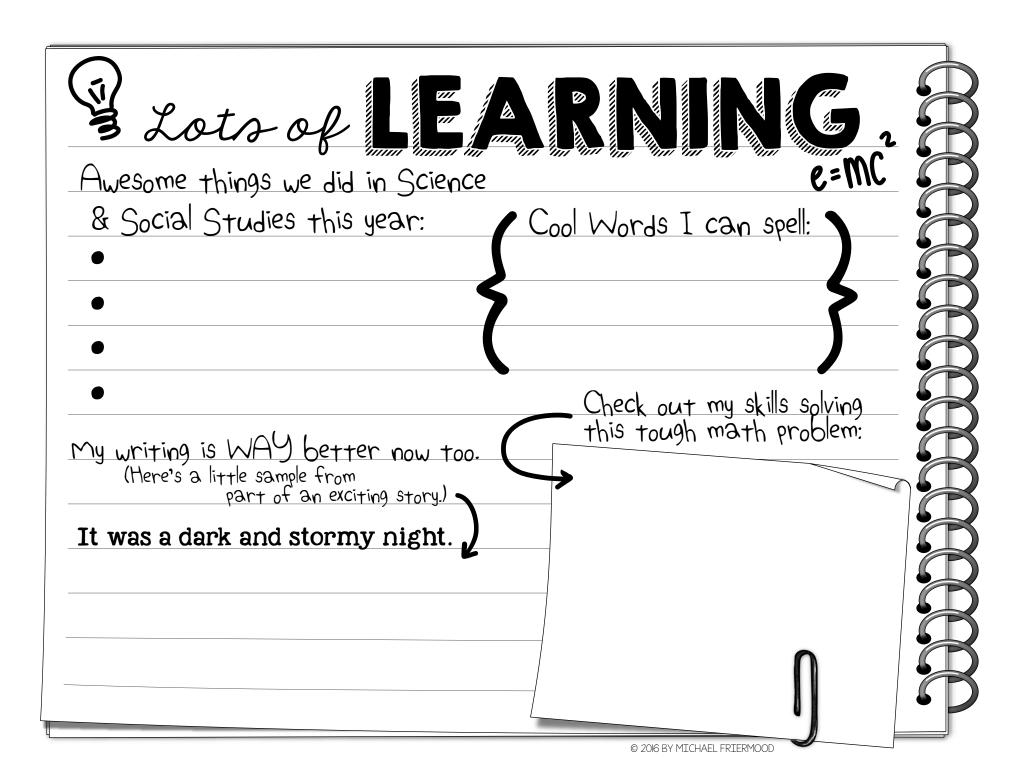
One of my favorite memories of second grade is...


And I will ALWAYS remember when...





#### Talkin' SPECIALS List of our Specials \*in order of how much I is my favorite special because An activity I was pretty good at: An activity that was new to me: • An activity I did NOT enjoy: These are all the cool things we did in specials this year. (Everything I could remember, at least.) © 2016 BY MTCHAFL FRTFRMOOD







#### Let's EAT!

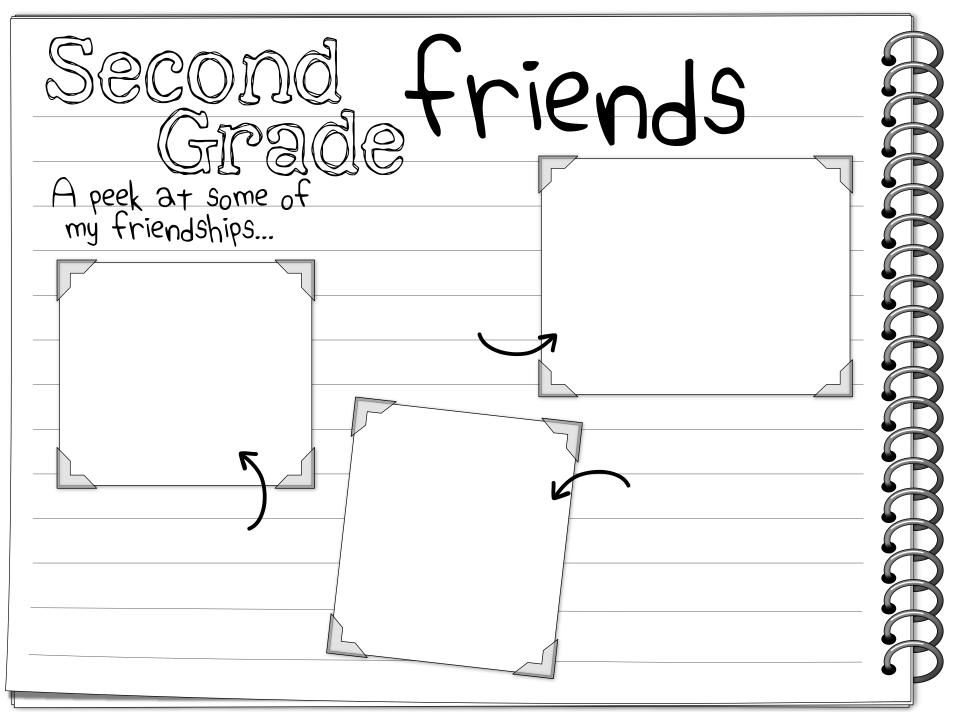
Foods I eat for Lunch at School: Our class eats lunch at : . . and the basic procedure is...

My feelings about the cafeteria food:

What I usually do for lunch is...

Who I usually sit with is...

#### SPECIAL EVENTS only second graders get to do! There are some experiences in second grade that nobody else in the school gets to do. For me, the most important second grade event was... Here's a list of a few... Here's a recap: In this picture,




### What's Been


Here are some of the important events that happened during this school year: in our community, our country, and around the world.


Important Events in our <b>community</b> :	Important Events in our <b>country</b> :	Important Events around the world:



### A Keepsake Room If I could choose one thing to put in a jar, to remind me forever of my year in second grade, I would choose...











#### **Blank Pages**

Use these pages if you want to add open—ended pages for students to create, OR if you want to replace a page in the two—sided version.









# Version B for Two-Sided Copying

In this version of the two-sided memory book, every other page has been rotated 180°. Here's are two reasons you might want to use this version:

- On many copy machines, when you want to make a two—sided copy of horizontally designed, single—sided originals ("landscape," not "portrait"), if all the sheets are facing the same direction when you feed it through the copy machine, the resulting copies will have one side facing right—side—up, and the backside facing upside—down. That's annoying, am I right?! Printing IHIS version of the memory book will have all the backsides already "pre—rotated" for you. So just choose your cover sheet and make a stack of the remaining pages in the way they are printed.
- If you try to print the memory book two—sided directly from your printer, you may not have the capability of "turning" certain pages, and therefore the memory book may come out having one side facing right—side—up, and the backside facing upside—down. So annoying! THIS version of the memory book already has the backsides rotated, so the resulting printed pages will come out with both sides facing the same way. Score!




This record of the second grade school year was created by:

## 2nd Israde MEMORY BOOK






2ND GRADE EDITION This
AH-MAZING
record of the
school year belongs to:






### Second Grade

This
totally awesome
record of the 2nd grade
school year belongs to:








This record of the second grade school year was created by:


### a year to REMEMBER...

# 2 ND CRADE

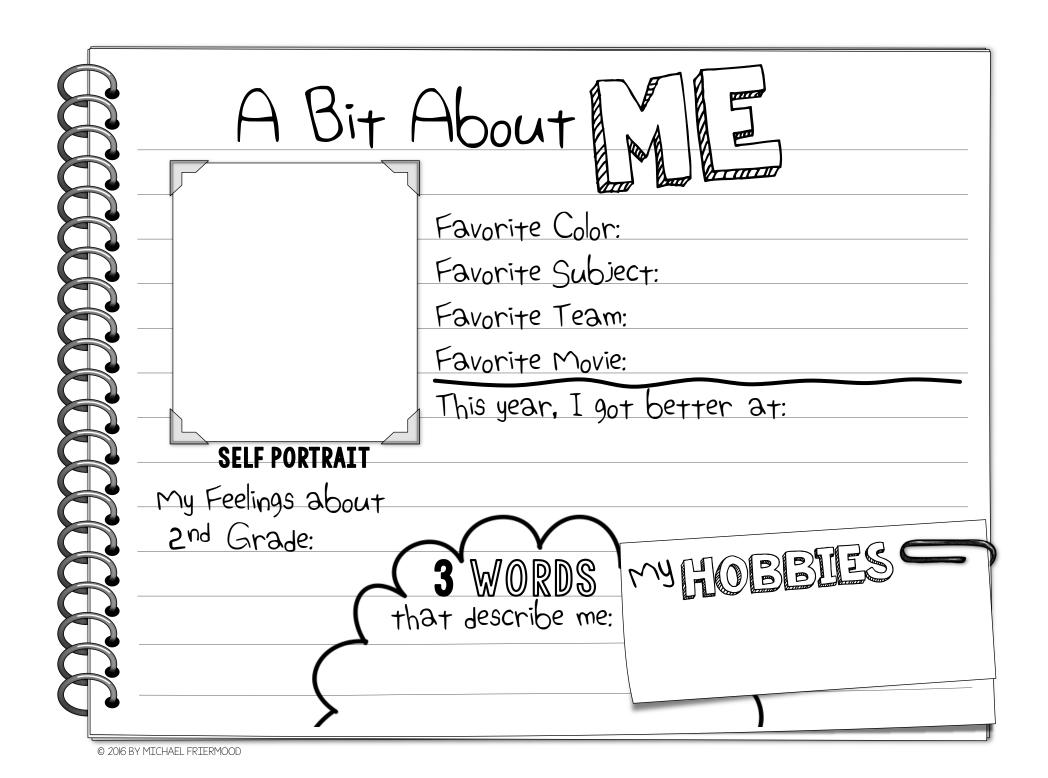


What a year.

### 2 CRADE

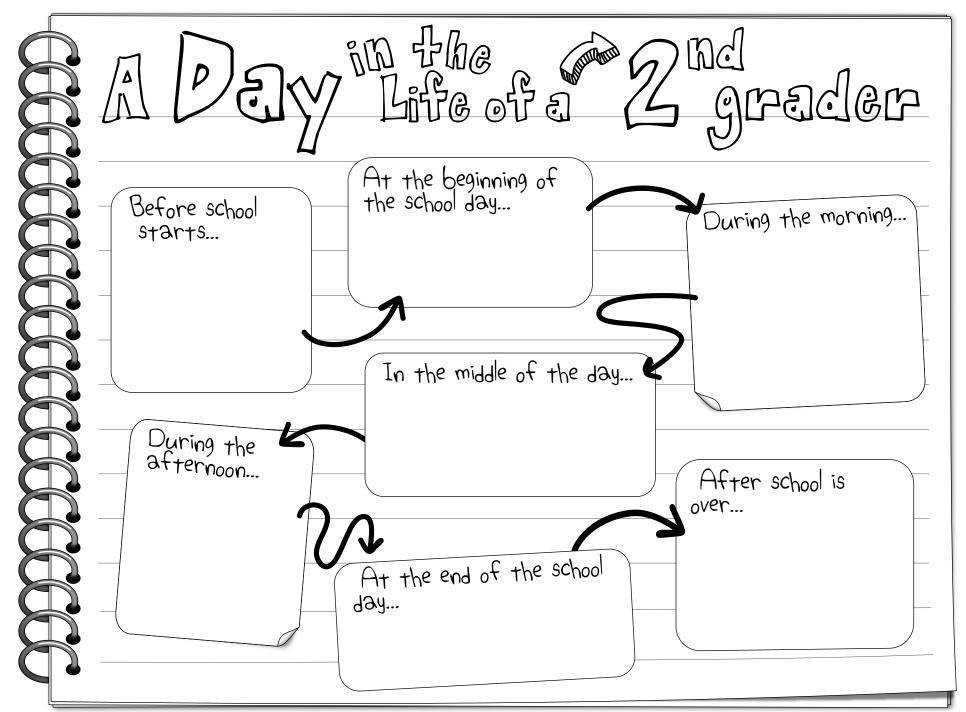


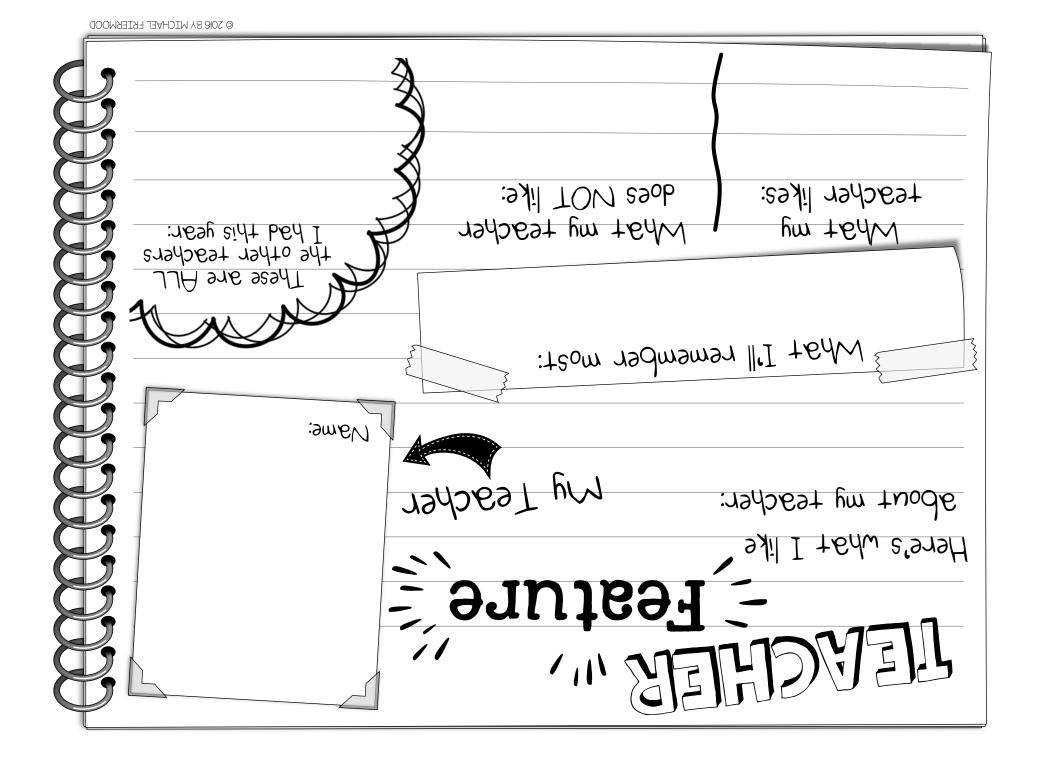
What a little year.



#### © 2016 BY MICHAEL FRIERMOOD

### I spent a lot of time in the classroom. Here's a map!





# what a Cass

As a class, we are great at...

But our biggest strength is...

Three words that describe our class perfectly are...

#### By the Numbers


Number of Students:

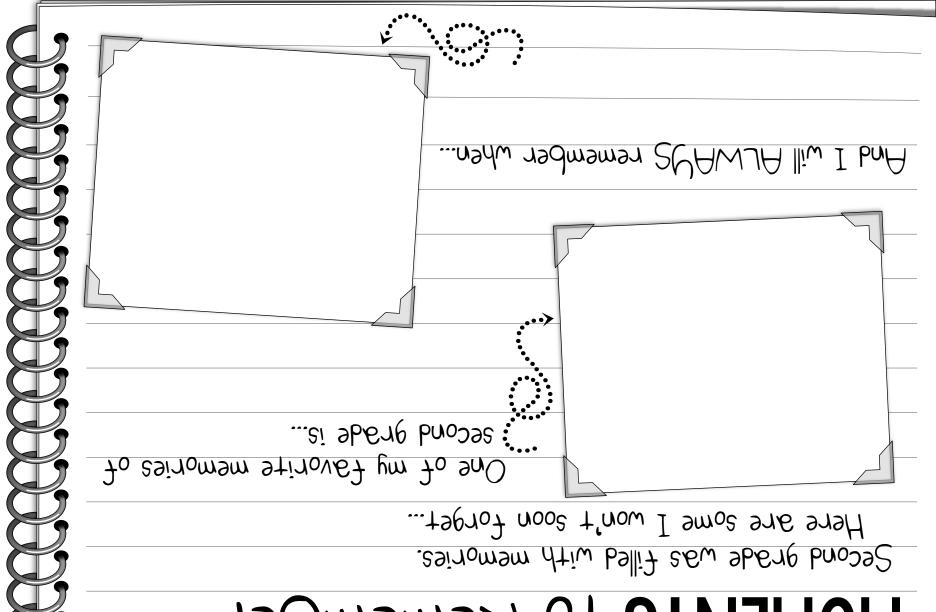
Girls: \_\_\_ Boys: \_\_\_

How many have my hair color:

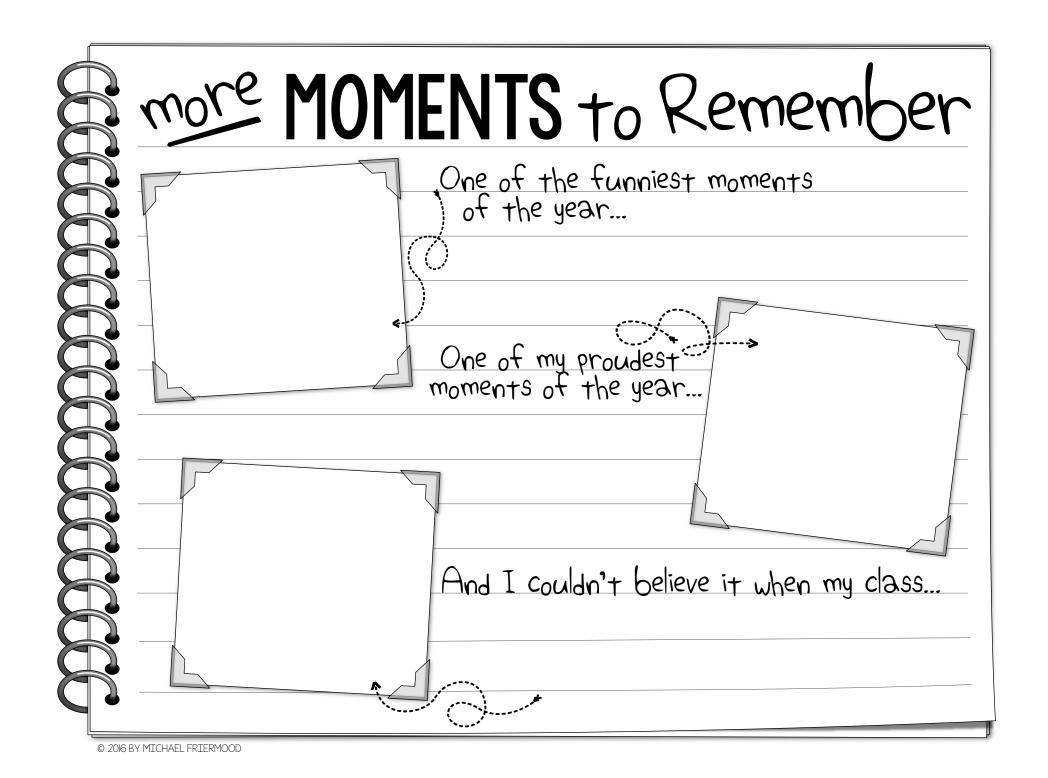
How many have a younger sibling:

How many have an older sibling:





MOMENTS to Remember



This picture shows the best part of my favorite book.

this year were: My favorite types bead to

whole school 997 ni 7092 My favorite

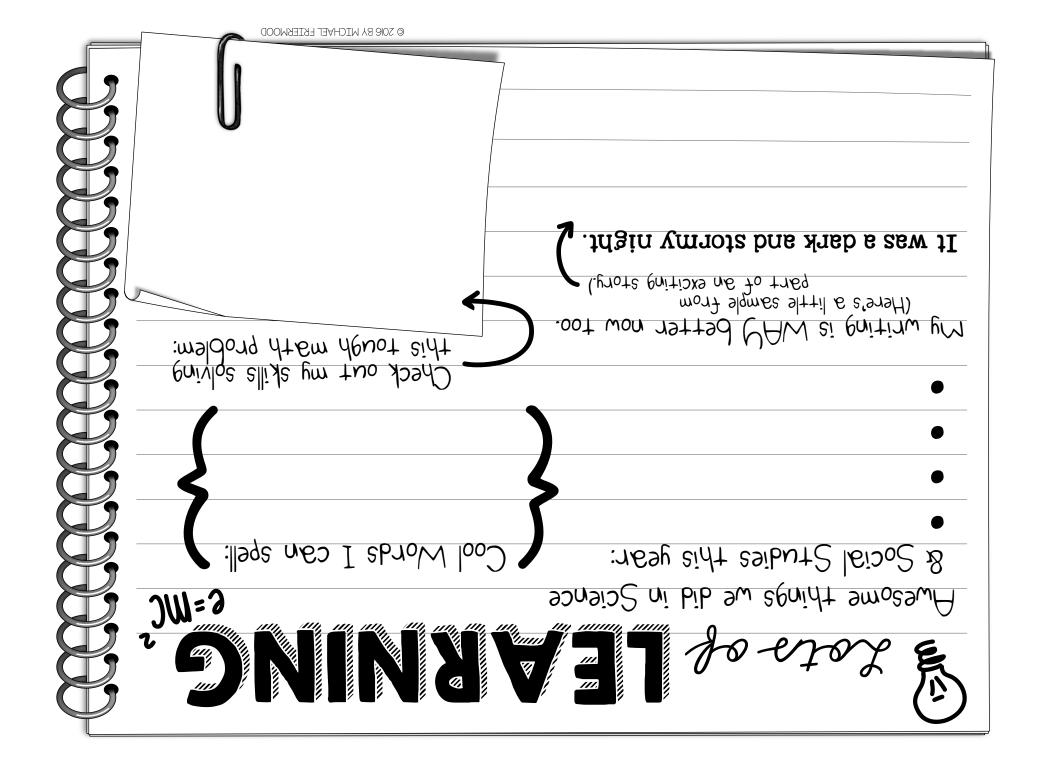
to read is:

Here's Why:

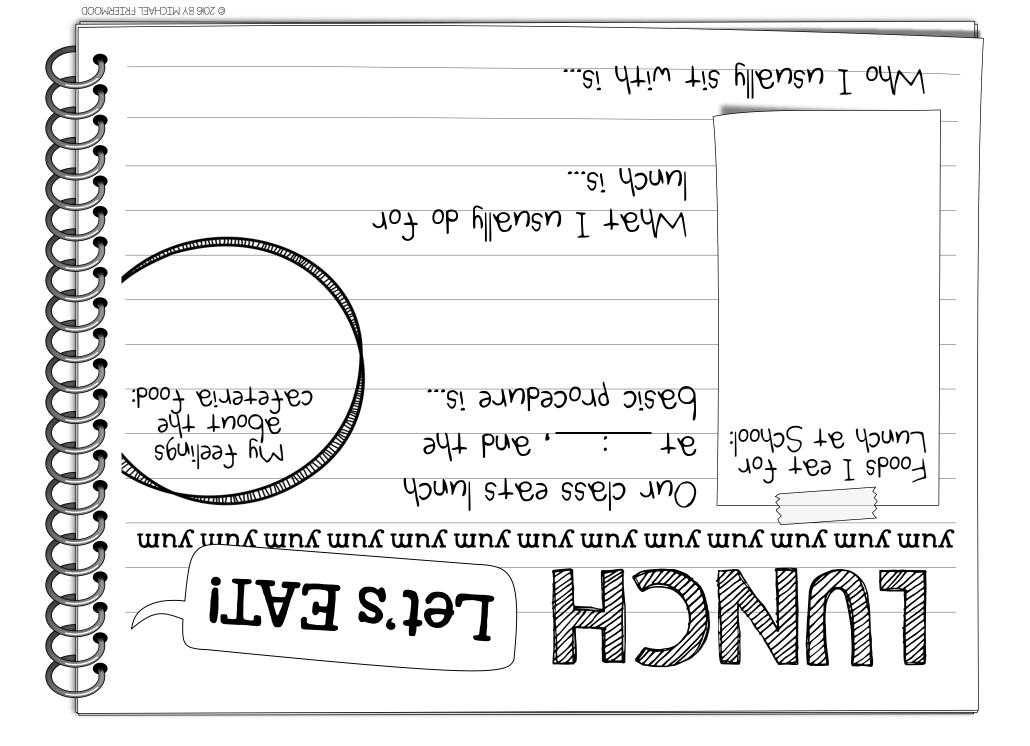
absolute favorite. ym si ano sint tud

I read this year: These are some of the best books

### Talkin' SPECIALS List of our Specials \*in order of how much I is my favorite special because An activity I was pretty good at: An activity that was new to me: • An activity I did NOT enjoy: These are all the cool things we did in specials this year. (Everything I could remember, at least.) © 2016 BY MTCHAFL FRTFRMOOD

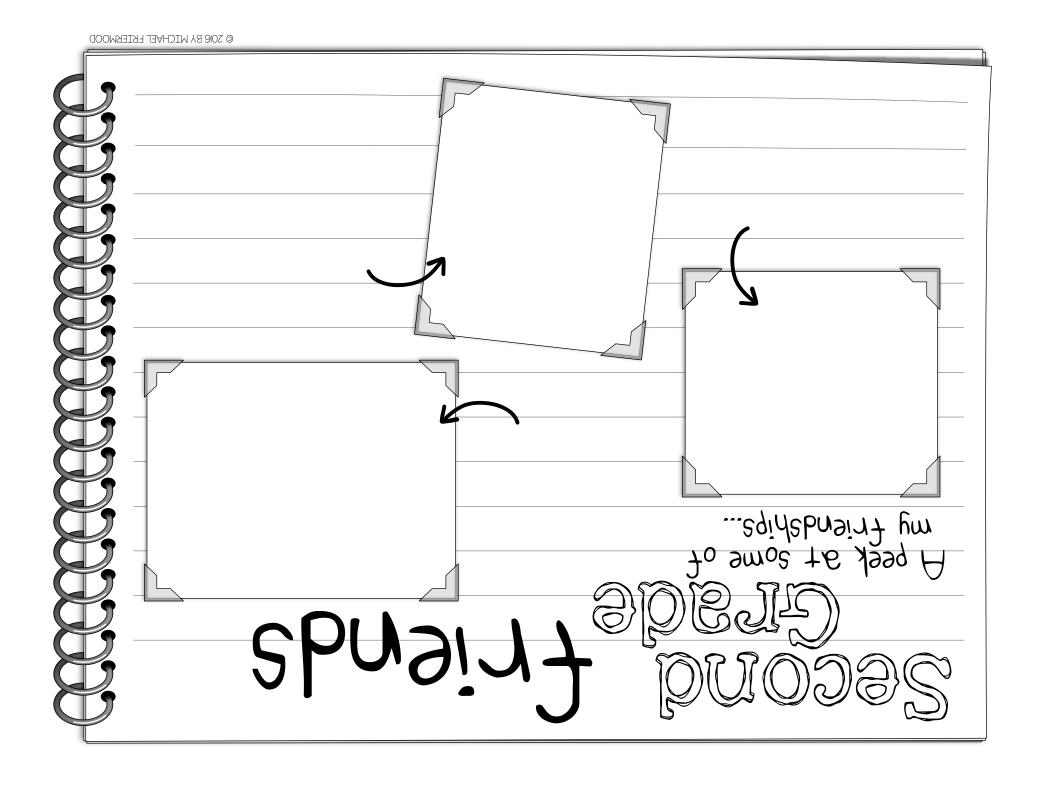






#### SPECIAL EVENTS only second graders get to do! There are some experiences in second grade that nobody else in the school gets to do. For me, the most important second grade event was... Here's a list of a few... Here's a recap: In this picture,

© 2016 BY MTCHAFL FRTFRMOOD




## What's Been


Here are some of the important events that happened during this school year: in our community, our country, and around the world.

Important Events in our <b>community</b> :	Important Events in our <b>country</b> :	Important Events around the world:

### A Keepsake Room If I could choose one thing to put in a jar, to remind me forever of my year in second grade, I would choose...










#### Blank Pages

Use these pages if you want to add open—ended pages for students to create, OR if you want to replace a page in the two—sided version.





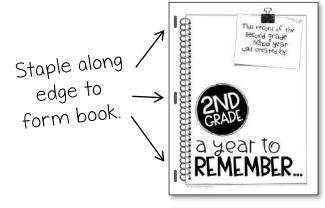






## Version for Single-Sided Copying

This version of the book is intended for single—sided copying. (The "coil" of the notebook is on the left edge for every page.) If you want to rearrange the order of the pages, or eliminate some of the pages, this version might be simpler to use. Or, if you are planning to let students choose the pages they want to include in their book, this version might work the best, since the back of all pages would be blank.

For example, you could print stacks of each memory book page, line up the stacks on a table, and have students select one cover page and ten book pages (or however many you want to require). Then staple each stack, landscape—style, to form the book.









This record of the second grade school year was created by:

### 2nd Grade MEMORY BOOK



This
AH-MAZING
record of the
school year belongs to:

### 2ND GRADE EDITION

### memory Memory



This
totally awesome
record of the 2nd grade
school year belongs to:

### Second Grade



This record of the second grade school year was created by:



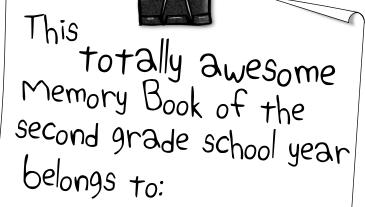
a year to REMEMBER...

### 2ND GRADE

This
totally awesome
Memory Book of the
second grade school year
belongs to:

What a year.





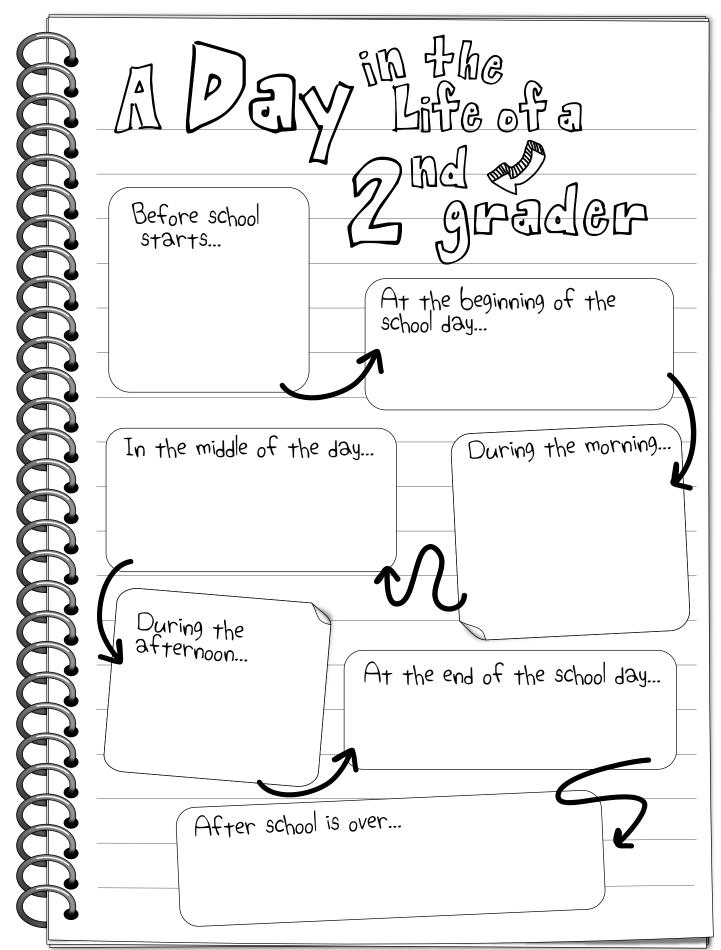
Wow a what a year.

### Bit About Favorite Color: Favorite Subject: Favorite Team: **SELF PORTRAIT** Favorite Movie: My Feelings about 2nd Grade: This year, I got better at: 3 WORDS HOBBIES that describe me:

### OUP CIOSSPOOM

I spent a lot of time in the classroom. Here's a map!

≈ = where my desk is



### TEACHER ", - Feature = Here's what I like about my teacher: Name: My Teacher What my teacher likes: What my teacher does NOT like: What I'll These are ALL the other teachers I had remember most: this year:

# what a CISS.

As	а	class,	we	are
gr	69	t at		

But	our	oiggest
str	ength	īŚ

#### By the Numbers

Number of	
Students:	


$\bigcirc$ 1	$\circ$
Girls:	Boys:
UN 15.	O095.

How many have my hair color:

How many have a younger sibling:

How many have an older sibling:


Three words that describe our class perfectly are...



### MOMENTS to Remember

Second grade was filled with memories.

Here are some I won't soon forget...



And I will ALWAYS remember when...

# more MOMENTS to Remember One of the funniest moments of the year... One of my proudest moments of the year... And I couldn't believe it when my class...

#### Let's Lool 3 or some OKS These are some of the best books I read this year: But this one is my absolute favorite. Here's Why: My favorite types of books to read this year were: My favorite spot in the whole school to read is: This picture shows the best part of my favorite book.

# Talkin' bout




List of our Specials \*in order of how much I enjoy them

is my favorite special because

- An activity I was pretty good at:
- An activity that was new to me:
- An activity I did NOT enjoy:



#### Lots of e=MC Awesome things we did in Science & Social Cool Words I can spell: Studies this year: Check out my skills solving this tough math problem: My writing is WAY better now too. (Here's a little sample from part of an exciting story.) It was a dark and stormy night.



### yum yum yum yum yum yum yum yum yum yum

Foods I eat for Lunch at School:

Our class eats lunch at : , and the

basic procedure is...


My feelings

about the cafeteria food:

What I usually do for lunch is...

Who I usually sit with is...

SPECIAL EVENTS only second graders get to do.
There are some experiences in second grade that nobody else in the school gets to do. Here's a list of a few
In this picture,
For me, the most important second grade event was
Here's a recap:



#### What's Been GOIM? OM?

Here are some of the important events that happened during this school year: country, and around the world.


			the world.	id around
Important	Events	in our	community:	
Important	Events	in our	country:	
Important	Events	arour	nd the world:	


# Second grade had a lot of good days, but the very best was... Here are all the details of that awesome day:

#### A Keepsake

#### TOPEVEL

If I could choose one thing to put in a jar, to remind me forever of my year in second grade, I would choose...



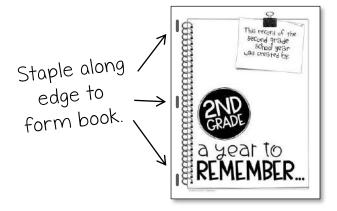


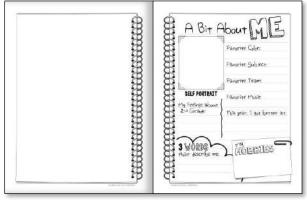



### Version for Two-Sided Copying

This version of the book is intended for two-sided copying. (The "coil" of the notebook alternates sides, creating the effect of page-fronts and page-backs.) Choose one cover page, then add pages 122–140 of this file, and copy the stack front-to-back to create the two-sided memory book.

You can still rearrange the pages of this version, or take out certain pages, but just make sure you still alternate page—fronts with page—backs. Use the blank pages (p142—p145) if needed.









This record of the second grade school year was created by:

#### 2nd Grade MEMORY BOOK



This
AH-MAZING
record of the
school year belongs to:

#### 2ND GRADE EDITION

### memory Memory



This
totally awesome
record of the 2nd grade
school year belongs to:

#### Second Grade



This record of the second grade school year was created by:




a year to REMEMBER...

#### 2ND GRADE


This
totally awesome
Memory Book of the
second grade school year
belongs to:

Wow what a year.






Wow a what a year.

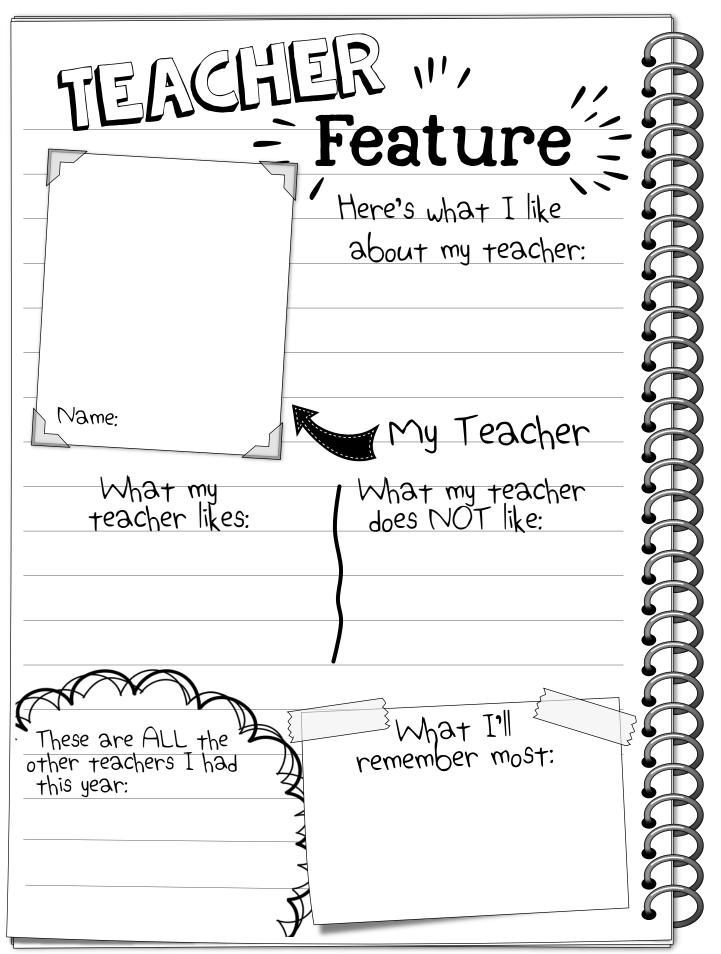


#### Bit About Favorite Color: Favorite Subject: Favorite Team: **SELF PORTRAIT** Favorite Movie: My Feelings about 2nd Grade: This year, I got better at: 3 WORDS HOBBIES that describe me:

#### OUP CIOSSFOOM

I spent a lot of time in the classroom. Here's a map!





# what a CISS.

As	а	class,	we	are
gr	69	t at		

But	our	oiggest
str	ength	īŚ

#### By the Numbers

Number of	
Students:	


$\bigcirc$ 1	$\circ$
Girls:	Boys:
UN 15.	O095.

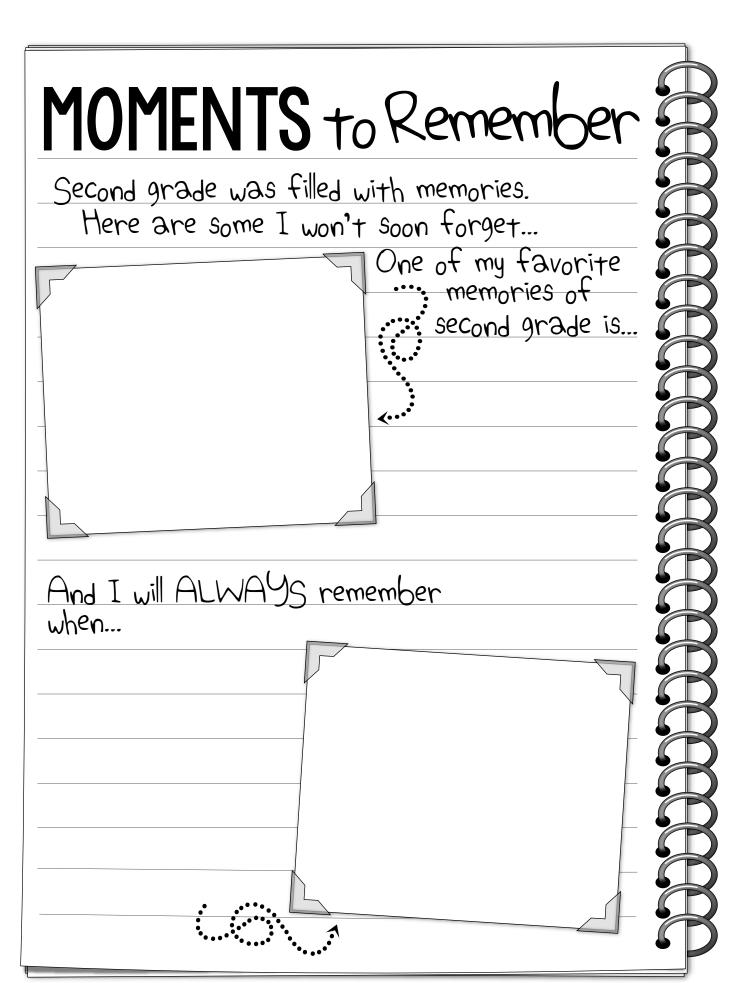
How many have my hair color:

How many have a younger sibling:

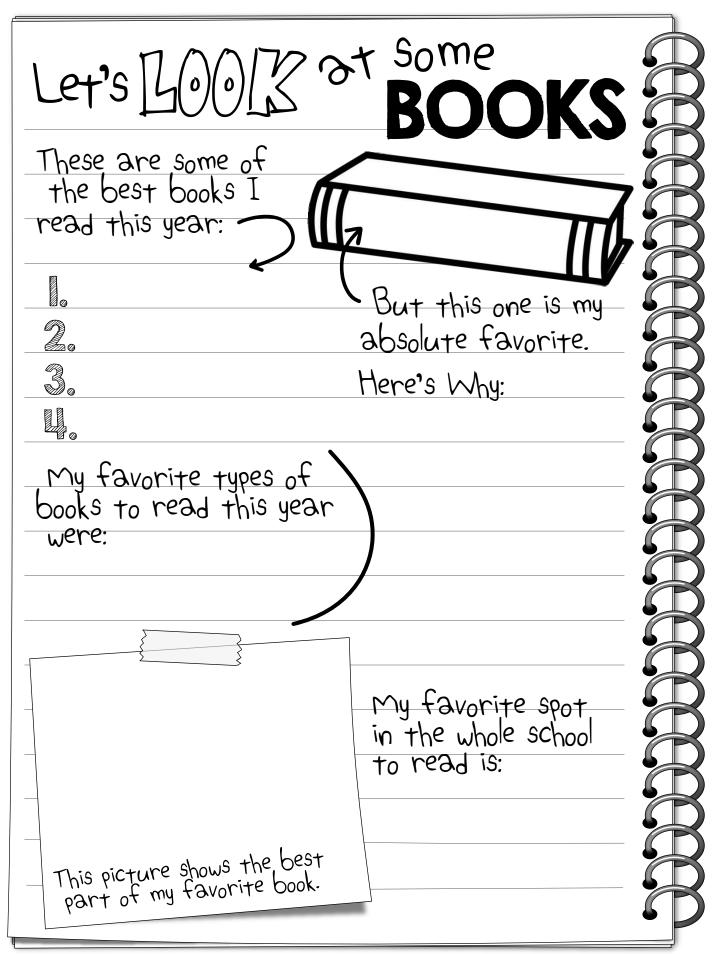
How many have an older sibling:

Three words that describe our class perfectly are...





# more MOMENTS to Remember One of the funniest moments of the year... One of my proudest moments of the year... And I couldn't believe it when my class...



# Talkin' bout



List of our Specials \*in order of how much I enjoy them


is my favorite special because

- An activity I was pretty good at:
- An activity that was new to me:
- An activity I did NOT enjoy:



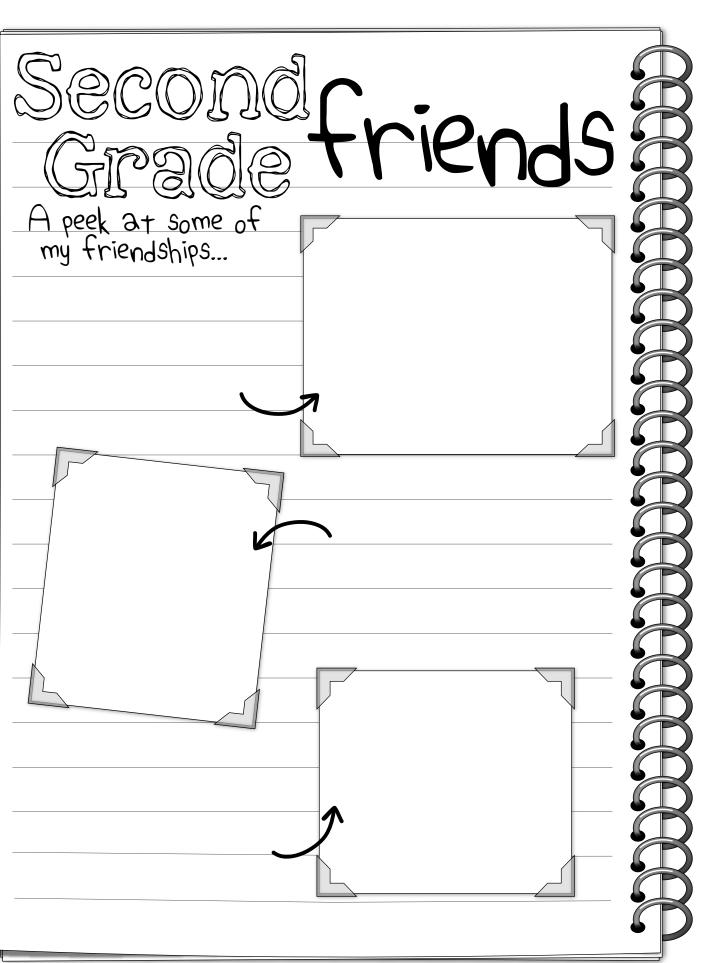
#### Lots of e=mc Awesome things we did in Science & Social Cool Words I can spell: Studies this year: Check out my skills solving this tough math problem: My writing is WAY better now too. (Here's a little sample from part of an exciting story.) It was a dark and stormy night.

© 2016 BY MICHAEL FRIERMOOD



#### Let's EAT! yum yum yum yum yum yum yum yum yum Our class eats lunch Foods I eat for at : , and the Lunch at School: basic procedure is... My feelings about the cafeteria food: What I usually do for lunch is... Who I usually sit with is...


SPECIAL EVENTS only second graders get to do.
There are some experiences in second grade that nobody else in the school gets to do. Here's a list of a few
In this picture,
For me, the most important second grade event was
Here's a recap:



#### What's Been GOIM? OM?

Here are some of the important events that happened during this school year: country, and around the world.

			the world.	id around
Important	Events	in our	community:	
Important	Events	in our	country:	
Important	Events	arour	nd the world:	





#### A Keepsake


#### ToreVer

If I could choose one thing to put in a jar, to remind me forever of my year in second grade, I would choose...











#### **Blank Pages**

Use these pages if you want to add open—ended pages for students to create, OR if you want to replace a page in the two—sided version.





ſ	

